

ThreadworX Hand Overdyed Metallic #4 - 41015 - Ice Blue

da: ThreadworX



Modello: FILTWX-K4-41015

Hand Overdyed Metallic very fine braid (#4): Whether you want to create sparkling water, a shiny sun or add a little glitz and glamour, you'll love the effects of this metallic 1-ply braid artisan dyed from ThreadworX from Kreinik #4 very fine braid. The flat fiber adds a rich sheen and a lovely accent to your needlecraft projects. 10mt.


Although ThreadworX products are carefully dyed to be colorfast, environmental issues have eliminated certain chemicals that ensure this process. Therefore it is important to launder any project with dark colors very carefully. We seldom have a problem with our colors running but we cannot guarantee complete colorfastness. Specialty threads must be treated gently! The threads must first be unskeined, put into a bathroom basin 1/2 filled with cold water with 2 tbls. table salt and 2 tbls. vinegar. Soak for 2-3 minutes, remove, blot with towel and let dry. This is recommended for any piece that will require washing. Please Note: HOT WATER and using a STEAM IRON and/or a damp cloth when pressing completed project will reactivate dyes and cause bleeding. If your work has been completed and the dyes have bled in washing then you must soak the piece in ICE WATER until the color starts to bleed out. Remove from the water and run an ice cube over the problem area and then place back in fresh ice water to soak again. Repeat this process until the problem area is clear of dye. This may take continued effort, possibly over a few days, but it does work!

Expected restocking from Friday 30 September, 2022.



ThreadworX Hand Overdyed Metallic #4 - 41018 - Baby Blue Eyes

da: ThreadworX



Modello: FILTWX-K4-41018

Hand Overdyed Metallic very fine braid (#4): Whether you want to create sparkling water, a shiny sun or add a little glitz and glamour, you'll love the effects of this metallic 1-ply braid artisan dyed from ThreadworX from Kreinik #4 very fine braid. The flat fiber adds a rich sheen and a lovely accent to your needlecraft projects. 10mt.

Although ThreadworX products are carefully dyed to be colorfast, environmental issues have eliminated certain chemicals that ensure this process. Therefore it is important to launder any project with dark colors very carefully. We seldom have a problem with our colors running but we cannot guarantee complete colorfastness. Specialty threads must be treated gently! The threads must first be unskeined, put into a bathroom basin 1/2 filled with cold water with 2 tbls. table salt and 2 tbls. vinegar. Soak for 2-3 minutes, remove, blot with towel and let dry. This is recommended for any piece that will require washing. Please Note: HOT WATER and using a STEAM IRON and/or a damp cloth when pressing completed project will reactivate dyes and cause bleeding. If your work has been completed and the dyes have bled in washing then you must soak the piece in ICE WATER until the color starts to bleed out. Remove from the water and run an ice cube over the problem area and then place back in fresh ice water to soak again. Repeat this process until the problem area is clear of dye. This may take continued effort, possibly over a few days, but it does work!

Expected restocking from Friday 30 September, 2022.



ThreadworX Hand Overdyed Metallic #4 - 410360 - Dead Moss

da: ThreadworX



Modello: FILTWX-K4-410360

Hand Overdyed Metallic very fine braid (#4): Whether you want to create sparkling water, a shiny sun or add a little glitz and glamour, you'll love the effects of this metallic 1-ply braid artisan dyed from ThreadworX from Kreinik #4 very fine braid. The flat fiber adds a rich sheen and a lovely accent to your needlecraft projects. 10mt.

Although ThreadworX products are carefully dyed to be colorfast, environmental issues have eliminated certain chemicals that ensure this process. Therefore it is important to launder any project with dark colors very carefully. We seldom have a problem with our colors running but we cannot guarantee complete colorfastness. Specialty threads must be treated gently! The threads must first be unskeined, put into a bathroom basin 1/2 filled with cold water with 2 tbls. table salt and 2 tbls. vinegar. Soak for 2-3 minutes, remove, blot with towel and let dry. This is recommended for any piece that will require washing. Please Note: HOT WATER and using a STEAM IRON and/or a damp cloth when pressing completed project will reactivate dyes and cause bleeding. If your work has been completed and the dyes have bled in washing then you must soak the piece in ICE WATER until the color starts to bleed out. Remove from the water and run an ice cube over the problem area and then place back in fresh ice water to soak again. Repeat this process until the problem area is clear of dye. This may take continued effort, possibly over a few days, but it does work!

Expected restocking from Friday 30 September, 2022.



ThreadworX Hand Overdyed Metallic #4 - 41037 - Tiger Butter

da: ThreadworX



Modello: FILTWX-K4-41037

Hand Overdyed Metallic very fine braid (#4): Whether you want to create sparkling water, a shiny sun or add a little glitz and glamour, you'll love the effects of this metallic 1-ply braid artisan dyed from ThreadworX from Kreinik #4 very fine braid. The flat fiber adds a rich sheen and a lovely accent to your needlecraft projects. 10mt.

Although ThreadworX products are carefully dyed to be colorfast, environmental issues have eliminated certain chemicals that ensure this process. Therefore it is important to launder any project with dark colors very carefully. We seldom have a problem with our colors running but we cannot guarantee complete colorfastness. Specialty threads must be treated gently! The threads must first be unskeined, put into a bathroom basin 1/2 filled with cold water with 2 tbls. table salt and 2 tbls. vinegar. Soak for 2-3 minutes, remove, blot with towel and let dry. This is recommended for any piece that will require washing. Please Note: HOT WATER and using a STEAM IRON and/or a damp cloth when pressing completed project will reactivate dyes and cause bleeding. If your work has been completed and the dyes have bled in washing then you must soak the piece in ICE WATER until the color starts to bleed out. Remove from the water and run an ice cube over the problem area and then place back in fresh ice water to soak again. Repeat this process until the problem area is clear of dye. This may take continued effort, possibly over a few days, but it does work!

Expected restocking from Friday 30 September, 2022.



ThreadworX Hand Overdyed Metallic #4 - 41043 - Fantasy Island

da: ThreadworX



Modello: FILTWX-K4-41043

Hand Overdyed Metallic very fine braid (#4): Whether you want to create sparkling water, a shiny sun or add a little glitz and glamour, you'll love the effects of this metallic 1-ply braid artisan dyed from ThreadworX from Kreinik #4 very fine braid. The flat fiber adds a rich sheen and a lovely accent to your needlecraft projects. 10mt.

Although ThreadworX products are carefully dyed to be colorfast, environmental issues have eliminated certain chemicals that ensure this process. Therefore it is important to launder any project with dark colors very carefully. We seldom have a problem with our colors running but we cannot guarantee complete colorfastness. Specialty threads must be treated gently! The threads must first be unskeined, put into a bathroom basin 1/2 filled with cold water with 2 tbls. table salt and 2 tbls. vinegar. Soak for 2-3 minutes, remove, blot with towel and let dry. This is recommended for any piece that will require washing. Please Note: HOT WATER and using a STEAM IRON and/or a damp cloth when pressing completed project will reactivate dyes and cause bleeding. If your work has been completed and the dyes have bled in washing then you must soak the piece in ICE WATER until the color starts to bleed out. Remove from the water and run an ice cube over the problem area and then place back in fresh ice water to soak again. Repeat this process until the problem area is clear of dye. This may take continued effort, possibly over a few days, but it does work!

Expected restocking from Friday 30 September, 2022.



ThreadworX Hand Overdyed Metallic #4 - 41044 - Chili Peppers

da: ThreadworX



Modello: FILTWX-K4-41044

Hand Overdyed Metallic very fine braid (#4): Whether you want to create sparkling water, a shiny sun or add a little glitz and glamour, you'll love the effects of this metallic 1-ply braid artisan dyed from ThreadworX from Kreinik #4 very fine braid. The flat fiber adds a rich sheen and a lovely accent to your needlecraft projects. 10mt.

Although ThreadworX products are carefully dyed to be colorfast, environmental issues have eliminated certain chemicals that ensure this process. Therefore it is important to launder any project with dark colors very carefully. We seldom have a problem with our colors running but we cannot guarantee complete colorfastness. Specialty threads must be treated gently! The threads must first be unskeined, put into a bathroom basin 1/2 filled with cold water with 2 tbls. table salt and 2 tbls. vinegar. Soak for 2-3 minutes, remove, blot with towel and let dry. This is recommended for any piece that will require washing. Please Note: HOT WATER and using a STEAM IRON and/or a damp cloth when pressing completed project will reactivate dyes and cause bleeding. If your work has been completed and the dyes have bled in washing then you must soak the piece in ICE WATER until the color starts to bleed out. Remove from the water and run an ice cube over the problem area and then place back in fresh ice water to soak again. Repeat this process until the problem area is clear of dye. This may take continued effort, possibly over a few days, but it does work!

Expected restocking from Friday 30 September, 2022.



ThreadworX Hand Overdyed Metallic #4 - 41049 - Parrot Bay

da: ThreadworX



Modello: FILTWX-K4-41049

Hand Overdyed Metallic very fine braid (#4): Whether you want to create sparkling water, a shiny sun or add a little glitz and glamour, you'll love the effects of this metallic 1-ply braid artisan dyed from ThreadworX from Kreinik #4 very fine braid. The flat fiber adds a rich sheen and a lovely accent to your needlecraft projects. 10mt.

Although ThreadworX products are carefully dyed to be colorfast, environmental issues have eliminated certain chemicals that ensure this process. Therefore it is important to launder any project with dark colors very carefully. We seldom have a problem with our colors running but we cannot guarantee complete colorfastness. Specialty threads must be treated gently! The threads must first be unskeined, put into a bathroom basin 1/2 filled with cold water with 2 tbls. table salt and 2 tbls. vinegar. Soak for 2-3 minutes, remove, blot with towel and let dry. This is recommended for any piece that will require washing. Please Note: HOT WATER and using a STEAM IRON and/or a damp cloth when pressing completed project will reactivate dyes and cause bleeding. If your work has been completed and the dyes have bled in washing then you must soak the piece in ICE WATER until the color starts to bleed out. Remove from the water and run an ice cube over the problem area and then place back in fresh ice water to soak again. Repeat this process until the problem area is clear of dye. This may take continued effort, possibly over a few days, but it does work!

Expected restocking from Friday 30 September, 2022.



ThreadworX Hand Overdyed Metallic #4 - 410490 - Sky Green

da: ThreadworX



Modello: FILTWX-K4-410490

Hand Overdyed Metallic very fine braid (#4): Whether you want to create sparkling water, a shiny sun or add a little glitz and glamour, you'll love the effects of this metallic 1-ply braid artisan dyed from ThreadworX from Kreinik #4 very fine braid. The flat fiber adds a rich sheen and a lovely accent to your needlecraft projects. 10mt.


Although ThreadworX products are carefully dyed to be colorfast, environmental issues have eliminated certain chemicals that ensure this process. Therefore it is important to launder any project with dark colors very carefully. We seldom have a problem with our colors running but we cannot guarantee complete colorfastness. Specialty threads must be treated gently! The threads must first be unskeined, put into a bathroom basin 1/2 filled with cold water with 2 tbls. table salt and 2 tbls. vinegar. Soak for 2-3 minutes, remove, blot with towel and let dry. This is recommended for any piece that will require washing. Please Note: HOT WATER and using a STEAM IRON and/or a damp cloth when pressing completed project will reactivate dyes and cause bleeding. If your work has been completed and the dyes have bled in washing then you must soak the piece in ICE WATER until the color starts to bleed out. Remove from the water and run an ice cube over the problem area and then place back in fresh ice water to soak again. Repeat this process until the problem area is clear of dye. This may take continued effort, possibly over a few days, but it does work!

Expected restocking from Friday 30 September, 2022.



ThreadworX Hand Overdyed Metallic #4 - 41053 - Dreamscape

da: ThreadworX



Modello: FILTWX-K4-41053

Hand Overdyed Metallic very fine braid (#4): Whether you want to create sparkling water, a shiny sun or add a little glitz and glamour, you'll love the effects of this metallic 1-ply braid artisan dyed from ThreadworX from Kreinik #4 very fine braid. The flat fiber adds a rich sheen and a lovely accent to your needlecraft projects. 10mt.

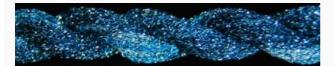
Although ThreadworX products are carefully dyed to be colorfast, environmental issues have eliminated certain chemicals that ensure this process. Therefore it is important to launder any project with dark colors very carefully. We seldom have a problem with our colors running but we cannot guarantee complete colorfastness. Specialty threads must be treated gently! The threads must first be unskeined, put into a bathroom basin 1/2 filled with cold water with 2 tbls. table salt and 2 tbls. vinegar. Soak for 2-3 minutes, remove, blot with towel and let dry. This is recommended for any piece that will require washing. Please Note: HOT WATER and using a STEAM IRON and/or a damp cloth when pressing completed project will reactivate dyes and cause bleeding. If your work has been completed and the dyes have bled in washing then you must soak the piece in ICE WATER until the color starts to bleed out. Remove from the water and run an ice cube over the problem area and then place back in fresh ice water to soak again. Repeat this process until the problem area is clear of dye. This may take continued effort, possibly over a few days, but it does work!

Expected restocking from Friday 30 September, 2022.



ThreadworX Hand Overdyed Metallic #4 - 410540 - Bora Bora

da: ThreadworX



Modello: FILTWX-K4-410540

Hand Overdyed Metallic very fine braid (#4): Whether you want to create sparkling water, a shiny sun or add a little glitz and glamour, you'll love the effects of this metallic 1-ply braid artisan dyed from ThreadworX from Kreinik #4 very fine braid. The flat fiber adds a rich sheen and a lovely accent to your needlecraft projects. 10mt.

Although ThreadworX products are carefully dyed to be colorfast, environmental issues have eliminated certain chemicals that ensure this process. Therefore it is important to launder any project with dark colors very carefully. We seldom have a problem with our colors running but we cannot guarantee complete colorfastness. Specialty threads must be treated gently! The threads must first be unskeined, put into a bathroom basin 1/2 filled with cold water with 2 tbls. table salt and 2 tbls. vinegar. Soak for 2-3 minutes, remove, blot with towel and let dry. This is recommended for any piece that will require washing. Please Note: HOT WATER and using a STEAM IRON and/or a damp cloth when pressing completed project will reactivate dyes and cause bleeding. If your work has been completed and the dyes have bled in washing then you must soak the piece in ICE WATER until the color starts to bleed out. Remove from the water and run an ice cube over the problem area and then place back in fresh ice water to soak again. Repeat this process until the problem area is clear of dye. This may take continued effort, possibly over a few days, but it does work!

Expected restocking from Friday 30 September, 2022.



ThreadworX Hand Overdyed Metallic #4 - 41055 - Summer Skies

da: ThreadworX



Modello: FILTWX-K4-41055

Hand Overdyed Metallic very fine braid (#4): Whether you want to create sparkling water, a shiny sun or add a little glitz and glamour, you'll love the effects of this metallic 1-ply braid artisan dyed from ThreadworX from Kreinik #4 very fine braid. The flat fiber adds a rich sheen and a lovely accent to your needlecraft projects. 10mt.

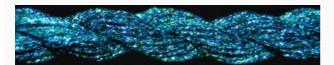
Although ThreadworX products are carefully dyed to be colorfast, environmental issues have eliminated certain chemicals that ensure this process. Therefore it is important to launder any project with dark colors very carefully. We seldom have a problem with our colors running but we cannot guarantee complete colorfastness. Specialty threads must be treated gently! The threads must first be unskeined, put into a bathroom basin 1/2 filled with cold water with 2 tbls. table salt and 2 tbls. vinegar. Soak for 2-3 minutes, remove, blot with towel and let dry. This is recommended for any piece that will require washing. Please Note: HOT WATER and using a STEAM IRON and/or a damp cloth when pressing completed project will reactivate dyes and cause bleeding. If your work has been completed and the dyes have bled in washing then you must soak the piece in ICE WATER until the color starts to bleed out. Remove from the water and run an ice cube over the problem area and then place back in fresh ice water to soak again. Repeat this process until the problem area is clear of dye. This may take continued effort, possibly over a few days, but it does work!

Expected restocking from Friday 30 September, 2022.



ThreadworX Hand Overdyed Metallic #4 - 410560 - Tahiti

da: ThreadworX



Modello: FILTWX-K4-410560

Hand Overdyed Metallic very fine braid (#4): Whether you want to create sparkling water, a shiny sun or add a little glitz and glamour, you'll love the effects of this metallic 1-ply braid artisan dyed from ThreadworX from Kreinik #4 very fine braid. The flat fiber adds a rich sheen and a lovely accent to your needlecraft projects. 10mt.

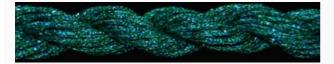
Although ThreadworX products are carefully dyed to be colorfast, environmental issues have eliminated certain chemicals that ensure this process. Therefore it is important to launder any project with dark colors very carefully. We seldom have a problem with our colors running but we cannot guarantee complete colorfastness. Specialty threads must be treated gently! The threads must first be unskeined, put into a bathroom basin 1/2 filled with cold water with 2 tbls. table salt and 2 tbls. vinegar. Soak for 2-3 minutes, remove, blot with towel and let dry. This is recommended for any piece that will require washing. Please Note: HOT WATER and using a STEAM IRON and/or a damp cloth when pressing completed project will reactivate dyes and cause bleeding. If your work has been completed and the dyes have bled in washing then you must soak the piece in ICE WATER until the color starts to bleed out. Remove from the water and run an ice cube over the problem area and then place back in fresh ice water to soak again. Repeat this process until the problem area is clear of dye. This may take continued effort, possibly over a few days, but it does work!

Expected restocking from Friday 30 September, 2022.



ThreadworX Hand Overdyed Metallic #4 - 41057 - Monterey Bay

da: ThreadworX



Modello: FILTWX-K4-41057

Hand Overdyed Metallic very fine braid (#4): Whether you want to create sparkling water, a shiny sun or add a little glitz and glamour, you'll love the effects of this metallic 1-ply braid artisan dyed from ThreadworX from Kreinik #4 very fine braid. The flat fiber adds a rich sheen and a lovely accent to your needlecraft projects. 10mt.

Although ThreadworX products are carefully dyed to be colorfast, environmental issues have eliminated certain chemicals that ensure this process. Therefore it is important to launder any project with dark colors very carefully. We seldom have a problem with our colors running but we cannot guarantee complete colorfastness. Specialty threads must be treated gently! The threads must first be unskeined, put into a bathroom basin 1/2 filled with cold water with 2 tbls. table salt and 2 tbls. vinegar. Soak for 2-3 minutes, remove, blot with towel and let dry. This is recommended for any piece that will require washing. Please Note: HOT WATER and using a STEAM IRON and/or a damp cloth when pressing completed project will reactivate dyes and cause bleeding. If your work has been completed and the dyes have bled in washing then you must soak the piece in ICE WATER until the color starts to bleed out. Remove from the water and run an ice cube over the problem area and then place back in fresh ice water to soak again. Repeat this process until the problem area is clear of dye. This may take continued effort, possibly over a few days, but it does work!

Expected restocking from Friday 30 September, 2022.



ThreadworX Hand Overdyed Metallic #4 - 41062 - Pastel Sunset

da: ThreadworX



Modello: FILTWX-K4-41062

Hand Overdyed Metallic very fine braid (#4): Whether you want to create sparkling water, a shiny sun or add a little glitz and glamour, you'll love the effects of this metallic 1-ply braid artisan dyed from ThreadworX from Kreinik #4 very fine braid. The flat fiber adds a rich sheen and a lovely accent to your needlecraft projects. 10mt.

Although ThreadworX products are carefully dyed to be colorfast, environmental issues have eliminated certain chemicals that ensure this process. Therefore it is important to launder any project with dark colors very carefully. We seldom have a problem with our colors running but we cannot guarantee complete colorfastness. Specialty threads must be treated gently! The threads must first be unskeined, put into a bathroom basin 1/2 filled with cold water with 2 tbls. table salt and 2 tbls. vinegar. Soak for 2-3 minutes, remove, blot with towel and let dry. This is recommended for any piece that will require washing. Please Note: HOT WATER and using a STEAM IRON and/or a damp cloth when pressing completed project will reactivate dyes and cause bleeding. If your work has been completed and the dyes have bled in washing then you must soak the piece in ICE WATER until the color starts to bleed out. Remove from the water and run an ice cube over the problem area and then place back in fresh ice water to soak again. Repeat this process until the problem area is clear of dye. This may take continued effort, possibly over a few days, but it does work!

Expected restocking from Friday 30 September, 2022.



ThreadworX Hand Overdyed Metallic #4 - 41067 - Army Fatigue

da: ThreadworX



Modello: FILTWX-K4-41067

Hand Overdyed Metallic very fine braid (#4): Whether you want to create sparkling water, a shiny sun or add a little glitz and glamour, you'll love the effects of this metallic 1-ply braid artisan dyed from ThreadworX from Kreinik #4 very fine braid. The flat fiber adds a rich sheen and a lovely accent to your needlecraft projects. 10mt.

Although ThreadworX products are carefully dyed to be colorfast, environmental issues have eliminated certain chemicals that ensure this process. Therefore it is important to launder any project with dark colors very carefully. We seldom have a problem with our colors running but we cannot guarantee complete colorfastness. Specialty threads must be treated gently! The threads must first be unskeined, put into a bathroom basin 1/2 filled with cold water with 2 tbls. table salt and 2 tbls. vinegar. Soak for 2-3 minutes, remove, blot with towel and let dry. This is recommended for any piece that will require washing. Please Note: HOT WATER and using a STEAM IRON and/or a damp cloth when pressing completed project will reactivate dyes and cause bleeding. If your work has been completed and the dyes have bled in washing then you must soak the piece in ICE WATER until the color starts to bleed out. Remove from the water and run an ice cube over the problem area and then place back in fresh ice water to soak again. Repeat this process until the problem area is clear of dye. This may take continued effort, possibly over a few days, but it does work!

Expected restocking from Friday 30 September, 2022.



ThreadworX Hand Overdyed Metallic #4 - 41069 - Spanish Olives

da: ThreadworX



Modello: FILTWX-K4-41069

Hand Overdyed Metallic very fine braid (#4): Whether you want to create sparkling water, a shiny sun or add a little glitz and glamour, you'll love the effects of this metallic 1-ply braid artisan dyed from ThreadworX from Kreinik #4 very fine braid. The flat fiber adds a rich sheen and a lovely accent to your needlecraft projects. 10mt.

Although ThreadworX products are carefully dyed to be colorfast, environmental issues have eliminated certain chemicals that ensure this process. Therefore it is important to launder any project with dark colors very carefully. We seldom have a problem with our colors running but we cannot guarantee complete colorfastness. Specialty threads must be treated gently! The threads must first be unskeined, put into a bathroom basin 1/2 filled with cold water with 2 tbls. table salt and 2 tbls. vinegar. Soak for 2-3 minutes, remove, blot with towel and let dry. This is recommended for any piece that will require washing. Please Note: HOT WATER and using a STEAM IRON and/or a damp cloth when pressing completed project will reactivate dyes and cause bleeding. If your work has been completed and the dyes have bled in washing then you must soak the piece in ICE WATER until the color starts to bleed out. Remove from the water and run an ice cube over the problem area and then place back in fresh ice water to soak again. Repeat this process until the problem area is clear of dye. This may take continued effort, possibly over a few days, but it does work!

Expected restocking from Friday 30 September, 2022.



ThreadworX Hand Overdyed Metallic #4 - 410710 - Orange Swirl

da: ThreadworX



Modello: FILTWX-K4-410710

Hand Overdyed Metallic very fine braid (#4): Whether you want to create sparkling water, a shiny sun or add a little glitz and glamour, you'll love the effects of this metallic 1-ply braid artisan dyed from ThreadworX from Kreinik #4 very fine braid. The flat fiber adds a rich sheen and a lovely accent to your needlecraft projects. 10mt.

Although ThreadworX products are carefully dyed to be colorfast, environmental issues have eliminated certain chemicals that ensure this process. Therefore it is important to launder any project with dark colors very carefully. We seldom have a problem with our colors running but we cannot guarantee complete colorfastness. Specialty threads must be treated gently! The threads must first be unskeined, put into a bathroom basin 1/2 filled with cold water with 2 tbls. table salt and 2 tbls. vinegar. Soak for 2-3 minutes, remove, blot with towel and let dry. This is recommended for any piece that will require washing. Please Note: HOT WATER and using a STEAM IRON and/or a damp cloth when pressing completed project will reactivate dyes and cause bleeding. If your work has been completed and the dyes have bled in washing then you must soak the piece in ICE WATER until the color starts to bleed out. Remove from the water and run an ice cube over the problem area and then place back in fresh ice water to soak again. Repeat this process until the problem area is clear of dye. This may take continued effort, possibly over a few days, but it does work!

Expected restocking from Friday 30 September, 2022.



ThreadworX Hand Overdyed Metallic #4 - 41072 - Wild Poppies

da: ThreadworX



Modello: FILTWX-K4-41072

Hand Overdyed Metallic very fine braid (#4): Whether you want to create sparkling water, a shiny sun or add a little glitz and glamour, you'll love the effects of this metallic 1-ply braid artisan dyed from ThreadworX from Kreinik #4 very fine braid. The flat fiber adds a rich sheen and a lovely accent to your needlecraft projects. 10mt.

Although ThreadworX products are carefully dyed to be colorfast, environmental issues have eliminated certain chemicals that ensure this process. Therefore it is important to launder any project with dark colors very carefully. We seldom have a problem with our colors running but we cannot guarantee complete colorfastness. Specialty threads must be treated gently! The threads must first be unskeined, put into a bathroom basin 1/2 filled with cold water with 2 tbls. table salt and 2 tbls. vinegar. Soak for 2-3 minutes, remove, blot with towel and let dry. This is recommended for any piece that will require washing. Please Note: HOT WATER and using a STEAM IRON and/or a damp cloth when pressing completed project will reactivate dyes and cause bleeding. If your work has been completed and the dyes have bled in washing then you must soak the piece in ICE WATER until the color starts to bleed out. Remove from the water and run an ice cube over the problem area and then place back in fresh ice water to soak again. Repeat this process until the problem area is clear of dye. This may take continued effort, possibly over a few days, but it does work!

Expected restocking from Friday 30 September, 2022.



ThreadworX Hand Overdyed Metallic #4 - 410720 - Goldilocks

da: ThreadworX



Modello: FILTWX-K4-410720

Hand Overdyed Metallic very fine braid (#4): Whether you want to create sparkling water, a shiny sun or add a little glitz and glamour, you'll love the effects of this metallic 1-ply braid artisan dyed from ThreadworX from Kreinik #4 very fine braid. The flat fiber adds a rich sheen and a lovely accent to your needlecraft projects. 10mt.

Although ThreadworX products are carefully dyed to be colorfast, environmental issues have eliminated certain chemicals that ensure this process. Therefore it is important to launder any project with dark colors very carefully. We seldom have a problem with our colors running but we cannot guarantee complete colorfastness. Specialty threads must be treated gently! The threads must first be unskeined, put into a bathroom basin 1/2 filled with cold water with 2 tbls. table salt and 2 tbls. vinegar. Soak for 2-3 minutes, remove, blot with towel and let dry. This is recommended for any piece that will require washing. Please Note: HOT WATER and using a STEAM IRON and/or a damp cloth when pressing completed project will reactivate dyes and cause bleeding. If your work has been completed and the dyes have bled in washing then you must soak the piece in ICE WATER until the color starts to bleed out. Remove from the water and run an ice cube over the problem area and then place back in fresh ice water to soak again. Repeat this process until the problem area is clear of dye. This may take continued effort, possibly over a few days, but it does work!

Expected restocking from Friday 30 September, 2022.



ThreadworX Hand Overdyed Metallic #4 - 41077 - Pottery

da: ThreadworX



Modello: FILTWX-K4-41077

Hand Overdyed Metallic very fine braid (#4): Whether you want to create sparkling water, a shiny sun or add a little glitz and glamour, you'll love the effects of this metallic 1-ply braid artisan dyed from ThreadworX from Kreinik #4 very fine braid. The flat fiber adds a rich sheen and a lovely accent to your needlecraft projects. 10mt.

Although ThreadworX products are carefully dyed to be colorfast, environmental issues have eliminated certain chemicals that ensure this process. Therefore it is important to launder any project with dark colors very carefully. We seldom have a problem with our colors running but we cannot guarantee complete colorfastness. Specialty threads must be treated gently! The threads must first be unskeined, put into a bathroom basin 1/2 filled with cold water with 2 tbls. table salt and 2 tbls. vinegar. Soak for 2-3 minutes, remove, blot with towel and let dry. This is recommended for any piece that will require washing. Please Note: HOT WATER and using a STEAM IRON and/or a damp cloth when pressing completed project will reactivate dyes and cause bleeding. If your work has been completed and the dyes have bled in washing then you must soak the piece in ICE WATER until the color starts to bleed out. Remove from the water and run an ice cube over the problem area and then place back in fresh ice water to soak again. Repeat this process until the problem area is clear of dye. This may take continued effort, possibly over a few days, but it does work!

Expected restocking from Friday 30 September, 2022.



ThreadworX Hand Overdyed Metallic #4 - 410780 - Rusty

da: ThreadworX



Modello: FILTWX-K4-410780

Hand Overdyed Metallic very fine braid (#4): Whether you want to create sparkling water, a shiny sun or add a little glitz and glamour, you'll love the effects of this metallic 1-ply braid artisan dyed from ThreadworX from Kreinik #4 very fine braid. The flat fiber adds a rich sheen and a lovely accent to your needlecraft projects. 10mt.

Although ThreadworX products are carefully dyed to be colorfast, environmental issues have eliminated certain chemicals that ensure this process. Therefore it is important to launder any project with dark colors very carefully. We seldom have a problem with our colors running but we cannot guarantee complete colorfastness. Specialty threads must be treated gently! The threads must first be unskeined, put into a bathroom basin 1/2 filled with cold water with 2 tbls. table salt and 2 tbls. vinegar. Soak for 2-3 minutes, remove, blot with towel and let dry. This is recommended for any piece that will require washing. Please Note: HOT WATER and using a STEAM IRON and/or a damp cloth when pressing completed project will reactivate dyes and cause bleeding. If your work has been completed and the dyes have bled in washing then you must soak the piece in ICE WATER until the color starts to bleed out. Remove from the water and run an ice cube over the problem area and then place back in fresh ice water to soak again. Repeat this process until the problem area is clear of dye. This may take continued effort, possibly over a few days, but it does work!

Expected restocking from Friday 30 September, 2022.



ThreadworX Hand Overdyed Metallic #4 - 41079 - Purple Coral

da: ThreadworX



Modello: FILTWX-K4-41079

Hand Overdyed Metallic very fine braid (#4): Whether you want to create sparkling water, a shiny sun or add a little glitz and glamour, you'll love the effects of this metallic 1-ply braid artisan dyed from ThreadworX from Kreinik #4 very fine braid. The flat fiber adds a rich sheen and a lovely accent to your needlecraft projects. 10mt.

Although ThreadworX products are carefully dyed to be colorfast, environmental issues have eliminated certain chemicals that ensure this process. Therefore it is important to launder any project with dark colors very carefully. We seldom have a problem with our colors running but we cannot guarantee complete colorfastness. Specialty threads must be treated gently! The threads must first be unskeined, put into a bathroom basin 1/2 filled with cold water with 2 tbls. table salt and 2 tbls. vinegar. Soak for 2-3 minutes, remove, blot with towel and let dry. This is recommended for any piece that will require washing. Please Note: HOT WATER and using a STEAM IRON and/or a damp cloth when pressing completed project will reactivate dyes and cause bleeding. If your work has been completed and the dyes have bled in washing then you must soak the piece in ICE WATER until the color starts to bleed out. Remove from the water and run an ice cube over the problem area and then place back in fresh ice water to soak again. Repeat this process until the problem area is clear of dye. This may take continued effort, possibly over a few days, but it does work!

Expected restocking from Friday 30 September, 2022.



ThreadworX Hand Overdyed Metallic #4 - 41081 - Shortcake

da: ThreadworX



Modello: FILTWX-K4-41081

Hand Overdyed Metallic very fine braid (#4): Whether you want to create sparkling water, a shiny sun or add a little glitz and glamour, you'll love the effects of this metallic 1-ply braid artisan dyed from ThreadworX from Kreinik #4 very fine braid. The flat fiber adds a rich sheen and a lovely accent to your needlecraft projects. 10mt.

Although ThreadworX products are carefully dyed to be colorfast, environmental issues have eliminated certain chemicals that ensure this process. Therefore it is important to launder any project with dark colors very carefully. We seldom have a problem with our colors running but we cannot guarantee complete colorfastness. Specialty threads must be treated gently! The threads must first be unskeined, put into a bathroom basin 1/2 filled with cold water with 2 tbls. table salt and 2 tbls. vinegar. Soak for 2-3 minutes, remove, blot with towel and let dry. This is recommended for any piece that will require washing. Please Note: HOT WATER and using a STEAM IRON and/or a damp cloth when pressing completed project will reactivate dyes and cause bleeding. If your work has been completed and the dyes have bled in washing then you must soak the piece in ICE WATER until the color starts to bleed out. Remove from the water and run an ice cube over the problem area and then place back in fresh ice water to soak again. Repeat this process until the problem area is clear of dye. This may take continued effort, possibly over a few days, but it does work!

Expected restocking from Friday 30 September, 2022.



ThreadworX Hand Overdyed Metallic #4 - 41089 - Bleeding Hearts

da: ThreadworX



Modello: FILTWX-K4-41089

Hand Overdyed Metallic very fine braid (#4): Whether you want to create sparkling water, a shiny sun or add a little glitz and glamour, you'll love the effects of this metallic 1-ply braid artisan dyed from ThreadworX from Kreinik #4 very fine braid. The flat fiber adds a rich sheen and a lovely accent to your needlecraft projects. 10mt.

Although ThreadworX products are carefully dyed to be colorfast, environmental issues have eliminated certain chemicals that ensure this process. Therefore it is important to launder any project with dark colors very carefully. We seldom have a problem with our colors running but we cannot guarantee complete colorfastness. Specialty threads must be treated gently! The threads must first be unskeined, put into a bathroom basin 1/2 filled with cold water with 2 tbls. table salt and 2 tbls. vinegar. Soak for 2-3 minutes, remove, blot with towel and let dry. This is recommended for any piece that will require washing. Please Note: HOT WATER and using a STEAM IRON and/or a damp cloth when pressing completed project will reactivate dyes and cause bleeding. If your work has been completed and the dyes have bled in washing then you must soak the piece in ICE WATER until the color starts to bleed out. Remove from the water and run an ice cube over the problem area and then place back in fresh ice water to soak again. Repeat this process until the problem area is clear of dye. This may take continued effort, possibly over a few days, but it does work!

Expected restocking from Friday 30 September, 2022.



ThreadworX Hand Overdyed Metallic #4 - 41095 - Cactus Flowers

da: ThreadworX



Modello: FILTWX-K4-41095

Hand Overdyed Metallic very fine braid (#4): Whether you want to create sparkling water, a shiny sun or add a little glitz and glamour, you'll love the effects of this metallic 1-ply braid artisan dyed from ThreadworX from Kreinik #4 very fine braid. The flat fiber adds a rich sheen and a lovely accent to your needlecraft projects. 10mt.

Although ThreadworX products are carefully dyed to be colorfast, environmental issues have eliminated certain chemicals that ensure this process. Therefore it is important to launder any project with dark colors very carefully. We seldom have a problem with our colors running but we cannot guarantee complete colorfastness. Specialty threads must be treated gently! The threads must first be unskeined, put into a bathroom basin 1/2 filled with cold water with 2 tbls. table salt and 2 tbls. vinegar. Soak for 2-3 minutes, remove, blot with towel and let dry. This is recommended for any piece that will require washing. Please Note: HOT WATER and using a STEAM IRON and/or a damp cloth when pressing completed project will reactivate dyes and cause bleeding. If your work has been completed and the dyes have bled in washing then you must soak the piece in ICE WATER until the color starts to bleed out. Remove from the water and run an ice cube over the problem area and then place back in fresh ice water to soak again. Repeat this process until the problem area is clear of dye. This may take continued effort, possibly over a few days, but it does work!

Expected restocking from Friday 30 September, 2022.



ThreadworX Hand Overdyed Metallic #4 - 41099 - Sweet Innocence

da: ThreadworX



Modello: FILTWX-K4-41099

Hand Overdyed Metallic very fine braid (#4): Whether you want to create sparkling water, a shiny sun or add a little glitz and glamour, you'll love the effects of this metallic 1-ply braid artisan dyed from ThreadworX from Kreinik #4 very fine braid. The flat fiber adds a rich sheen and a lovely accent to your needlecraft projects. 10mt.

Although ThreadworX products are carefully dyed to be colorfast, environmental issues have eliminated certain chemicals that ensure this process. Therefore it is important to launder any project with dark colors very carefully. We seldom have a problem with our colors running but we cannot guarantee complete colorfastness. Specialty threads must be treated gently! The threads must first be unskeined, put into a bathroom basin 1/2 filled with cold water with 2 tbls. table salt and 2 tbls. vinegar. Soak for 2-3 minutes, remove, blot with towel and let dry. This is recommended for any piece that will require washing. Please Note: HOT WATER and using a STEAM IRON and/or a damp cloth when pressing completed project will reactivate dyes and cause bleeding. If your work has been completed and the dyes have bled in washing then you must soak the piece in ICE WATER until the color starts to bleed out. Remove from the water and run an ice cube over the problem area and then place back in fresh ice water to soak again. Repeat this process until the problem area is clear of dye. This may take continued effort, possibly over a few days, but it does work!

Expected restocking from Friday 30 September, 2022.



ThreadworX Hand Overdyed Metallic #4 - 41120 - Foxy

da: ThreadworX



Modello: FILTWX-K4-41120

Hand Overdyed Metallic very fine braid (#4): Whether you want to create sparkling water, a shiny sun or add a little glitz and glamour, you'll love the effects of this metallic 1-ply braid artisan dyed from ThreadworX from Kreinik #4 very fine braid. The flat fiber adds a rich sheen and a lovely accent to your needlecraft projects. 10mt.

Although ThreadworX products are carefully dyed to be colorfast, environmental issues have eliminated certain chemicals that ensure this process. Therefore it is important to launder any project with dark colors very carefully. We seldom have a problem with our colors running but we cannot guarantee complete colorfastness. Specialty threads must be treated gently! The threads must first be unskeined, put into a bathroom basin 1/2 filled with cold water with 2 tbls. table salt and 2 tbls. vinegar. Soak for 2-3 minutes, remove, blot with towel and let dry. This is recommended for any piece that will require washing. Please Note: HOT WATER and using a STEAM IRON and/or a damp cloth when pressing completed project will reactivate dyes and cause bleeding. If your work has been completed and the dyes have bled in washing then you must soak the piece in ICE WATER until the color starts to bleed out. Remove from the water and run an ice cube over the problem area and then place back in fresh ice water to soak again. Repeat this process until the problem area is clear of dye. This may take continued effort, possibly over a few days, but it does work!

Expected restocking from Friday 30 September, 2022.



ThreadworX Hand Overdyed Metallic #4 - 411213 - Wrought Iron

da: ThreadworX



Modello: FILTWX-K4-411213

Hand Overdyed Metallic very fine braid (#4): Whether you want to create sparkling water, a shiny sun or add a little glitz and glamour, you'll love the effects of this metallic 1-ply braid artisan dyed from ThreadworX from Kreinik #4 very fine braid. The flat fiber adds a rich sheen and a lovely accent to your needlecraft projects. 10mt.

Although ThreadworX products are carefully dyed to be colorfast, environmental issues have eliminated certain chemicals that ensure this process. Therefore it is important to launder any project with dark colors very carefully. We seldom have a problem with our colors running but we cannot guarantee complete colorfastness. Specialty threads must be treated gently! The threads must first be unskeined, put into a bathroom basin 1/2 filled with cold water with 2 tbls. table salt and 2 tbls. vinegar. Soak for 2-3 minutes, remove, blot with towel and let dry. This is recommended for any piece that will require washing. Please Note: HOT WATER and using a STEAM IRON and/or a damp cloth when pressing completed project will reactivate dyes and cause bleeding. If your work has been completed and the dyes have bled in washing then you must soak the piece in ICE WATER until the color starts to bleed out. Remove from the water and run an ice cube over the problem area and then place back in fresh ice water to soak again. Repeat this process until the problem area is clear of dye. This may take continued effort, possibly over a few days, but it does work!

Expected restocking from Friday 30 September, 2022.



ThreadworX Hand Overdyed Metallic #4 - 41122 - Smokin Guns

da: ThreadworX



Modello: FILTWX-K4-41122

Hand Overdyed Metallic very fine braid (#4): Whether you want to create sparkling water, a shiny sun or add a little glitz and glamour, you'll love the effects of this metallic 1-ply braid artisan dyed from ThreadworX from Kreinik #4 very fine braid. The flat fiber adds a rich sheen and a lovely accent to your needlecraft projects. 10mt.

Although ThreadworX products are carefully dyed to be colorfast, environmental issues have eliminated certain chemicals that ensure this process. Therefore it is important to launder any project with dark colors very carefully. We seldom have a problem with our colors running but we cannot guarantee complete colorfastness. Specialty threads must be treated gently! The threads must first be unskeined, put into a bathroom basin 1/2 filled with cold water with 2 tbls. table salt and 2 tbls. vinegar. Soak for 2-3 minutes, remove, blot with towel and let dry. This is recommended for any piece that will require washing. Please Note: HOT WATER and using a STEAM IRON and/or a damp cloth when pressing completed project will reactivate dyes and cause bleeding. If your work has been completed and the dyes have bled in washing then you must soak the piece in ICE WATER until the color starts to bleed out. Remove from the water and run an ice cube over the problem area and then place back in fresh ice water to soak again. Repeat this process until the problem area is clear of dye. This may take continued effort, possibly over a few days, but it does work!

Expected restocking from Friday 30 September, 2022.



ThreadworX Hand Overdyed Metallic #4 - 411300 - Shades of Plum

da: ThreadworX



Modello: FILTWX-K4-411300

Hand Overdyed Metallic very fine braid (#4): Whether you want to create sparkling water, a shiny sun or add a little glitz and glamour, you'll love the effects of this metallic 1-ply braid artisan dyed from ThreadworX from Kreinik #4 very fine braid. The flat fiber adds a rich sheen and a lovely accent to your needlecraft projects. 10mt.

Although ThreadworX products are carefully dyed to be colorfast, environmental issues have eliminated certain chemicals that ensure this process. Therefore it is important to launder any project with dark colors very carefully. We seldom have a problem with our colors running but we cannot guarantee complete colorfastness. Specialty threads must be treated gently! The threads must first be unskeined, put into a bathroom basin 1/2 filled with cold water with 2 tbls. table salt and 2 tbls. vinegar. Soak for 2-3 minutes, remove, blot with towel and let dry. This is recommended for any piece that will require washing. Please Note: HOT WATER and using a STEAM IRON and/or a damp cloth when pressing completed project will reactivate dyes and cause bleeding. If your work has been completed and the dyes have bled in washing then you must soak the piece in ICE WATER until the color starts to bleed out. Remove from the water and run an ice cube over the problem area and then place back in fresh ice water to soak again. Repeat this process until the problem area is clear of dye. This may take continued effort, possibly over a few days, but it does work!

Expected restocking from Friday 30 September, 2022.



ThreadworX Hand Overdyed Metallic #4 - 411311 - Summer Flowers

da: ThreadworX



Modello: FILTWX-K4-411311

Hand Overdyed Metallic very fine braid (#4): Whether you want to create sparkling water, a shiny sun or add a little glitz and glamour, you'll love the effects of this metallic 1-ply braid artisan dyed from ThreadworX from Kreinik #4 very fine braid. The flat fiber adds a rich sheen and a lovely accent to your needlecraft projects. 10mt.

Although ThreadworX products are carefully dyed to be colorfast, environmental issues have eliminated certain chemicals that ensure this process. Therefore it is important to launder any project with dark colors very carefully. We seldom have a problem with our colors running but we cannot guarantee complete colorfastness. Specialty threads must be treated gently! The threads must first be unskeined, put into a bathroom basin 1/2 filled with cold water with 2 tbls. table salt and 2 tbls. vinegar. Soak for 2-3 minutes, remove, blot with towel and let dry. This is recommended for any piece that will require washing. Please Note: HOT WATER and using a STEAM IRON and/or a damp cloth when pressing completed project will reactivate dyes and cause bleeding. If your work has been completed and the dyes have bled in washing then you must soak the piece in ICE WATER until the color starts to bleed out. Remove from the water and run an ice cube over the problem area and then place back in fresh ice water to soak again. Repeat this process until the problem area is clear of dye. This may take continued effort, possibly over a few days, but it does work!

Expected restocking from Friday 30 September, 2022.



ThreadworX Hand Overdyed Metallic #4 - 41133 - Summer Shadows

da: ThreadworX



Modello: FILTWX-K4-41133

Hand Overdyed Metallic very fine braid (#4): Whether you want to create sparkling water, a shiny sun or add a little glitz and glamour, you'll love the effects of this metallic 1-ply braid artisan dyed from ThreadworX from Kreinik #4 very fine braid. The flat fiber adds a rich sheen and a lovely accent to your needlecraft projects. 10mt.

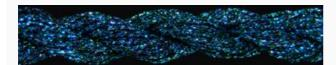
Although ThreadworX products are carefully dyed to be colorfast, environmental issues have eliminated certain chemicals that ensure this process. Therefore it is important to launder any project with dark colors very carefully. We seldom have a problem with our colors running but we cannot guarantee complete colorfastness. Specialty threads must be treated gently! The threads must first be unskeined, put into a bathroom basin 1/2 filled with cold water with 2 tbls. table salt and 2 tbls. vinegar. Soak for 2-3 minutes, remove, blot with towel and let dry. This is recommended for any piece that will require washing. Please Note: HOT WATER and using a STEAM IRON and/or a damp cloth when pressing completed project will reactivate dyes and cause bleeding. If your work has been completed and the dyes have bled in washing then you must soak the piece in ICE WATER until the color starts to bleed out. Remove from the water and run an ice cube over the problem area and then place back in fresh ice water to soak again. Repeat this process until the problem area is clear of dye. This may take continued effort, possibly over a few days, but it does work!

Expected restocking from Friday 30 September, 2022.



ThreadworX Hand Overdyed Metallic #4 - 41138 - Mosaic

da: ThreadworX



Modello: FILTWX-K4-41138

Hand Overdyed Metallic very fine braid (#4): Whether you want to create sparkling water, a shiny sun or add a little glitz and glamour, you'll love the effects of this metallic 1-ply braid artisan dyed from ThreadworX from Kreinik #4 very fine braid. The flat fiber adds a rich sheen and a lovely accent to your needlecraft projects. 10mt.

Although ThreadworX products are carefully dyed to be colorfast, environmental issues have eliminated certain chemicals that ensure this process. Therefore it is important to launder any project with dark colors very carefully. We seldom have a problem with our colors running but we cannot guarantee complete colorfastness. Specialty threads must be treated gently! The threads must first be unskeined, put into a bathroom basin 1/2 filled with cold water with 2 tbls. table salt and 2 tbls. vinegar. Soak for 2-3 minutes, remove, blot with towel and let dry. This is recommended for any piece that will require washing. Please Note: HOT WATER and using a STEAM IRON and/or a damp cloth when pressing completed project will reactivate dyes and cause bleeding. If your work has been completed and the dyes have bled in washing then you must soak the piece in ICE WATER until the color starts to bleed out. Remove from the water and run an ice cube over the problem area and then place back in fresh ice water to soak again. Repeat this process until the problem area is clear of dye. This may take continued effort, possibly over a few days, but it does work!

Expected restocking from Friday 30 September, 2022.



ThreadworX Hand Overdyed Metallic #4 - 41142 - Desert Flowers

da: ThreadworX



Modello: FILTWX-K4-41142

Hand Overdyed Metallic very fine braid (#4): Whether you want to create sparkling water, a shiny sun or add a little glitz and glamour, you'll love the effects of this metallic 1-ply braid artisan dyed from ThreadworX from Kreinik #4 very fine braid. The flat fiber adds a rich sheen and a lovely accent to your needlecraft projects. 10mt.

Although ThreadworX products are carefully dyed to be colorfast, environmental issues have eliminated certain chemicals that ensure this process. Therefore it is important to launder any project with dark colors very carefully. We seldom have a problem with our colors running but we cannot guarantee complete colorfastness. Specialty threads must be treated gently! The threads must first be unskeined, put into a bathroom basin 1/2 filled with cold water with 2 tbls. table salt and 2 tbls. vinegar. Soak for 2-3 minutes, remove, blot with towel and let dry. This is recommended for any piece that will require washing. Please Note: HOT WATER and using a STEAM IRON and/or a damp cloth when pressing completed project will reactivate dyes and cause bleeding. If your work has been completed and the dyes have bled in washing then you must soak the piece in ICE WATER until the color starts to bleed out. Remove from the water and run an ice cube over the problem area and then place back in fresh ice water to soak again. Repeat this process until the problem area is clear of dye. This may take continued effort, possibly over a few days, but it does work!

Expected restocking from Friday 30 September, 2022.



ThreadworX Hand Overdyed Metallic #4 - 41145 - Gray Flamingo

da: ThreadworX



Modello: FILTWX-K4-41145

Hand Overdyed Metallic very fine braid (#4): Whether you want to create sparkling water, a shiny sun or add a little glitz and glamour, you'll love the effects of this metallic 1-ply braid artisan dyed from ThreadworX from Kreinik #4 very fine braid. The flat fiber adds a rich sheen and a lovely accent to your needlecraft projects. 10mt.

Although ThreadworX products are carefully dyed to be colorfast, environmental issues have eliminated certain chemicals that ensure this process. Therefore it is important to launder any project with dark colors very carefully. We seldom have a problem with our colors running but we cannot guarantee complete colorfastness. Specialty threads must be treated gently! The threads must first be unskeined, put into a bathroom basin 1/2 filled with cold water with 2 tbls. table salt and 2 tbls. vinegar. Soak for 2-3 minutes, remove, blot with towel and let dry. This is recommended for any piece that will require washing. Please Note: HOT WATER and using a STEAM IRON and/or a damp cloth when pressing completed project will reactivate dyes and cause bleeding. If your work has been completed and the dyes have bled in washing then you must soak the piece in ICE WATER until the color starts to bleed out. Remove from the water and run an ice cube over the problem area and then place back in fresh ice water to soak again. Repeat this process until the problem area is clear of dye. This may take continued effort, possibly over a few days, but it does work!

Expected restocking from Friday 30 September, 2022.



ThreadworX Hand Overdyed Metallic #4 - 41148 - Romanian Forest

da: ThreadworX



Modello: FILTWX-K4-41148

Hand Overdyed Metallic very fine braid (#4): Whether you want to create sparkling water, a shiny sun or add a little glitz and glamour, you'll love the effects of this metallic 1-ply braid artisan dyed from ThreadworX from Kreinik #4 very fine braid. The flat fiber adds a rich sheen and a lovely accent to your needlecraft projects. 10mt.

Although ThreadworX products are carefully dyed to be colorfast, environmental issues have eliminated certain chemicals that ensure this process. Therefore it is important to launder any project with dark colors very carefully. We seldom have a problem with our colors running but we cannot guarantee complete colorfastness. Specialty threads must be treated gently! The threads must first be unskeined, put into a bathroom basin 1/2 filled with cold water with 2 tbls. table salt and 2 tbls. vinegar. Soak for 2-3 minutes, remove, blot with towel and let dry. This is recommended for any piece that will require washing. Please Note: HOT WATER and using a STEAM IRON and/or a damp cloth when pressing completed project will reactivate dyes and cause bleeding. If your work has been completed and the dyes have bled in washing then you must soak the piece in ICE WATER until the color starts to bleed out. Remove from the water and run an ice cube over the problem area and then place back in fresh ice water to soak again. Repeat this process until the problem area is clear of dye. This may take continued effort, possibly over a few days, but it does work!

Expected restocking from Friday 30 September, 2022.



ThreadworX Hand Overdyed Metallic #4 - 41154 - Bradley's Balloon

da: ThreadworX



Modello: FILTWX-K4-41154

Hand Overdyed Metallic very fine braid (#4): Whether you want to create sparkling water, a shiny sun or add a little glitz and glamour, you'll love the effects of this metallic 1-ply braid artisan dyed from ThreadworX from Kreinik #4 very fine braid. The flat fiber adds a rich sheen and a lovely accent to your needlecraft projects. 10mt.

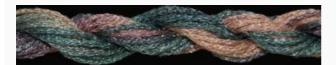
Although ThreadworX products are carefully dyed to be colorfast, environmental issues have eliminated certain chemicals that ensure this process. Therefore it is important to launder any project with dark colors very carefully. We seldom have a problem with our colors running but we cannot guarantee complete colorfastness. Specialty threads must be treated gently! The threads must first be unskeined, put into a bathroom basin 1/2 filled with cold water with 2 tbls. table salt and 2 tbls. vinegar. Soak for 2-3 minutes, remove, blot with towel and let dry. This is recommended for any piece that will require washing. Please Note: HOT WATER and using a STEAM IRON and/or a damp cloth when pressing completed project will reactivate dyes and cause bleeding. If your work has been completed and the dyes have bled in washing then you must soak the piece in ICE WATER until the color starts to bleed out. Remove from the water and run an ice cube over the problem area and then place back in fresh ice water to soak again. Repeat this process until the problem area is clear of dye. This may take continued effort, possibly over a few days, but it does work!

Expected restocking from Friday 30 September, 2022.



ThreadworX Hand Overdyed Metallic #4 - 41156 - Botanic Garden

da: ThreadworX



Modello: FILTWX-K4-41156

Hand Overdyed Metallic very fine braid (#4): Whether you want to create sparkling water, a shiny sun or add a little glitz and glamour, you'll love the effects of this metallic 1-ply braid artisan dyed from ThreadworX from Kreinik #4 very fine braid. The flat fiber adds a rich sheen and a lovely accent to your needlecraft projects. 10mt.

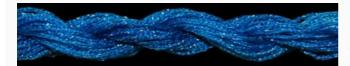
Although ThreadworX products are carefully dyed to be colorfast, environmental issues have eliminated certain chemicals that ensure this process. Therefore it is important to launder any project with dark colors very carefully. We seldom have a problem with our colors running but we cannot guarantee complete colorfastness. Specialty threads must be treated gently! The threads must first be unskeined, put into a bathroom basin 1/2 filled with cold water with 2 tbls. table salt and 2 tbls. vinegar. Soak for 2-3 minutes, remove, blot with towel and let dry. This is recommended for any piece that will require washing. Please Note: HOT WATER and using a STEAM IRON and/or a damp cloth when pressing completed project will reactivate dyes and cause bleeding. If your work has been completed and the dyes have bled in washing then you must soak the piece in ICE WATER until the color starts to bleed out. Remove from the water and run an ice cube over the problem area and then place back in fresh ice water to soak again. Repeat this process until the problem area is clear of dye. This may take continued effort, possibly over a few days, but it does work!

Expected restocking from Friday 30 September, 2022.



ThreadworX Hand Overdyed Metallic #4 - 410032 - Beth's Blue

da: ThreadworX



Modello: FILTWX-K4-410032

Hand Overdyed Metallic very fine braid (#4): Whether you want to create sparkling water, a shiny sun or add a little glitz and glamour, you'll love the effects of this metallic 1-ply braid artisan dyed from ThreadworX from Kreinik #4 very fine braid. The flat fiber adds a rich sheen and a lovely accent to your needlecraft projects. 10mt.


Although ThreadworX products are carefully dyed to be colorfast, environmental issues have eliminated certain chemicals that ensure this process. Therefore it is important to launder any project with dark colors very carefully. We seldom have a problem with our colors running but we cannot guarantee complete colorfastness. Specialty threads must be treated gently! The threads must first be unskeined, put into a bathroom basin 1/2 filled with cold water with 2 tbls. table salt and 2 tbls. vinegar. Soak for 2-3 minutes, remove, blot with towel and let dry. This is recommended for any piece that will require washing. Please Note: HOT WATER and using a STEAM IRON and/or a damp cloth when pressing completed project will reactivate dyes and cause bleeding. If your work has been completed and the dyes have bled in washing then you must soak the piece in ICE WATER until the color starts to bleed out. Remove from the water and run an ice cube over the problem area and then place back in fresh ice water to soak again. Repeat this process until the problem area is clear of dye. This may take continued effort, possibly over a few days, but it does work!

Expected restocking from Friday 30 September, 2022.



ThreadworX Hand Overdyed Metallic #4 - 41017 - Overcast

da: ThreadworX



Modello: FILTWX-K4-41017

Hand Overdyed Metallic very fine braid (#4): Whether you want to create sparkling water, a shiny sun or add a little glitz and glamour, you'll love the effects of this metallic 1-ply braid artisan dyed from ThreadworX from Kreinik #4 very fine braid. The flat fiber adds a rich sheen and a lovely accent to your needlecraft projects. 10mt.

Although ThreadworX products are carefully dyed to be colorfast, environmental issues have eliminated certain chemicals that ensure this process. Therefore it is important to launder any project with dark colors very carefully. We seldom have a problem with our colors running but we cannot guarantee complete colorfastness. Specialty threads must be treated gently! The threads must first be unskeined, put into a bathroom basin 1/2 filled with cold water with 2 tbls. table salt and 2 tbls. vinegar. Soak for 2-3 minutes, remove, blot with towel and let dry. This is recommended for any piece that will require washing. Please Note: HOT WATER and using a STEAM IRON and/or a damp cloth when pressing completed project will reactivate dyes and cause bleeding. If your work has been completed and the dyes have bled in washing then you must soak the piece in ICE WATER until the color starts to bleed out. Remove from the water and run an ice cube over the problem area and then place back in fresh ice water to soak again. Repeat this process until the problem area is clear of dye. This may take continued effort, possibly over a few days, but it does work!

Expected restocking from Friday 30 September, 2022.



ThreadworX Hand Overdyed Metallic #4 - 410491 - Emerald City

da: ThreadworX



Modello: FILTWX-K4-410491

Hand Overdyed Metallic very fine braid (#4): Whether you want to create sparkling water, a shiny sun or add a little glitz and glamour, you'll love the effects of this metallic 1-ply braid artisan dyed from ThreadworX from Kreinik #4 very fine braid. The flat fiber adds a rich sheen and a lovely accent to your needlecraft projects. 10mt.

Although ThreadworX products are carefully dyed to be colorfast, environmental issues have eliminated certain chemicals that ensure this process. Therefore it is important to launder any project with dark colors very carefully. We seldom have a problem with our colors running but we cannot guarantee complete colorfastness. Specialty threads must be treated gently! The threads must first be unskeined, put into a bathroom basin 1/2 filled with cold water with 2 tbls. table salt and 2 tbls. vinegar. Soak for 2-3 minutes, remove, blot with towel and let dry. This is recommended for any piece that will require washing. Please Note: HOT WATER and using a STEAM IRON and/or a damp cloth when pressing completed project will reactivate dyes and cause bleeding. If your work has been completed and the dyes have bled in washing then you must soak the piece in ICE WATER until the color starts to bleed out. Remove from the water and run an ice cube over the problem area and then place back in fresh ice water to soak again. Repeat this process until the problem area is clear of dye. This may take continued effort, possibly over a few days, but it does work!

Expected restocking from Friday 30 September, 2022.



ThreadworX Hand Overdyed Metallic #4 - 410891 - Poppy

da: ThreadworX



Modello: FILTWX-K4-410891

Hand Overdyed Metallic very fine braid (#4): Whether you want to create sparkling water, a shiny sun or add a little glitz and glamour, you'll love the effects of this metallic 1-ply braid artisan dyed from ThreadworX from Kreinik #4 very fine braid. The flat fiber adds a rich sheen and a lovely accent to your needlecraft projects. 10mt.

Although ThreadworX products are carefully dyed to be colorfast, environmental issues have eliminated certain chemicals that ensure this process. Therefore it is important to launder any project with dark colors very carefully. We seldom have a problem with our colors running but we cannot guarantee complete colorfastness. Specialty threads must be treated gently! The threads must first be unskeined, put into a bathroom basin 1/2 filled with cold water with 2 tbls. table salt and 2 tbls. vinegar. Soak for 2-3 minutes, remove, blot with towel and let dry. This is recommended for any piece that will require washing. Please Note: HOT WATER and using a STEAM IRON and/or a damp cloth when pressing completed project will reactivate dyes and cause bleeding. If your work has been completed and the dyes have bled in washing then you must soak the piece in ICE WATER until the color starts to bleed out. Remove from the water and run an ice cube over the problem area and then place back in fresh ice water to soak again. Repeat this process until the problem area is clear of dye. This may take continued effort, possibly over a few days, but it does work!

Expected restocking from Friday 30 September, 2022.



ThreadworX Hand Overdyed Metallic #4 - 411301 - Mardi Gras

da: ThreadworX



Modello: FILTWX-K4-411301

Hand Overdyed Metallic very fine braid (#4): Whether you want to create sparkling water, a shiny sun or add a little glitz and glamour, you'll love the effects of this metallic 1-ply braid artisan dyed from ThreadworX from Kreinik #4 very fine braid. The flat fiber adds a rich sheen and a lovely accent to your needlecraft projects. 10mt.

Although ThreadworX products are carefully dyed to be colorfast, environmental issues have eliminated certain chemicals that ensure this process. Therefore it is important to launder any project with dark colors very carefully. We seldom have a problem with our colors running but we cannot guarantee complete colorfastness. Specialty threads must be treated gently! The threads must first be unskeined, put into a bathroom basin 1/2 filled with cold water with 2 tbls. table salt and 2 tbls. vinegar. Soak for 2-3 minutes, remove, blot with towel and let dry. This is recommended for any piece that will require washing. Please Note: HOT WATER and using a STEAM IRON and/or a damp cloth when pressing completed project will reactivate dyes and cause bleeding. If your work has been completed and the dyes have bled in washing then you must soak the piece in ICE WATER until the color starts to bleed out. Remove from the water and run an ice cube over the problem area and then place back in fresh ice water to soak again. Repeat this process until the problem area is clear of dye. This may take continued effort, possibly over a few days, but it does work!

Expected restocking from Friday 30 September, 2022.



ThreadworX Hand Overdyed Metallic #4 - 411302 - Burgundy Wine

da: ThreadworX



Modello: FILTWX-K4-411302

Hand Overdyed Metallic very fine braid (#4): Whether you want to create sparkling water, a shiny sun or add a little glitz and glamour, you'll love the effects of this metallic 1-ply braid artisan dyed from ThreadworX from Kreinik #4 very fine braid. The flat fiber adds a rich sheen and a lovely accent to your needlecraft projects. 10mt.

Although ThreadworX products are carefully dyed to be colorfast, environmental issues have eliminated certain chemicals that ensure this process. Therefore it is important to launder any project with dark colors very carefully. We seldom have a problem with our colors running but we cannot guarantee complete colorfastness. Specialty threads must be treated gently! The threads must first be unskeined, put into a bathroom basin 1/2 filled with cold water with 2 tbls. table salt and 2 tbls. vinegar. Soak for 2-3 minutes, remove, blot with towel and let dry. This is recommended for any piece that will require washing. Please Note: HOT WATER and using a STEAM IRON and/or a damp cloth when pressing completed project will reactivate dyes and cause bleeding. If your work has been completed and the dyes have bled in washing then you must soak the piece in ICE WATER until the color starts to bleed out. Remove from the water and run an ice cube over the problem area and then place back in fresh ice water to soak again. Repeat this process until the problem area is clear of dye. This may take continued effort, possibly over a few days, but it does work!

Expected restocking from Friday 30 September, 2022.



ThreadworX Hand Overdyed Metallic #4 - 411451 - Maroon Beret

da: ThreadworX



Modello: FILTWX-K4-411451

Hand Overdyed Metallic very fine braid (#4): Whether you want to create sparkling water, a shiny sun or add a little glitz and glamour, you'll love the effects of this metallic 1-ply braid artisan dyed from ThreadworX from Kreinik #4 very fine braid. The flat fiber adds a rich sheen and a lovely accent to your needlecraft projects. 10mt.

Although ThreadworX products are carefully dyed to be colorfast, environmental issues have eliminated certain chemicals that ensure this process. Therefore it is important to launder any project with dark colors very carefully. We seldom have a problem with our colors running but we cannot guarantee complete colorfastness. Specialty threads must be treated gently! The threads must first be unskeined, put into a bathroom basin 1/2 filled with cold water with 2 tbls. table salt and 2 tbls. vinegar. Soak for 2-3 minutes, remove, blot with towel and let dry. This is recommended for any piece that will require washing. Please Note: HOT WATER and using a STEAM IRON and/or a damp cloth when pressing completed project will reactivate dyes and cause bleeding. If your work has been completed and the dyes have bled in washing then you must soak the piece in ICE WATER until the color starts to bleed out. Remove from the water and run an ice cube over the problem area and then place back in fresh ice water to soak again. Repeat this process until the problem area is clear of dye. This may take continued effort, possibly over a few days, but it does work!

Expected restocking from Friday 30 September, 2022.



ThreadworX Hand Overdyed Metallic #4 - 410991 - Bermuda Pink

da: ThreadworX



Modello: FILTWX-K4-410991


Hand Overdyed Metallic very fine braid (#4): Whether you want to create sparkling water, a shiny sun or add a little glitz and glamour, you'll love the effects of this metallic 1-ply braid artisan dyed from ThreadworX from Kreinik #4 very fine braid. The flat fiber adds a rich sheen and a lovely accent to your needlecraft projects. 10mt. Although ThreadworX products are carefully dyed to be colorfast, environmental issues have eliminated certain chemicals that ensure this process. Therefore it is important to launder any project with dark colors very carefully. We seldom have a problem with our colors running but we cannot guarantee complete colorfastness. Specialty threads must be treated gently! The threads must first be unskeined, put into a bathroom basin 1/2 filled with cold water with 2 tbls. table salt and 2 tbls. vinegar. Soak for 2-3 minutes, remove, blot with towel and let dry. This is recommended for any piece that will require washing. Please Note: HOT WATER and using a STEAM IRON and/or a damp cloth when pressing completed project will reactivate dyes and cause bleeding. If your work has been completed and the dyes have bled in washing then you must soak the piece in ICE WATER until the color starts to bleed out. Remove from the water and run an ice cube over the problem area and then place back in fresh ice water to soak again. Repeat this process until the problem area is clear of dye. This may take continued effort, possibly over a few days, but it does work!

Expected restocking from Friday 30 September,



ThreadworX Hand Overdyed Metallic #4 - 41124 - Ice

da: ThreadworX



Modello: FILTWX-K4-41124

Hand Overdyed Metallic very fine braid (#4): Whether you want to create sparkling water, a shiny sun or add a little glitz and glamour, you'll love the effects of this metallic 1-ply braid artisan dyed from ThreadworX from Kreinik #4 very fine braid. The flat fiber adds a rich sheen and a lovely accent to your needlecraft projects. 10mt. Although ThreadworX products are carefully dyed to be colorfast, environmental issues have eliminated certain chemicals that ensure this process. Therefore it is important to launder any project with dark colors very carefully. We seldom have a problem with our colors running but we cannot guarantee complete colorfastness. Specialty threads must be treated gently! The threads must first be unskeined, put into a bathroom basin 1/2 filled with cold water with 2 tbls. table salt and 2 tbls. vinegar. Soak for 2-3 minutes, remove, blot with towel and let dry. This is recommended for any piece that will require washing. Please Note: HOT WATER and using a STEAM IRON and/or a damp cloth when pressing completed project will reactivate dyes and cause bleeding. If your work has been completed and the dyes have bled in washing then you must soak the piece in ICE WATER until the color starts to bleed out. Remove from the water and run an ice cube over the problem area and then place back in fresh ice water to soak again. Repeat this process until the problem area is clear of dye. This may take continued effort, possibly over a few days, but it does work!

Expected restocking from Friday 30 September, 2022.



ThreadworX Hand Overdyed Metallic #4 - 41004 - Mango Margarita

da: ThreadworX



Modello: FILTWX-K4-41004

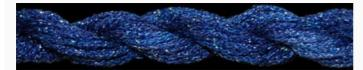
Hand Overdyed Metallic very fine braid (#4): Whether you want to create sparkling water, a shiny sun or add a little glitz and glamour, you'll love the effects of this metallic 1-ply braid artisan dyed from ThreadworX from Kreinik #4 very fine braid. The flat fiber adds a rich sheen and a lovely accent to your needlecraft projects. 10mt. Although ThreadworX products are carefully dyed to be colorfast, environmental issues have eliminated certain chemicals that ensure this process. Therefore it is important to launder any project with dark colors very carefully. We seldom have a problem with our colors running but we cannot guarantee complete colorfastness. Specialty threads must be treated gently! The threads must first be unskeined, put into a bathroom basin 1/2 filled with cold water with 2 tbls. table salt and 2 tbls. vinegar. Soak for 2-3 minutes, remove, blot with towel and let dry. This is recommended for any piece that will require washing. Please Note: HOT WATER and using a STEAM IRON and/or a damp cloth when pressing completed project will reactivate dyes and cause bleeding. If your work has been completed and the dyes have bled in washing then you must soak the piece in ICE WATER until the color starts to bleed out. Remove from the water and run an ice cube over the problem area and then place back in fresh ice water to soak again. Repeat this process until the problem area is clear of dye. This may take continued effort, possibly over a few days, but it does work!

Expected restocking from Friday 30 September, 2022.



ThreadworX Hand Overdyed Metallic #4 - 410161 - Americana

da: ThreadworX



Modello: FILTWX-K4-410161

Hand Overdyed Metallic very fine braid (#4): Whether you want to create sparkling water, a shiny sun or add a little glitz and glamour, you'll love the effects of this metallic 1-ply braid artisan dyed from ThreadworX from Kreinik #4 very fine braid. The flat fiber adds a rich sheen and a lovely accent to your needlecraft projects. 10mt. Although ThreadworX products are carefully dyed to be colorfast, environmental issues have eliminated certain chemicals that ensure this process. Therefore it is important to launder any project with dark colors very carefully. We seldom have a problem with our colors running but we cannot guarantee complete colorfastness. Specialty threads must be treated gently! The threads must first be unskeined, put into a bathroom basin 1/2 filled with cold water with 2 tbls. table salt and 2 tbls. vinegar. Soak for 2-3 minutes, remove, blot with towel and let dry. This is recommended for any piece that will require washing. Please Note: HOT WATER and using a STEAM IRON and/or a damp cloth when pressing completed project will reactivate dyes and cause bleeding. If your work has been completed and the dyes have bled in washing then you must soak the piece in ICE WATER until the color starts to bleed out. Remove from the water and run an ice cube over the problem area and then place back in fresh ice water to soak again. Repeat this process until the problem area is clear of dye. This may take continued effort, possibly over a few days, but it does work!

Expected restocking from Friday 30 September, 2022.



ThreadworX Hand Overdyed Metallic #4 - 410301 - Samson

da: ThreadworX



Modello: FILTWX-K4-410301

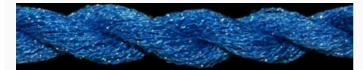
Hand Overdyed Metallic very fine braid (#4): Whether you want to create sparkling water, a shiny sun or add a little glitz and glamour, you'll love the effects of this metallic 1-ply braid artisan dyed from ThreadworX from Kreinik #4 very fine braid. The flat fiber adds a rich sheen and a lovely accent to your needlecraft projects. 10mt. Although ThreadworX products are carefully dyed to be colorfast, environmental issues have eliminated certain chemicals that ensure this process. Therefore it is important to launder any project with dark colors very carefully. We seldom have a problem with our colors running but we cannot guarantee complete colorfastness. Specialty threads must be treated gently! The threads must first be unskeined, put into a bathroom basin 1/2 filled with cold water with 2 tbls. table salt and 2 tbls. vinegar. Soak for 2-3 minutes, remove, blot with towel and let dry. This is recommended for any piece that will require washing. Please Note: HOT WATER and using a STEAM IRON and/or a damp cloth when pressing completed project will reactivate dyes and cause bleeding. If your work has been completed and the dyes have bled in washing then you must soak the piece in ICE WATER until the color starts to bleed out. Remove from the water and run an ice cube over the problem area and then place back in fresh ice water to soak again. Repeat this process until the problem area is clear of dye. This may take continued effort, possibly over a few days, but it does work!

Expected restocking from Friday 30 September, 2022.



ThreadworX Hand Overdyed Metallic #4 - 410031 - China Blue

da: ThreadworX



Modello: FILTWX-K4-410031

Hand Overdyed Metallic very fine braid (#4): Whether you want to create sparkling water, a shiny sun or add a little glitz and glamour, you'll love the effects of this metallic 1-ply braid artisan dyed from ThreadworX from Kreinik #4 very fine braid. The flat fiber adds a rich sheen and a lovely accent to your needlecraft projects. 10mt. Although ThreadworX products are carefully dyed to be colorfast, environmental issues have eliminated certain chemicals that ensure this process. Therefore it is important to launder any project with dark colors very carefully. We seldom have a problem with our colors running but we cannot guarantee complete colorfastness. Specialty threads must be treated gently! The threads must first be unskeined, put into a bathroom basin 1/2 filled with cold water with 2 tbls. table salt and 2 tbls. vinegar. Soak for 2-3 minutes, remove, blot with towel and let dry. This is recommended for any piece that will require washing. Please Note: HOT WATER and using a STEAM IRON and/or a damp cloth when pressing completed project will reactivate dyes and cause bleeding. If your work has been completed and the dyes have bled in washing then you must soak the piece in ICE WATER until the color starts to bleed out. Remove from the water and run an ice cube over the problem area and then place back in fresh ice water to soak again. Repeat this process until the problem area is clear of dye. This may take continued effort, possibly over a few days, but it does work!

Expected restocking from Friday 30 September, 2022.



ThreadworX Hand Overdyed Metallic #4 - 410791 - Antique Rose

da: ThreadworX



Modello: FILTWX-K4-410791

Hand Overdyed Metallic very fine braid (#4): Whether you want to create sparkling water, a shiny sun or add a little glitz and glamour, you'll love the effects of this metallic 1-ply braid artisan dyed from ThreadworX from Kreinik #4 very fine braid. The flat fiber adds a rich sheen and a lovely accent to your needlecraft projects. 10mt. Although ThreadworX products are carefully dyed to be colorfast, environmental issues have eliminated certain chemicals that ensure this process. Therefore it is important to launder any project with dark colors very carefully. We seldom have a problem with our colors running but we cannot guarantee complete colorfastness. Specialty threads must be treated gently! The threads must first be unskeined, put into a bathroom basin 1/2 filled with cold water with 2 tbls. table salt and 2 tbls. vinegar. Soak for 2-3 minutes, remove, blot with towel and let dry. This is recommended for any piece that will require washing. Please Note: HOT WATER and using a STEAM IRON and/or a damp cloth when pressing completed project will reactivate dyes and cause bleeding. If your work has been completed and the dyes have bled in washing then you must soak the piece in ICE WATER until the color starts to bleed out. Remove from the water and run an ice cube over the problem area and then place back in fresh ice water to soak again. Repeat this process until the problem area is clear of dye. This may take continued effort, possibly over a few days, but it does work!

Expected restocking from Friday 30 September, 2022.



ThreadworX Hand Overdyed Metallic #4 - 410771 - Stage Coach

da: ThreadworX



Modello: FILTWX-K4-410771

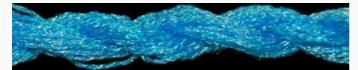
Hand Overdyed Metallic very fine braid (#4): Whether you want to create sparkling water, a shiny sun or add a little glitz and glamour, you'll love the effects of this metallic 1-ply braid artisan dyed from ThreadworX from Kreinik #4 very fine braid. The flat fiber adds a rich sheen and a lovely accent to your needlecraft projects. 10mt. Although ThreadworX products are carefully dyed to be colorfast, environmental issues have eliminated certain chemicals that ensure this process. Therefore it is important to launder any project with dark colors very carefully. We seldom have a problem with our colors running but we cannot guarantee complete colorfastness. Specialty threads must be treated gently! The threads must first be unskeined, put into a bathroom basin 1/2 filled with cold water with 2 tbls. table salt and 2 tbls. vinegar. Soak for 2-3 minutes, remove, blot with towel and let dry. This is recommended for any piece that will require washing. Please Note: HOT WATER and using a STEAM IRON and/or a damp cloth when pressing completed project will reactivate dyes and cause bleeding. If your work has been completed and the dyes have bled in washing then you must soak the piece in ICE WATER until the color starts to bleed out. Remove from the water and run an ice cube over the problem area and then place back in fresh ice water to soak again. Repeat this process until the problem area is clear of dye. This may take continued effort, possibly over a few days, but it does work!

Expected restocking from Friday 30 September, 2022.



ThreadworX Hand Overdyed Metallic #4 - 410541 Victorian Blue

da: ThreadworX



Modello: FILTWX-K4-410541

Hand Overdyed Metallic very fine braid (#4): Whether you want to create sparkling water, a shiny sun or add a little glitz and glamour, you'll love the effects of this metallic 1-ply braid artisan dyed from ThreadworX from Kreinik #4 very fine braid. The flat fiber adds a rich sheen and a lovely accent to your needlecraft projects. 10mt. Although ThreadworX products are carefully dyed to be colorfast, environmental issues have eliminated certain chemicals that ensure this process. Therefore it is important to launder any project with dark colors very carefully. We seldom have a problem with our colors running but we cannot guarantee complete colorfastness. Specialty threads must be treated gently! The threads must first be unskeined, put into a bathroom basin 1/2 filled with cold water with 2 tbls. table salt and 2 tbls. vinegar. Soak for 2-3 minutes, remove, blot with towel and let dry. This is recommended for any piece that will require washing. Please Note: HOT WATER and using a STEAM IRON and/or a damp cloth when pressing completed project will reactivate dyes and cause bleeding. If your work has been completed and the dyes have bled in washing then you must soak the piece in ICE WATER until the color starts to bleed out. Remove from the water and run an ice cube over the problem area and then place back in fresh ice water to soak again. Repeat this process until the problem area is clear of dye. This may take continued effort, possibly over a few days, but it does work!

Expected restocking from Friday 30 September,



ThreadworX Hand Overdyed Metallic #4 - 410781 - Golden Pink

da: ThreadworX



Modello: FILTWX-K4-410781

Hand Overdyed Metallic very fine braid (#4): Whether you want to create sparkling water, a shiny sun or add a little glitz and glamour, you'll love the effects of this metallic 1-ply braid artisan dyed from ThreadworX from Kreinik #4 very fine braid. The flat fiber adds a rich sheen and a lovely accent to your needlecraft projects. 10mt. Although ThreadworX products are carefully dyed to be colorfast, environmental issues have eliminated certain chemicals that ensure this process. Therefore it is important to launder any project with dark colors very carefully. We seldom have a problem with our colors running but we cannot guarantee complete colorfastness. Specialty threads must be treated gently! The threads must first be unskeined, put into a bathroom basin 1/2 filled with cold water with 2 tbls. table salt and 2 tbls. vinegar. Soak for 2-3 minutes, remove, blot with towel and let dry. This is recommended for any piece that will require washing. Please Note: HOT WATER and using a STEAM IRON and/or a damp cloth when pressing completed project will reactivate dyes and cause bleeding. If your work has been completed and the dyes have bled in washing then you must soak the piece in ICE WATER until the color starts to bleed out. Remove from the water and run an ice cube over the problem area and then place back in fresh ice water to soak again. Repeat this process until the problem area is clear of dye. This may take continued effort, possibly over a few days, but it does work!

Expected restocking from Friday 30 September, 2022.



ThreadworX Hand Overdyed Metallic #4 - 410180 Cinderella's Gown

da: ThreadworX



Modello: FILTWX-K4-410180


Hand Overdyed Metallic very fine braid (#4): Whether you want to create sparkling water, a shiny sun or add a little glitz and glamour, you'll love the effects of this metallic 1-ply braid artisan dyed from ThreadworX from Kreinik #4 very fine braid. The flat fiber adds a rich sheen and a lovely accent to your needlecraft projects. 10mt. Although ThreadworX products are carefully dyed to be colorfast, environmental issues have eliminated certain chemicals that ensure this process. Therefore it is important to launder any project with dark colors very carefully. We seldom have a problem with our colors running but we cannot guarantee complete colorfastness. Specialty threads must be treated gently! The threads must first be unskeined, put into a bathroom basin 1/2 filled with cold water with 2 tbls. table salt and 2 tbls. vinegar. Soak for 2-3 minutes, remove, blot with towel and let dry. This is recommended for any piece that will require washing. Please Note: HOT WATER and using a STEAM IRON and/or a damp cloth when pressing completed project will reactivate dyes and cause bleeding. If your work has been completed and the dyes have bled in washing then you must soak the piece in ICE WATER until the color starts to bleed out. Remove from the water and run an ice cube over the problem area and then place back in fresh ice water to soak again. Repeat this process until the problem area is clear of dye. This may take continued effort, possibly over a few days, but it does work!

Expected restocking from Friday 30 September, 2022.



ThreadworX Hand Overdyed Metallic #4 - 410480 Enchanted Forest

da: ThreadworX



Modello: FILTWX-K4-410480

Hand Overdyed Metallic very fine braid (#4): Whether you want to create sparkling water, a shiny sun or add a little glitz and glamour, you'll love the effects of this metallic 1-ply braid artisan dyed from ThreadworX from Kreinik #4 very fine braid. The flat fiber adds a rich sheen and a lovely accent to your needlecraft projects. 10mt. Although ThreadworX products are carefully dyed to be colorfast, environmental issues have eliminated certain chemicals that ensure this process. Therefore it is important to launder any project with dark colors very carefully. We seldom have a problem with our colors running but we cannot guarantee complete colorfastness. Specialty threads must be treated gently! The threads must first be unskeined, put into a bathroom basin 1/2 filled with cold water with 2 tbls. table salt and 2 tbls. vinegar. Soak for 2-3 minutes, remove, blot with towel and let dry. This is recommended for any piece that will require washing. Please Note: HOT WATER and using a STEAM IRON and/or a damp cloth when pressing completed project will reactivate dyes and cause bleeding. If your work has been completed and the dyes have bled in washing then you must soak the piece in ICE WATER until the color starts to bleed out. Remove from the water and run an ice cube over the problem area and then place back in fresh ice water to soak again. Repeat this process until the problem area is clear of dye. This may take continued effort, possibly over a few days, but it does work!

Expected restocking from Friday 30 September, 2022.



ThreadworX Hand Overdyed Metallic #4 - 410783 Fairy Godmother

da: ThreadworX



Modello: FILTWX-K4-410783


Hand Overdyed Metallic very fine braid (#4): Whether you want to create sparkling water, a shiny sun or add a little glitz and glamour, you'll love the effects of this metallic 1-ply braid artisan dyed from ThreadworX from Kreinik #4 very fine braid. The flat fiber adds a rich sheen and a lovely accent to your needlecraft projects. 10mt. Although ThreadworX products are carefully dyed to be colorfast, environmental issues have eliminated certain chemicals that ensure this process. Therefore it is important to launder any project with dark colors very carefully. We seldom have a problem with our colors running but we cannot guarantee complete colorfastness. Specialty threads must be treated gently! The threads must first be unskeined, put into a bathroom basin 1/2 filled with cold water with 2 tbls. table salt and 2 tbls. vinegar. Soak for 2-3 minutes, remove, blot with towel and let dry. This is recommended for any piece that will require washing. Please Note: HOT WATER and using a STEAM IRON and/or a damp cloth when pressing completed project will reactivate dyes and cause bleeding. If your work has been completed and the dyes have bled in washing then you must soak the piece in ICE WATER until the color starts to bleed out. Remove from the water and run an ice cube over the problem area and then place back in fresh ice water to soak again. Repeat this process until the problem area is clear of dye. This may take continued effort, possibly over a few days, but it does work!

Expected restocking from Friday 30 September, 2022.



ThreadworX Hand Overdyed Metallic #4 - 410813 - Frog Prince

da: ThreadworX



Modello: FILTWX-K4-410813

Hand Overdyed Metallic very fine braid (#4): Whether you want to create sparkling water, a shiny sun or add a little glitz and glamour, you'll love the effects of this metallic 1-ply braid artisan dyed from ThreadworX from Kreinik #4 very fine braid. The flat fiber adds a rich sheen and a lovely accent to your needlecraft projects. 10mt. Although ThreadworX products are carefully dyed to be colorfast, environmental issues have eliminated certain chemicals that ensure this process. Therefore it is important to launder any project with dark colors very carefully. We seldom have a problem with our colors running but we cannot guarantee complete colorfastness. Specialty threads must be treated gently! The threads must first be unskeined, put into a bathroom basin 1/2 filled with cold water with 2 tbls. table salt and 2 tbls. vinegar. Soak for 2-3 minutes, remove, blot with towel and let dry. This is recommended for any piece that will require washing. Please Note: HOT WATER and using a STEAM IRON and/or a damp cloth when pressing completed project will reactivate dyes and cause bleeding. If your work has been completed and the dyes have bled in washing then you must soak the piece in ICE WATER until the color starts to bleed out. Remove from the water and run an ice cube over the problem area and then place back in fresh ice water to soak again. Repeat this process until the problem area is clear of dye. This may take continued effort, possibly over a few days, but it does work!

Expected restocking from Friday 30 September,



ThreadworX Hand Overdyed Metallic #4 - 410890 - Poison Apple

da: ThreadworX



Modello: FILTWX-K4-410890


Hand Overdyed Metallic very fine braid (#4): Whether you want to create sparkling water, a shiny sun or add a little glitz and glamour, you'll love the effects of this metallic 1-ply braid artisan dyed from ThreadworX from Kreinik #4 very fine braid. The flat fiber adds a rich sheen and a lovely accent to your needlecraft projects. 10mt. Although ThreadworX products are carefully dyed to be colorfast, environmental issues have eliminated certain chemicals that ensure this process. Therefore it is important to launder any project with dark colors very carefully. We seldom have a problem with our colors running but we cannot guarantee complete colorfastness. Specialty threads must be treated gently! The threads must first be unskeined, put into a bathroom basin 1/2 filled with cold water with 2 tbls. table salt and 2 tbls. vinegar. Soak for 2-3 minutes, remove, blot with towel and let dry. This is recommended for any piece that will require washing. Please Note: HOT WATER and using a STEAM IRON and/or a damp cloth when pressing completed project will reactivate dyes and cause bleeding. If your work has been completed and the dyes have bled in washing then you must soak the piece in ICE WATER until the color starts to bleed out. Remove from the water and run an ice cube over the problem area and then place back in fresh ice water to soak again. Repeat this process until the problem area is clear of dye. This may take continued effort, possibly over a few days, but it does work!

Expected restocking from Friday 30 September, 2022.



ThreadworX Hand Overdyed Metallic #4 - 411452 - Tarzan Brown

da: ThreadworX



Modello: FILTWX-K4-411452

Hand Overdyed Metallic very fine braid (#4): Whether you want to create sparkling water, a shiny sun or add a little glitz and glamour, you'll love the effects of this metallic 1-ply braid artisan dyed from ThreadworX from Kreinik #4 very fine braid. The flat fiber adds a rich sheen and a lovely accent to your needlecraft projects. 10mt. Although ThreadworX products are carefully dyed to be colorfast, environmental issues have eliminated certain chemicals that ensure this process. Therefore it is important to launder any project with dark colors very carefully. We seldom have a problem with our colors running but we cannot guarantee complete colorfastness. Specialty threads must be treated gently! The threads must first be unskeined, put into a bathroom basin 1/2 filled with cold water with 2 tbls. table salt and 2 tbls. vinegar. Soak for 2-3 minutes, remove, blot with towel and let dry. This is recommended for any piece that will require washing. Please Note: HOT WATER and using a STEAM IRON and/or a damp cloth when pressing completed project will reactivate dyes and cause bleeding. If your work has been completed and the dyes have bled in washing then you must soak the piece in ICE WATER until the color starts to bleed out. Remove from the water and run an ice cube over the problem area and then place back in fresh ice water to soak again. Repeat this process until the problem area is clear of dye. This may take continued effort, possibly over a few days, but it does work!

Expected restocking from Friday 30 September, 2022.



ThreadworX Hand Overdyed Metallic #4 - 411022 - Pixie Dust

da: ThreadworX



Modello: FILTWX-K4-411022

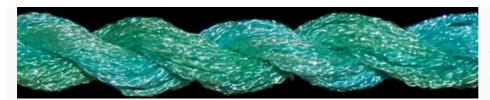
Hand Overdyed Metallic very fine braid (#4): Whether you want to create sparkling water, a shiny sun or add a little glitz and glamour, you'll love the effects of this metallic 1-ply braid artisan dyed from ThreadworX from Kreinik #4 very fine braid. The flat fiber adds a rich sheen and a lovely accent to your needlecraft projects. 10mt. Although ThreadworX products are carefully dyed to be colorfast, environmental issues have eliminated certain chemicals that ensure this process. Therefore it is important to launder any project with dark colors very carefully. We seldom have a problem with our colors running but we cannot guarantee complete colorfastness. Specialty threads must be treated gently! The threads must first be unskeined, put into a bathroom basin 1/2 filled with cold water with 2 tbls. table salt and 2 tbls. vinegar. Soak for 2-3 minutes, remove, blot with towel and let dry. This is recommended for any piece that will require washing. Please Note: HOT WATER and using a STEAM IRON and/or a damp cloth when pressing completed project will reactivate dyes and cause bleeding. If your work has been completed and the dyes have bled in washing then you must soak the piece in ICE WATER until the color starts to bleed out. Remove from the water and run an ice cube over the problem area and then place back in fresh ice water to soak again. Repeat this process until the problem area is clear of dye. This may take continued effort, possibly over a few days, but it does work!

Expected restocking from Friday 30 September, 2022.



ThreadworX Hand Overdyed Metallic #4 - 410090 - Caribbean Surf

da: ThreadworX



Modello: FILTWX-K4-410090

Hand Overdyed Metallic very fine braid (#4): Whether you want to create sparkling water, a shiny sun or add a little glitz and glamour, you'll love the effects of this metallic 1-ply braid artisan dyed from ThreadworX from Kreinik #4 very fine braid. The flat fiber adds a rich sheen and a lovely accent to your needlecraft projects. 10mt.

Although ThreadworX products are carefully dyed to be colorfast, environmental issues have eliminated certain chemicals that ensure this process. Therefore it is important to launder any project with dark colors very carefully. We seldom have a problem with our colors running but we cannot guarantee complete colorfastness. Specialty threads must be treated gently! The threads must first be unskeined, put into a bathroom basin 1/2 filled with cold water with 2 tbls. table salt and 2 tbls. vinegar. Soak for 2-3 minutes, remove, blot with towel and let dry. This is recommended for any piece that will require washing. Please Note: HOT WATER and using a STEAM IRON and/or a damp cloth when pressing completed project will reactivate dyes and cause bleeding. If your work has been completed and the dyes have bled in washing then you must soak the piece in ICE WATER until the color starts to bleed out. Remove from the water and run an ice cube over the problem area and then place back in fresh ice water to soak again. Repeat this process until the problem area is clear of dye. This may take continued effort, possibly over a few days, but it does work!

Expected restocking from Friday 30 September, 2022.

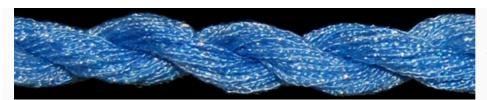
Price: € 8.75

(incl. VAT)



ThreadworX Hand Overdyed Metallic #4 - 410141 - Polar Blue

da: ThreadworX



Modello: FILTWX-K4-410141

Hand Overdyed Metallic very fine braid (#4): Whether you want to create sparkling water, a shiny sun or add a little glitz and glamour, you'll love the effects of this metallic 1-ply braid artisan dyed from ThreadworX from Kreinik #4 very fine braid. The flat fiber adds a rich sheen and a lovely accent to your needlecraft projects. 10mt.

Although ThreadworX products are carefully dyed to be colorfast, environmental issues have eliminated certain chemicals that ensure this process. Therefore it is important to launder any project with dark colors very carefully. We seldom have a problem with our colors running but we cannot guarantee complete colorfastness. Specialty threads must be treated gently! The threads must first be unskeined, put into a bathroom basin 1/2 filled with cold water with 2 tbls. table salt and 2 tbls. vinegar. Soak for 2-3 minutes, remove, blot with towel and let dry. This is recommended for any piece that will require washing. Please Note: HOT WATER and using a STEAM IRON and/or a damp cloth when pressing completed project will reactivate dyes and cause bleeding. If your work has been completed and the dyes have bled in washing then you must soak the piece in ICE WATER until the color starts to bleed out. Remove from the water and run an ice cube over the problem area and then place back in fresh ice water to soak again. Repeat this process until the problem area is clear of dye. This may take continued effort, possibly over a few days, but it does work!

Expected restocking from Friday 30 September, 2022.

Price: € 8.75

(incl. VAT)



ThreadworX Hand Overdyed Metallic #4 - 410151 -Royal Blue



Modello: FILTWX-K4-410151

Hand Overdyed Metallic very fine braid (#4): Whether you want to create sparkling water, a shiny sun or add a little glitz and glamour, you'll love the effects of this metallic 1-ply braid artisan dyed from ThreadworX from Kreinik #4 very fine braid. The flat fiber adds a rich sheen and a lovely accent to your needlecraft projects. 10mt.

Although ThreadworX products are carefully dyed to be colorfast, environmental issues have eliminated certain chemicals that ensure this process. Therefore it is important to launder any project with dark colors very carefully. We seldom have a problem with our colors running but we cannot guarantee complete colorfastness. Specialty threads must be treated gently! The threads must first be unskeined, put into a bathroom basin 1/2 filled with cold water with 2 tbls. table salt and 2 tbls. vinegar. Soak for 2-3 minutes, remove, blot with towel and let dry. This is recommended for any piece that will require washing. Please Note: HOT WATER and using a STEAM IRON and/or a damp cloth when pressing completed project will reactivate dyes and cause bleeding. If your work has been completed and the dyes have bled in washing then you must soak the piece in ICE WATER until the color starts to bleed out. Remove from the water and run an ice cube over the problem area and then place back in fresh ice water to soak again. Repeat this process until the problem area is clear of dye. This may take continued effort, possibly over a few days, but it does work!

Expected restocking from Friday 30 September, 2022.

Price: € 8.75

(incl. VAT)



ThreadworX Hand Overdyed Metallic #4- 410960 - Coral Renaissance

da: ThreadworX



Modello: FILTWX-K4-410960

Hand Overdyed Metallic very fine braid (#4): Whether you want to create sparkling water, a shiny sun or add a little glitz and glamour, you'll love the effects of this metallic 1-ply braid artisan dyed from ThreadworX from Kreinik #4 very fine braid. The flat fiber adds a rich sheen and a lovely accent to your needlecraft projects. 10mt. Although ThreadworX products are carefully dyed to be colorfast, environmental issues have eliminated certain chemicals that ensure this process. Therefore it is important to launder any project with dark colors very carefully. We seldom have a problem with our colors running but we cannot guarantee complete colorfastness. Specialty threads must be treated gently! The threads must first be unskeined, put into a bathroom basin 1/2 filled with cold water with 2 tbls. table salt and 2 tbls. vinegar. Soak for 2-3 minutes, remove, blot with towel and let dry. This is recommended for any piece that will require washing. Please Note: HOT WATER and using a STEAM IRON and/or a damp cloth when pressing completed project will reactivate dyes and cause bleeding. If your work has been completed and the dyes have bled in washing then you must soak the piece in ICE WATER until the color starts to bleed out. Remove from the water and run an ice cube over the problem area and then place back in fresh ice water to soak again. Repeat this process until the problem area is clear of dye. This may take continued effort, possibly over a few days, but it does work!

Expected restocking from Friday 30 September, 2022.



ThreadworX Hand Overdyed Metallic #4 - 411000 - Hawaiian Hot Pin

da: ThreadworX



Modello: FILTWX-K4-411000

Hand Overdyed Metallic very fine braid (#4): Whether you want to create sparkling water, a shiny sun or add a little glitz and glamour, you'll love the effects of this metallic 1-ply braid artisan dyed from ThreadworX from Kreinik #4 very fine braid. The flat fiber adds a rich sheen and a lovely accent to your needlecraft projects. 10mt. Although ThreadworX products are carefully dyed to be colorfast, environmental issues have eliminated certain chemicals that ensure this process. Therefore it is important to launder any project with dark colors very carefully. We seldom have a problem with our colors running but we cannot guarantee complete colorfastness. Specialty threads must be treated gently! The threads must first be unskeined, put into a bathroom basin 1/2 filled with cold water with 2 tbls. table salt and 2 tbls. vinegar. Soak for 2-3 minutes, remove, blot with towel and let dry. This is recommended for any piece that will require washing. Please Note: HOT WATER and using a STEAM IRON and/or a damp cloth when pressing completed project will reactivate dyes and cause bleeding. If your work has been completed and the dyes have bled in washing then you must soak the piece in ICE WATER until the color starts to bleed out. Remove from the water and run an ice cube over the problem area and then place back in fresh ice water to soak again. Repeat this process until the problem area is clear of dye. This may take continued effort, possibly over a few days, but it does work!

Expected restocking from Friday 30 September, 2022.



ThreadworX Hand Overdyed Metallic #4 - 41129 - Plum Merlot

da: ThreadworX



Modello: FILTWX-K4-41129

Hand Overdyed Metallic very fine braid (#4): Whether you want to create sparkling water, a shiny sun or add a little glitz and glamour, you'll love the effects of this metallic 1-ply braid artisan dyed from ThreadworX from Kreinik #4 very fine braid. The flat fiber adds a rich sheen and a lovely accent to your needlecraft projects. 10mt. Although ThreadworX products are carefully dyed to be colorfast, environmental issues have eliminated certain chemicals that ensure this process. Therefore it is important to launder any project with dark colors very carefully. We seldom have a problem with our colors running but we cannot guarantee complete colorfastness. Specialty threads must be treated gently! The threads must first be unskeined, put into a bathroom basin 1/2 filled with cold water with 2 tbls. table salt and 2 tbls. vinegar. Soak for 2-3 minutes, remove, blot with towel and let dry. This is recommended for any piece that will require washing. Please Note: HOT WATER and using a STEAM IRON and/or a damp cloth when pressing completed project will reactivate dyes and cause bleeding. If your work has been completed and the dyes have bled in washing then you must soak the piece in ICE WATER until the color starts to bleed out. Remove from the water and run an ice cube over the problem area and then place back in fresh ice water to soak again. Repeat this process until the problem area is clear of dye. This may take continued effort, possibly over a few days, but it does work!

Expected restocking from Friday 30 September,