

ThreadworX Hand Overdyed Metallic #8 - 71015 - Ice Blue

da: ThreadworX



Modello: FILTWX-K8-71015

Hand Overdyed Metallic fine braid (#8): Make your needlecraft projects shine with these high-quality 1-ply metallic threads artisan dyed from ThreadworX from Kreinik #4 very fine braid! They're strong, soft and lustrous ... and they won't unravel! Perfect for adding textured, dimensional effects to your projects.

Although ThreadworX products are carefully dyed to be colorfast, environmental issues have eliminated certain chemicals that ensure this process. Therefore it is important to launder any project with dark colors very carefully. We seldom have a problem with our colors running but we cannot guarantee complete colorfastness. Specialty threads must be treated gently! The threads must first be unskeined, put into a bathroom basin 1/2 filled with cold water with 2 tbls. table salt and 2 tbls. vinegar. Soak for 2-3 minutes, remove, blot with towel and let dry. This is recommended for any piece that will require washing. Please Note: HOT WATER and using a STEAM IRON and/or a damp cloth when pressing completed project will reactivate dyes and cause bleeding. If your work has been completed and the dyes have bled in washing then you must soak the piece in ICE WATER until the color starts to bleed out. Remove from the water and run an ice cube over the problem area and then place back in fresh ice water to soak again. Repeat this process until the problem area is clear of dye. This may take continued effort, possibly over a few days, but it does work!

Expected restocking from Friday 30 September, 2022.



ThreadworX Hand Overdyed Metallic #8 - 71018 - Baby Blue Eyes

da: ThreadworX



Modello: FILTWX-K8-71018

Hand Overdyed Metallic fine braid (#8): Make your needlecraft projects shine with these high-quality 1-ply metallic threads artisan dyed from ThreadworX from Kreinik #4 very fine braid! They're strong, soft and lustrous ... and they won't unravel! Perfect for adding textured, dimensional effects to your projects.

Although ThreadworX products are carefully dyed to be colorfast, environmental issues have eliminated certain chemicals that ensure this process. Therefore it is important to launder any project with dark colors very carefully. We seldom have a problem with our colors running but we cannot guarantee complete colorfastness. Specialty threads must be treated gently! The threads must first be unskeined, put into a bathroom basin 1/2 filled with cold water with 2 tbls. table salt and 2 tbls. vinegar. Soak for 2-3 minutes, remove, blot with towel and let dry. This is recommended for any piece that will require washing. Please Note: HOT WATER and using a STEAM IRON and/or a damp cloth when pressing completed project will reactivate dyes and cause bleeding. If your work has been completed and the dyes have bled in washing then you must soak the piece in ICE WATER until the color starts to bleed out. Remove from the water and run an ice cube over the problem area and then place back in fresh ice water to soak again. Repeat this process until the problem area is clear of dye. This may take continued effort, possibly over a few days, but it does work!

Expected restocking from Friday 30 September, 2022.



ThreadworX Hand Overdyed Metallic #8 - 710360 - Dead Moss

da: ThreadworX



Modello: FILTWX-K8-710360

Hand Overdyed Metallic fine braid (#8): Make your needlecraft projects shine with these high-quality 1-ply metallic threads artisan dyed from ThreadworX from Kreinik #4 very fine braid! They're strong, soft and lustrous ... and they won't unravel! Perfect for adding textured, dimensional effects to your projects.

Although ThreadworX products are carefully dyed to be colorfast, environmental issues have eliminated certain chemicals that ensure this process. Therefore it is important to launder any project with dark colors very carefully. We seldom have a problem with our colors running but we cannot guarantee complete colorfastness. Specialty threads must be treated gently! The threads must first be unskeined, put into a bathroom basin 1/2 filled with cold water with 2 tbls. table salt and 2 tbls. vinegar. Soak for 2-3 minutes, remove, blot with towel and let dry. This is recommended for any piece that will require washing. Please Note: HOT WATER and using a STEAM IRON and/or a damp cloth when pressing completed project will reactivate dyes and cause bleeding. If your work has been completed and the dyes have bled in washing then you must soak the piece in ICE WATER until the color starts to bleed out. Remove from the water and run an ice cube over the problem area and then place back in fresh ice water to soak again. Repeat this process until the problem area is clear of dye. This may take continued effort, possibly over a few days, but it does work!

Expected restocking from Friday 30 September, 2022.



ThreadworX Hand Overdyed Metallic #8 - 71037 - Tiger Butter

da: ThreadworX



Modello: FILTWX-K8-71037

Hand Overdyed Metallic fine braid (#8): Make your needlecraft projects shine with these high-quality 1-ply metallic threads artisan dyed from ThreadworX from Kreinik #4 very fine braid! They're strong, soft and lustrous ... and they won't unravel! Perfect for adding textured, dimensional effects to your projects.

Although ThreadworX products are carefully dyed to be colorfast, environmental issues have eliminated certain chemicals that ensure this process. Therefore it is important to launder any project with dark colors very carefully. We seldom have a problem with our colors running but we cannot guarantee complete colorfastness. Specialty threads must be treated gently! The threads must first be unskeined, put into a bathroom basin 1/2 filled with cold water with 2 tbls. table salt and 2 tbls. vinegar. Soak for 2-3 minutes, remove, blot with towel and let dry. This is recommended for any piece that will require washing. Please Note: HOT WATER and using a STEAM IRON and/or a damp cloth when pressing completed project will reactivate dyes and cause bleeding. If your work has been completed and the dyes have bled in washing then you must soak the piece in ICE WATER until the color starts to bleed out. Remove from the water and run an ice cube over the problem area and then place back in fresh ice water to soak again. Repeat this process until the problem area is clear of dye. This may take continued effort, possibly over a few days, but it does work!

Expected restocking from Friday 30 September, 2022.



ThreadworX Hand Overdyed Metallic #8 - 71043 - Fantasy Island

da: ThreadworX



Modello: FILTWX-K8-71043

Hand Overdyed Metallic fine braid (#8): Make your needlecraft projects shine with these high-quality 1-ply metallic threads artisan dyed from ThreadworX from Kreinik #4 very fine braid! They're strong, soft and lustrous ... and they won't unravel! Perfect for adding textured, dimensional effects to your projects.

Although ThreadworX products are carefully dyed to be colorfast, environmental issues have eliminated certain chemicals that ensure this process. Therefore it is important to launder any project with dark colors very carefully. We seldom have a problem with our colors running but we cannot guarantee complete colorfastness. Specialty threads must be treated gently! The threads must first be unskeined, put into a bathroom basin 1/2 filled with cold water with 2 tbls. table salt and 2 tbls. vinegar. Soak for 2-3 minutes, remove, blot with towel and let dry. This is recommended for any piece that will require washing. Please Note: HOT WATER and using a STEAM IRON and/or a damp cloth when pressing completed project will reactivate dyes and cause bleeding. If your work has been completed and the dyes have bled in washing then you must soak the piece in ICE WATER until the color starts to bleed out. Remove from the water and run an ice cube over the problem area and then place back in fresh ice water to soak again. Repeat this process until the problem area is clear of dye. This may take continued effort, possibly over a few days, but it does work!

Expected restocking from Friday 30 September, 2022.



ThreadworX Hand Overdyed Metallic #8 - 71049 - Parrot Bay

da: ThreadworX



Modello: FILTWX-K8-71049

Hand Overdyed Metallic fine braid (#8): Make your needlecraft projects shine with these high-quality 1-ply metallic threads artisan dyed from ThreadworX from Kreinik #4 very fine braid! They're strong, soft and lustrous ... and they won't unravel! Perfect for adding textured, dimensional effects to your projects.

Although ThreadworX products are carefully dyed to be colorfast, environmental issues have eliminated certain chemicals that ensure this process. Therefore it is important to launder any project with dark colors very carefully. We seldom have a problem with our colors running but we cannot guarantee complete colorfastness. Specialty threads must be treated gently! The threads must first be unskeined, put into a bathroom basin 1/2 filled with cold water with 2 tbls. table salt and 2 tbls. vinegar. Soak for 2-3 minutes, remove, blot with towel and let dry. This is recommended for any piece that will require washing. Please Note: HOT WATER and using a STEAM IRON and/or a damp cloth when pressing completed project will reactivate dyes and cause bleeding. If your work has been completed and the dyes have bled in washing then you must soak the piece in ICE WATER until the color starts to bleed out. Remove from the water and run an ice cube over the problem area and then place back in fresh ice water to soak again. Repeat this process until the problem area is clear of dye. This may take continued effort, possibly over a few days, but it does work!

Expected restocking from Friday 30 September, 2022.



ThreadworX Hand Overdyed Metallic #8 - 710490 - Sky Green

da: ThreadworX



Modello: FILTWX-K8-710490

Hand Overdyed Metallic fine braid (#8): Make your needlecraft projects shine with these high-quality 1-ply metallic threads artisan dyed from ThreadworX from Kreinik #4 very fine braid! They're strong, soft and lustrous ... and they won't unravel! Perfect for adding textured, dimensional effects to your projects. 10mt. Although ThreadworX products are carefully dyed to be colorfast, environmental issues have eliminated certain chemicals that ensure this process. Therefore it is important to launder any project with dark colors very carefully. We seldom have a problem with our colors running but we cannot guarantee complete colorfastness. Specialty threads must be treated gently! The threads must first be unskeined, put into a bathroom basin 1/2 filled with cold water with 2 tbls. table salt and 2 tbls. vinegar. Soak for 2-3 minutes, remove, blot with towel and let dry. This is recommended for any piece that will require washing. Please Note: HOT WATER and using a STEAM IRON and/or a damp cloth when pressing completed project will reactivate dyes and cause bleeding. If your work has been completed and the dyes have bled in washing then you must soak the piece in ICE WATER until the color starts to bleed out. Remove from the water and run an ice cube over the problem area and then place back in fresh ice water to soak again. Repeat this process until the problem area is clear of dye. This may take continued effort, possibly over a few

Expected restocking from Friday 30 September, 2022.

Price: € 8.75 (incl. VAT)

days, but it does work!



ThreadworX Hand Overdyed Metallic #8 - 71053 - Dreamscape

da: ThreadworX



Modello: FILTWX-K8-71053

Hand Overdyed Metallic fine braid (#8): Make your needlecraft projects shine with these high-quality 1-ply metallic threads artisan dyed from ThreadworX from Kreinik #4 very fine braid! They're strong, soft and lustrous ... and they won't unravel! Perfect for adding textured, dimensional effects to your projects.

Although ThreadworX products are carefully dyed to be colorfast, environmental issues have eliminated certain chemicals that ensure this process. Therefore it is important to launder any project with dark colors very carefully. We seldom have a problem with our colors running but we cannot guarantee complete colorfastness. Specialty threads must be treated gently! The threads must first be unskeined, put into a bathroom basin 1/2 filled with cold water with 2 tbls. table salt and 2 tbls. vinegar. Soak for 2-3 minutes, remove, blot with towel and let dry. This is recommended for any piece that will require washing. Please Note: HOT WATER and using a STEAM IRON and/or a damp cloth when pressing completed project will reactivate dyes and cause bleeding. If your work has been completed and the dyes have bled in washing then you must soak the piece in ICE WATER until the color starts to bleed out. Remove from the water and run an ice cube over the problem area and then place back in fresh ice water to soak again. Repeat this process until the problem area is clear of dye. This may take continued effort, possibly over a few days, but it does work!

Expected restocking from Friday 30 September, 2022.



ThreadworX Hand Overdyed Metallic #8 - 710540 - Bora Bora

da: ThreadworX



Modello: FILTWX-K8-710540

Hand Overdyed Metallic fine braid (#8): Make your needlecraft projects shine with these high-quality 1-ply metallic threads artisan dyed from ThreadworX from Kreinik #4 very fine braid! They're strong, soft and lustrous ... and they won't unravel! Perfect for adding textured, dimensional effects to your projects.

Although ThreadworX products are carefully dyed to be colorfast, environmental issues have eliminated certain chemicals that ensure this process. Therefore it is important to launder any project with dark colors very carefully. We seldom have a problem with our colors running but we cannot guarantee complete colorfastness. Specialty threads must be treated gently! The threads must first be unskeined, put into a bathroom basin 1/2 filled with cold water with 2 tbls. table salt and 2 tbls. vinegar. Soak for 2-3 minutes, remove, blot with towel and let dry. This is recommended for any piece that will require washing. Please Note: HOT WATER and using a STEAM IRON and/or a damp cloth when pressing completed project will reactivate dyes and cause bleeding. If your work has been completed and the dyes have bled in washing then you must soak the piece in ICE WATER until the color starts to bleed out. Remove from the water and run an ice cube over the problem area and then place back in fresh ice water to soak again. Repeat this process until the problem area is clear of dye. This may take continued effort, possibly over a few days, but it does work!

Expected restocking from Friday 30 September, 2022.



ThreadworX Hand Overdyed Metallic #8 - 71055 - Summer Skies

da: ThreadworX



Modello: FILTWX-K8-71055

Hand Overdyed Metallic fine braid (#8): Make your needlecraft projects shine with these high-quality 1-ply metallic threads artisan dyed from ThreadworX from Kreinik #4 very fine braid! They're strong, soft and lustrous ... and they won't unravel! Perfect for adding textured, dimensional effects to your projects.

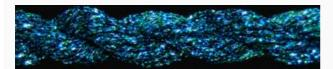
Although ThreadworX products are carefully dyed to be colorfast, environmental issues have eliminated certain chemicals that ensure this process. Therefore it is important to launder any project with dark colors very carefully. We seldom have a problem with our colors running but we cannot guarantee complete colorfastness. Specialty threads must be treated gently! The threads must first be unskeined, put into a bathroom basin 1/2 filled with cold water with 2 tbls. table salt and 2 tbls. vinegar. Soak for 2-3 minutes, remove, blot with towel and let dry. This is recommended for any piece that will require washing. Please Note: HOT WATER and using a STEAM IRON and/or a damp cloth when pressing completed project will reactivate dyes and cause bleeding. If your work has been completed and the dyes have bled in washing then you must soak the piece in ICE WATER until the color starts to bleed out. Remove from the water and run an ice cube over the problem area and then place back in fresh ice water to soak again. Repeat this process until the problem area is clear of dye. This may take continued effort, possibly over a few days, but it does work!

Expected restocking from Friday 30 September, 2022.



ThreadworX Hand Overdyed Metallic #8 - 710560 - Tahiti

da: ThreadworX



Modello: FILTWX-K8-710560

Hand Overdyed Metallic fine braid (#8): Make your needlecraft projects shine with these high-quality 1-ply metallic threads artisan dyed from ThreadworX from Kreinik #4 very fine braid! They're strong, soft and lustrous ... and they won't unravel! Perfect for adding textured, dimensional effects to your projects.


Although ThreadworX products are carefully dyed to be colorfast, environmental issues have eliminated certain chemicals that ensure this process. Therefore it is important to launder any project with dark colors very carefully. We seldom have a problem with our colors running but we cannot guarantee complete colorfastness. Specialty threads must be treated gently! The threads must first be unskeined, put into a bathroom basin 1/2 filled with cold water with 2 tbls. table salt and 2 tbls. vinegar. Soak for 2-3 minutes, remove, blot with towel and let dry. This is recommended for any piece that will require washing. Please Note: HOT WATER and using a STEAM IRON and/or a damp cloth when pressing completed project will reactivate dyes and cause bleeding. If your work has been completed and the dyes have bled in washing then you must soak the piece in ICE WATER until the color starts to bleed out. Remove from the water and run an ice cube over the problem area and then place back in fresh ice water to soak again. Repeat this process until the problem area is clear of dye. This may take continued effort, possibly over a few days, but it does work!

Expected restocking from Friday 30 September, 2022.



ThreadworX Hand Overdyed Metallic #8 - 71057 - Monterey Bay

da: ThreadworX



Modello: FILTWX-K8-71057

Hand Overdyed Metallic fine braid (#8): Make your needlecraft projects shine with these high-quality 1-ply metallic threads artisan dyed from ThreadworX from Kreinik #4 very fine braid! They're strong, soft and lustrous ... and they won't unravel! Perfect for adding textured, dimensional effects to your projects.

Although ThreadworX products are carefully dyed to be colorfast, environmental issues have eliminated certain chemicals that ensure this process. Therefore it is important to launder any project with dark colors very carefully. We seldom have a problem with our colors running but we cannot guarantee complete colorfastness. Specialty threads must be treated gently! The threads must first be unskeined, put into a bathroom basin 1/2 filled with cold water with 2 tbls. table salt and 2 tbls. vinegar. Soak for 2-3 minutes, remove, blot with towel and let dry. This is recommended for any piece that will require washing. Please Note: HOT WATER and using a STEAM IRON and/or a damp cloth when pressing completed project will reactivate dyes and cause bleeding. If your work has been completed and the dyes have bled in washing then you must soak the piece in ICE WATER until the color starts to bleed out. Remove from the water and run an ice cube over the problem area and then place back in fresh ice water to soak again. Repeat this process until the problem area is clear of dye. This may take continued effort, possibly over a few days, but it does work!

Expected restocking from Friday 30 September, 2022.



ThreadworX Hand Overdyed Metallic #8 - 71062 - Pastel Sunset

da: ThreadworX



Modello: FILTWX-K8-71062

Hand Overdyed Metallic fine braid (#8): Make your needlecraft projects shine with these high-quality 1-ply metallic threads artisan dyed from ThreadworX from Kreinik #4 very fine braid! They're strong, soft and lustrous ... and they won't unravel! Perfect for adding textured, dimensional effects to your projects.

Although ThreadworX products are carefully dyed to be colorfast, environmental issues have eliminated certain chemicals that ensure this process. Therefore it is important to launder any project with dark colors very carefully. We seldom have a problem with our colors running but we cannot guarantee complete colorfastness. Specialty threads must be treated gently! The threads must first be unskeined, put into a bathroom basin 1/2 filled with cold water with 2 tbls. table salt and 2 tbls. vinegar. Soak for 2-3 minutes, remove, blot with towel and let dry. This is recommended for any piece that will require washing. Please Note: HOT WATER and using a STEAM IRON and/or a damp cloth when pressing completed project will reactivate dyes and cause bleeding. If your work has been completed and the dyes have bled in washing then you must soak the piece in ICE WATER until the color starts to bleed out. Remove from the water and run an ice cube over the problem area and then place back in fresh ice water to soak again. Repeat this process until the problem area is clear of dye. This may take continued effort, possibly over a few days, but it does work!

Expected restocking from Friday 30 September, 2022.



ThreadworX Hand Overdyed Metallic #8 - 71069 - Spanish Olives

da: ThreadworX



Modello: FILTWX-K8-71069

Hand Overdyed Metallic fine braid (#8): Make your needlecraft projects shine with these high-quality 1-ply metallic threads artisan dyed from ThreadworX from Kreinik #4 very fine braid! They're strong, soft and lustrous ... and they won't unravel! Perfect for adding textured, dimensional effects to your projects.

Although ThreadworX products are carefully dyed to be colorfast, environmental issues have eliminated certain chemicals that ensure this process. Therefore it is important to launder any project with dark colors very carefully. We seldom have a problem with our colors running but we cannot guarantee complete colorfastness. Specialty threads must be treated gently! The threads must first be unskeined, put into a bathroom basin 1/2 filled with cold water with 2 tbls. table salt and 2 tbls. vinegar. Soak for 2-3 minutes, remove, blot with towel and let dry. This is recommended for any piece that will require washing. Please Note: HOT WATER and using a STEAM IRON and/or a damp cloth when pressing completed project will reactivate dyes and cause bleeding. If your work has been completed and the dyes have bled in washing then you must soak the piece in ICE WATER until the color starts to bleed out. Remove from the water and run an ice cube over the problem area and then place back in fresh ice water to soak again. Repeat this process until the problem area is clear of dye. This may take continued effort, possibly over a few days, but it does work!

Expected restocking from Friday 30 September, 2022.



ThreadworX Hand Overdyed Metallic #8 - 710710 - Orange Swirl

da: ThreadworX



Modello: FILTWX-K8-710710

Hand Overdyed Metallic fine braid (#8): Make your needlecraft projects shine with these high-quality 1-ply metallic threads artisan dyed from ThreadworX from Kreinik #4 very fine braid! They're strong, soft and lustrous ... and they won't unravel! Perfect for adding textured, dimensional effects to your projects.

Although ThreadworX products are carefully dyed to be colorfast, environmental issues have eliminated certain chemicals that ensure this process. Therefore it is important to launder any project with dark colors very carefully. We seldom have a problem with our colors running but we cannot guarantee complete colorfastness. Specialty threads must be treated gently! The threads must first be unskeined, put into a bathroom basin 1/2 filled with cold water with 2 tbls. table salt and 2 tbls. vinegar. Soak for 2-3 minutes, remove, blot with towel and let dry. This is recommended for any piece that will require washing. Please Note: HOT WATER and using a STEAM IRON and/or a damp cloth when pressing completed project will reactivate dyes and cause bleeding. If your work has been completed and the dyes have bled in washing then you must soak the piece in ICE WATER until the color starts to bleed out. Remove from the water and run an ice cube over the problem area and then place back in fresh ice water to soak again. Repeat this process until the problem area is clear of dye. This may take continued effort, possibly over a few days, but it does work!

Expected restocking from Friday 30 September, 2022.



ThreadworX Hand Overdyed Metallic #8 - 71072 - Wild Poppies

da: ThreadworX



Modello: FILTWX-K8-71072

Hand Overdyed Metallic fine braid (#8): Make your needlecraft projects shine with these high-quality 1-ply metallic threads artisan dyed from ThreadworX from Kreinik #4 very fine braid! They're strong, soft and lustrous ... and they won't unravel! Perfect for adding textured, dimensional effects to your projects.


Although ThreadworX products are carefully dyed to be colorfast, environmental issues have eliminated certain chemicals that ensure this process. Therefore it is important to launder any project with dark colors very carefully. We seldom have a problem with our colors running but we cannot guarantee complete colorfastness. Specialty threads must be treated gently! The threads must first be unskeined, put into a bathroom basin 1/2 filled with cold water with 2 tbls. table salt and 2 tbls. vinegar. Soak for 2-3 minutes, remove, blot with towel and let dry. This is recommended for any piece that will require washing. Please Note: HOT WATER and using a STEAM IRON and/or a damp cloth when pressing completed project will reactivate dyes and cause bleeding. If your work has been completed and the dyes have bled in washing then you must soak the piece in ICE WATER until the color starts to bleed out. Remove from the water and run an ice cube over the problem area and then place back in fresh ice water to soak again. Repeat this process until the problem area is clear of dye. This may take continued effort, possibly over a few days, but it does work!

Expected restocking from Friday 30 September, 2022.



ThreadworX Hand Overdyed Metallic #8 - 710720 - Goldilocks

da: ThreadworX



Modello: FILTWX-K8-710720

Hand Overdyed Metallic fine braid (#8): Make your needlecraft projects shine with these high-quality 1-ply metallic threads artisan dyed from ThreadworX from Kreinik #4 very fine braid! They're strong, soft and lustrous ... and they won't unravel! Perfect for adding textured, dimensional effects to your projects.

Although ThreadworX products are carefully dyed to be colorfast, environmental issues have eliminated certain chemicals that ensure this process. Therefore it is important to launder any project with dark colors very carefully. We seldom have a problem with our colors running but we cannot guarantee complete colorfastness. Specialty threads must be treated gently! The threads must first be unskeined, put into a bathroom basin 1/2 filled with cold water with 2 tbls. table salt and 2 tbls. vinegar. Soak for 2-3 minutes, remove, blot with towel and let dry. This is recommended for any piece that will require washing. Please Note: HOT WATER and using a STEAM IRON and/or a damp cloth when pressing completed project will reactivate dyes and cause bleeding. If your work has been completed and the dyes have bled in washing then you must soak the piece in ICE WATER until the color starts to bleed out. Remove from the water and run an ice cube over the problem area and then place back in fresh ice water to soak again. Repeat this process until the problem area is clear of dye. This may take continued effort, possibly over a few days, but it does work!

Expected restocking from Friday 30 September, 2022.



ThreadworX Hand Overdyed Metallic #8 - 71077 - Pottery

da: ThreadworX



Modello: FILTWX-K8-71077

Hand Overdyed Metallic fine braid (#8): Make your needlecraft projects shine with these high-quality 1-ply metallic threads artisan dyed from ThreadworX from Kreinik #4 very fine braid! They're strong, soft and lustrous ... and they won't unravel! Perfect for adding textured, dimensional effects to your projects.

Although ThreadworX products are carefully dyed to be colorfast, environmental issues have eliminated certain chemicals that ensure this process. Therefore it is important to launder any project with dark colors very carefully. We seldom have a problem with our colors running but we cannot guarantee complete colorfastness. Specialty threads must be treated gently! The threads must first be unskeined, put into a bathroom basin 1/2 filled with cold water with 2 tbls. table salt and 2 tbls. vinegar. Soak for 2-3 minutes, remove, blot with towel and let dry. This is recommended for any piece that will require washing. Please Note: HOT WATER and using a STEAM IRON and/or a damp cloth when pressing completed project will reactivate dyes and cause bleeding. If your work has been completed and the dyes have bled in washing then you must soak the piece in ICE WATER until the color starts to bleed out. Remove from the water and run an ice cube over the problem area and then place back in fresh ice water to soak again. Repeat this process until the problem area is clear of dye. This may take continued effort, possibly over a few days, but it does work!

Expected restocking from Friday 30 September, 2022.



ThreadworX Hand Overdyed Metallic #8 - 710780 - Rusty

da: ThreadworX



Modello: FILTWX-K8-710780

Hand Overdyed Metallic fine braid (#8): Make your needlecraft projects shine with these high-quality 1-ply metallic threads artisan dyed from ThreadworX from Kreinik #4 very fine braid! They're strong, soft and lustrous ... and they won't unravel! Perfect for adding textured, dimensional effects to your projects.

Although ThreadworX products are carefully dyed to be colorfast, environmental issues have eliminated certain chemicals that ensure this process. Therefore it is important to launder any project with dark colors very carefully. We seldom have a problem with our colors running but we cannot guarantee complete colorfastness. Specialty threads must be treated gently! The threads must first be unskeined, put into a bathroom basin 1/2 filled with cold water with 2 tbls. table salt and 2 tbls. vinegar. Soak for 2-3 minutes, remove, blot with towel and let dry. This is recommended for any piece that will require washing. Please Note: HOT WATER and using a STEAM IRON and/or a damp cloth when pressing completed project will reactivate dyes and cause bleeding. If your work has been completed and the dyes have bled in washing then you must soak the piece in ICE WATER until the color starts to bleed out. Remove from the water and run an ice cube over the problem area and then place back in fresh ice water to soak again. Repeat this process until the problem area is clear of dye. This may take continued effort, possibly over a few days, but it does work!

Expected restocking from Friday 30 September, 2022.



ThreadworX Hand Overdyed Metallic #8 - 71079 - Purple Coral

da: ThreadworX



Modello: FILTWX-K8-71079

Hand Overdyed Metallic fine braid (#8): Make your needlecraft projects shine with these high-quality 1-ply metallic threads artisan dyed from ThreadworX from Kreinik #4 very fine braid! They're strong, soft and lustrous ... and they won't unravel! Perfect for adding textured, dimensional effects to your projects.

Although ThreadworX products are carefully dyed to be colorfast, environmental issues have eliminated certain chemicals that ensure this process. Therefore it is important to launder any project with dark colors very carefully. We seldom have a problem with our colors running but we cannot guarantee complete colorfastness. Specialty threads must be treated gently! The threads must first be unskeined, put into a bathroom basin 1/2 filled with cold water with 2 tbls. table salt and 2 tbls. vinegar. Soak for 2-3 minutes, remove, blot with towel and let dry. This is recommended for any piece that will require washing. Please Note: HOT WATER and using a STEAM IRON and/or a damp cloth when pressing completed project will reactivate dyes and cause bleeding. If your work has been completed and the dyes have bled in washing then you must soak the piece in ICE WATER until the color starts to bleed out. Remove from the water and run an ice cube over the problem area and then place back in fresh ice water to soak again. Repeat this process until the problem area is clear of dye. This may take continued effort, possibly over a few days, but it does work!

Expected restocking from Friday 30 September, 2022.



ThreadworX Hand Overdyed Metallic #8 - 71081 - Shortcake

da: ThreadworX



Modello: FILTWX-K8-71081

Hand Overdyed Metallic fine braid (#8): Make your needlecraft projects shine with these high-quality 1-ply metallic threads artisan dyed from ThreadworX from Kreinik #4 very fine braid! They're strong, soft and lustrous ... and they won't unravel! Perfect for adding textured, dimensional effects to your projects.

Although ThreadworX products are carefully dyed to be colorfast, environmental issues have eliminated certain chemicals that ensure this process. Therefore it is important to launder any project with dark colors very carefully. We seldom have a problem with our colors running but we cannot guarantee complete colorfastness. Specialty threads must be treated gently! The threads must first be unskeined, put into a bathroom basin 1/2 filled with cold water with 2 tbls. table salt and 2 tbls. vinegar. Soak for 2-3 minutes, remove, blot with towel and let dry. This is recommended for any piece that will require washing. Please Note: HOT WATER and using a STEAM IRON and/or a damp cloth when pressing completed project will reactivate dyes and cause bleeding. If your work has been completed and the dyes have bled in washing then you must soak the piece in ICE WATER until the color starts to bleed out. Remove from the water and run an ice cube over the problem area and then place back in fresh ice water to soak again. Repeat this process until the problem area is clear of dye. This may take continued effort, possibly over a few days, but it does work!

Expected restocking from Friday 30 September, 2022.



ThreadworX Hand Overdyed Metallic #8 - 71089 - Bleeding Hearts

da: ThreadworX



Modello: FILTWX-K8-71089

Hand Overdyed Metallic fine braid (#8): Make your needlecraft projects shine with these high-quality 1-ply metallic threads artisan dyed from ThreadworX from Kreinik #4 very fine braid! They're strong, soft and lustrous ... and they won't unravel! Perfect for adding textured, dimensional effects to your projects.

Although ThreadworX products are carefully dyed to be colorfast, environmental issues have eliminated certain chemicals that ensure this process. Therefore it is important to launder any project with dark colors very carefully. We seldom have a problem with our colors running but we cannot guarantee complete colorfastness. Specialty threads must be treated gently! The threads must first be unskeined, put into a bathroom basin 1/2 filled with cold water with 2 tbls. table salt and 2 tbls. vinegar. Soak for 2-3 minutes, remove, blot with towel and let dry. This is recommended for any piece that will require washing. Please Note: HOT WATER and using a STEAM IRON and/or a damp cloth when pressing completed project will reactivate dyes and cause bleeding. If your work has been completed and the dyes have bled in washing then you must soak the piece in ICE WATER until the color starts to bleed out. Remove from the water and run an ice cube over the problem area and then place back in fresh ice water to soak again. Repeat this process until the problem area is clear of dye. This may take continued effort, possibly over a few days, but it does work!

Expected restocking from Friday 30 September, 2022.



ThreadworX Hand Overdyed Metallic #8 - 71095 - Cactus Flowers

da: ThreadworX



Modello: FILTWX-K8-71095

Hand Overdyed Metallic fine braid (#8): Make your needlecraft projects shine with these high-quality 1-ply metallic threads artisan dyed from ThreadworX from Kreinik #4 very fine braid! They're strong, soft and lustrous ... and they won't unravel! Perfect for adding textured, dimensional effects to your projects.

Although ThreadworX products are carefully dyed to be colorfast, environmental issues have eliminated certain chemicals that ensure this process. Therefore it is important to launder any project with dark colors very carefully. We seldom have a problem with our colors running but we cannot guarantee complete colorfastness. Specialty threads must be treated gently! The threads must first be unskeined, put into a bathroom basin 1/2 filled with cold water with 2 tbls. table salt and 2 tbls. vinegar. Soak for 2-3 minutes, remove, blot with towel and let dry. This is recommended for any piece that will require washing. Please Note: HOT WATER and using a STEAM IRON and/or a damp cloth when pressing completed project will reactivate dyes and cause bleeding. If your work has been completed and the dyes have bled in washing then you must soak the piece in ICE WATER until the color starts to bleed out. Remove from the water and run an ice cube over the problem area and then place back in fresh ice water to soak again. Repeat this process until the problem area is clear of dye. This may take continued effort, possibly over a few days, but it does work!

Expected restocking from Friday 30 September, 2022.



ThreadworX Hand Overdyed Metallic #8 - 71099 - Sweet Innocence

da: ThreadworX



Modello: FILTWX-K8-71099

Hand Overdyed Metallic fine braid (#8): Make your needlecraft projects shine with these high-quality 1-ply metallic threads artisan dyed from ThreadworX from Kreinik #4 very fine braid! They're strong, soft and lustrous ... and they won't unravel! Perfect for adding textured, dimensional effects to your projects.

Although ThreadworX products are carefully dyed to be colorfast, environmental issues have eliminated certain chemicals that ensure this process. Therefore it is important to launder any project with dark colors very carefully. We seldom have a problem with our colors running but we cannot guarantee complete colorfastness. Specialty threads must be treated gently! The threads must first be unskeined, put into a bathroom basin 1/2 filled with cold water with 2 tbls. table salt and 2 tbls. vinegar. Soak for 2-3 minutes, remove, blot with towel and let dry. This is recommended for any piece that will require washing. Please Note: HOT WATER and using a STEAM IRON and/or a damp cloth when pressing completed project will reactivate dyes and cause bleeding. If your work has been completed and the dyes have bled in washing then you must soak the piece in ICE WATER until the color starts to bleed out. Remove from the water and run an ice cube over the problem area and then place back in fresh ice water to soak again. Repeat this process until the problem area is clear of dye. This may take continued effort, possibly over a few days, but it does work!

Expected restocking from Friday 30 September, 2022.



ThreadworX Hand Overdyed Metallic #8 - 71108 - Lemon Meringue

da: ThreadworX



Modello: FILTWX-K8-71108

Hand Overdyed Metallic fine braid (#8): Make your needlecraft projects shine with these high-quality 1-ply metallic threads artisan dyed from ThreadworX from Kreinik #4 very fine braid! They're strong, soft and lustrous ... and they won't unravel! Perfect for adding textured, dimensional effects to your projects.

Although ThreadworX products are carefully dyed to be colorfast, environmental issues have eliminated certain chemicals that ensure this process. Therefore it is important to launder any project with dark colors very carefully. We seldom have a problem with our colors running but we cannot guarantee complete colorfastness. Specialty threads must be treated gently! The threads must first be unskeined, put into a bathroom basin 1/2 filled with cold water with 2 tbls. table salt and 2 tbls. vinegar. Soak for 2-3 minutes, remove, blot with towel and let dry. This is recommended for any piece that will require washing. Please Note: HOT WATER and using a STEAM IRON and/or a damp cloth when pressing completed project will reactivate dyes and cause bleeding. If your work has been completed and the dyes have bled in washing then you must soak the piece in ICE WATER until the color starts to bleed out. Remove from the water and run an ice cube over the problem area and then place back in fresh ice water to soak again. Repeat this process until the problem area is clear of dye. This may take continued effort, possibly over a few days, but it does work!

Expected restocking from Friday 30 September, 2022.



ThreadworX Hand Overdyed Metallic #8 - 71120 - Foxy

da: ThreadworX



Modello: FILTWX-K8-71120

Hand Overdyed Metallic fine braid (#8): Make your needlecraft projects shine with these high-quality 1-ply metallic threads artisan dyed from ThreadworX from Kreinik #4 very fine braid! They're strong, soft and lustrous ... and they won't unravel! Perfect for adding textured, dimensional effects to your projects.

Although ThreadworX products are carefully dyed to be colorfast, environmental issues have eliminated certain chemicals that ensure this process. Therefore it is important to launder any project with dark colors very carefully. We seldom have a problem with our colors running but we cannot guarantee complete colorfastness. Specialty threads must be treated gently! The threads must first be unskeined, put into a bathroom basin 1/2 filled with cold water with 2 tbls. table salt and 2 tbls. vinegar. Soak for 2-3 minutes, remove, blot with towel and let dry. This is recommended for any piece that will require washing. Please Note: HOT WATER and using a STEAM IRON and/or a damp cloth when pressing completed project will reactivate dyes and cause bleeding. If your work has been completed and the dyes have bled in washing then you must soak the piece in ICE WATER until the color starts to bleed out. Remove from the water and run an ice cube over the problem area and then place back in fresh ice water to soak again. Repeat this process until the problem area is clear of dye. This may take continued effort, possibly over a few days, but it does work!

Expected restocking from Friday 30 September, 2022.



ThreadworX Hand Overdyed Metallic #8 - 711213 - Wrought Iron

da: ThreadworX



Modello: FILTWX-K8-711213

Hand Overdyed Metallic fine braid (#8): Make your needlecraft projects shine with these high-quality 1-ply metallic threads artisan dyed from ThreadworX from Kreinik #4 very fine braid! They're strong, soft and lustrous ... and they won't unravel! Perfect for adding textured, dimensional effects to your projects.

Although ThreadworX products are carefully dyed to be colorfast, environmental issues have eliminated certain chemicals that ensure this process. Therefore it is important to launder any project with dark colors very carefully. We seldom have a problem with our colors running but we cannot guarantee complete colorfastness. Specialty threads must be treated gently! The threads must first be unskeined, put into a bathroom basin 1/2 filled with cold water with 2 tbls. table salt and 2 tbls. vinegar. Soak for 2-3 minutes, remove, blot with towel and let dry. This is recommended for any piece that will require washing. Please Note: HOT WATER and using a STEAM IRON and/or a damp cloth when pressing completed project will reactivate dyes and cause bleeding. If your work has been completed and the dyes have bled in washing then you must soak the piece in ICE WATER until the color starts to bleed out. Remove from the water and run an ice cube over the problem area and then place back in fresh ice water to soak again. Repeat this process until the problem area is clear of dye. This may take continued effort, possibly over a few days, but it does work!

Expected restocking from Friday 30 September, 2022.



ThreadworX Hand Overdyed Metallic #8 - 71122 - Smokin Guns

da: ThreadworX



Modello: FILTWX-K8-71122

Hand Overdyed Metallic fine braid (#8): Make your needlecraft projects shine with these high-quality 1-ply metallic threads artisan dyed from ThreadworX from Kreinik #4 very fine braid! They're strong, soft and lustrous ... and they won't unravel! Perfect for adding textured, dimensional effects to your projects.

Although ThreadworX products are carefully dyed to be colorfast, environmental issues have eliminated certain chemicals that ensure this process. Therefore it is important to launder any project with dark colors very carefully. We seldom have a problem with our colors running but we cannot guarantee complete colorfastness. Specialty threads must be treated gently! The threads must first be unskeined, put into a bathroom basin 1/2 filled with cold water with 2 tbls. table salt and 2 tbls. vinegar. Soak for 2-3 minutes, remove, blot with towel and let dry. This is recommended for any piece that will require washing. Please Note: HOT WATER and using a STEAM IRON and/or a damp cloth when pressing completed project will reactivate dyes and cause bleeding. If your work has been completed and the dyes have bled in washing then you must soak the piece in ICE WATER until the color starts to bleed out. Remove from the water and run an ice cube over the problem area and then place back in fresh ice water to soak again. Repeat this process until the problem area is clear of dye. This may take continued effort, possibly over a few days, but it does work!

Expected restocking from Friday 30 September, 2022.



ThreadworX Hand Overdyed Metallic #8 - 711300 - Shades of Plum

da: ThreadworX



Modello: FILTWX-K8-711300

Hand Overdyed Metallic fine braid (#8): Make your needlecraft projects shine with these high-quality 1-ply metallic threads artisan dyed from ThreadworX from Kreinik #4 very fine braid! They're strong, soft and lustrous ... and they won't unravel! Perfect for adding textured, dimensional effects to your projects.

Although ThreadworX products are carefully dyed to be colorfast, environmental issues have eliminated certain chemicals that ensure this process. Therefore it is important to launder any project with dark colors very carefully. We seldom have a problem with our colors running but we cannot guarantee complete colorfastness. Specialty threads must be treated gently! The threads must first be unskeined, put into a bathroom basin 1/2 filled with cold water with 2 tbls. table salt and 2 tbls. vinegar. Soak for 2-3 minutes, remove, blot with towel and let dry. This is recommended for any piece that will require washing. Please Note: HOT WATER and using a STEAM IRON and/or a damp cloth when pressing completed project will reactivate dyes and cause bleeding. If your work has been completed and the dyes have bled in washing then you must soak the piece in ICE WATER until the color starts to bleed out. Remove from the water and run an ice cube over the problem area and then place back in fresh ice water to soak again. Repeat this process until the problem area is clear of dye. This may take continued effort, possibly over a few days, but it does work!

Expected restocking from Friday 30 September, 2022.



ThreadworX Hand Overdyed Metallic #8 - 711311 - Summer Flowers

da: ThreadworX



Modello: FILTWX-K8-711311

Hand Overdyed Metallic fine braid (#8): Make your needlecraft projects shine with these high-quality 1-ply metallic threads artisan dyed from ThreadworX from Kreinik #4 very fine braid! They're strong, soft and lustrous ... and they won't unravel! Perfect for adding textured, dimensional effects to your projects.

Although ThreadworX products are carefully dyed to be colorfast, environmental issues have eliminated certain chemicals that ensure this process. Therefore it is important to launder any project with dark colors very carefully. We seldom have a problem with our colors running but we cannot guarantee complete colorfastness. Specialty threads must be treated gently! The threads must first be unskeined, put into a bathroom basin 1/2 filled with cold water with 2 tbls. table salt and 2 tbls. vinegar. Soak for 2-3 minutes, remove, blot with towel and let dry. This is recommended for any piece that will require washing. Please Note: HOT WATER and using a STEAM IRON and/or a damp cloth when pressing completed project will reactivate dyes and cause bleeding. If your work has been completed and the dyes have bled in washing then you must soak the piece in ICE WATER until the color starts to bleed out. Remove from the water and run an ice cube over the problem area and then place back in fresh ice water to soak again. Repeat this process until the problem area is clear of dye. This may take continued effort, possibly over a few days, but it does work!

Expected restocking from Friday 30 September, 2022.



ThreadworX Hand Overdyed Metallic #8 - 71133 - Summer Shadows

da: ThreadworX



Modello: FILTWX-K8-71133

Hand Overdyed Metallic fine braid (#8): Make your needlecraft projects shine with these high-quality 1-ply metallic threads artisan dyed from ThreadworX from Kreinik #4 very fine braid! They're strong, soft and lustrous ... and they won't unravel! Perfect for adding textured, dimensional effects to your projects.

Although ThreadworX products are carefully dyed to be colorfast, environmental issues have eliminated certain chemicals that ensure this process. Therefore it is important to launder any project with dark colors very carefully. We seldom have a problem with our colors running but we cannot guarantee complete colorfastness. Specialty threads must be treated gently! The threads must first be unskeined, put into a bathroom basin 1/2 filled with cold water with 2 tbls. table salt and 2 tbls. vinegar. Soak for 2-3 minutes, remove, blot with towel and let dry. This is recommended for any piece that will require washing. Please Note: HOT WATER and using a STEAM IRON and/or a damp cloth when pressing completed project will reactivate dyes and cause bleeding. If your work has been completed and the dyes have bled in washing then you must soak the piece in ICE WATER until the color starts to bleed out. Remove from the water and run an ice cube over the problem area and then place back in fresh ice water to soak again. Repeat this process until the problem area is clear of dye. This may take continued effort, possibly over a few days, but it does work!

Expected restocking from Friday 30 September, 2022.



ThreadworX Hand Overdyed Metallic #8 - 71138 - Mosaic

da: ThreadworX



Modello: FILTWX-K8-71138

Hand Overdyed Metallic fine braid (#8): Make your needlecraft projects shine with these high-quality 1-ply metallic threads artisan dyed from ThreadworX from Kreinik #4 very fine braid! They're strong, soft and lustrous ... and they won't unravel! Perfect for adding textured, dimensional effects to your projects.

Although ThreadworX products are carefully dyed to be colorfast, environmental issues have eliminated certain chemicals that ensure this process. Therefore it is important to launder any project with dark colors very carefully. We seldom have a problem with our colors running but we cannot guarantee complete colorfastness. Specialty threads must be treated gently! The threads must first be unskeined, put into a bathroom basin 1/2 filled with cold water with 2 tbls. table salt and 2 tbls. vinegar. Soak for 2-3 minutes, remove, blot with towel and let dry. This is recommended for any piece that will require washing. Please Note: HOT WATER and using a STEAM IRON and/or a damp cloth when pressing completed project will reactivate dyes and cause bleeding. If your work has been completed and the dyes have bled in washing then you must soak the piece in ICE WATER until the color starts to bleed out. Remove from the water and run an ice cube over the problem area and then place back in fresh ice water to soak again. Repeat this process until the problem area is clear of dye. This may take continued effort, possibly over a few days, but it does work!

Expected restocking from Friday 30 September, 2022.



ThreadworX Hand Overdyed Metallic #8 - 71142 - Desert Flowers

da: ThreadworX



Modello: FILTWX-K8-71142

Hand Overdyed Metallic fine braid (#8): Make your needlecraft projects shine with these high-quality 1-ply metallic threads artisan dyed from ThreadworX from Kreinik #4 very fine braid! They're strong, soft and lustrous ... and they won't unravel! Perfect for adding textured, dimensional effects to your projects.

Although ThreadworX products are carefully dyed to be colorfast, environmental issues have eliminated certain chemicals that ensure this process. Therefore it is important to launder any project with dark colors very carefully. We seldom have a problem with our colors running but we cannot guarantee complete colorfastness. Specialty threads must be treated gently! The threads must first be unskeined, put into a bathroom basin 1/2 filled with cold water with 2 tbls. table salt and 2 tbls. vinegar. Soak for 2-3 minutes, remove, blot with towel and let dry. This is recommended for any piece that will require washing. Please Note: HOT WATER and using a STEAM IRON and/or a damp cloth when pressing completed project will reactivate dyes and cause bleeding. If your work has been completed and the dyes have bled in washing then you must soak the piece in ICE WATER until the color starts to bleed out. Remove from the water and run an ice cube over the problem area and then place back in fresh ice water to soak again. Repeat this process until the problem area is clear of dye. This may take continued effort, possibly over a few days, but it does work!

Expected restocking from Friday 30 September, 2022.



ThreadworX Hand Overdyed Metallic #8 - 71145 - Gray Flamingo

da: ThreadworX



Modello: FILTWX-K8-71145

Hand Overdyed Metallic fine braid (#8): Make your needlecraft projects shine with these high-quality 1-ply metallic threads artisan dyed from ThreadworX from Kreinik #4 very fine braid! They're strong, soft and lustrous ... and they won't unravel! Perfect for adding textured, dimensional effects to your projects.

Although ThreadworX products are carefully dyed to be colorfast, environmental issues have eliminated certain chemicals that ensure this process. Therefore it is important to launder any project with dark colors very carefully. We seldom have a problem with our colors running but we cannot guarantee complete colorfastness. Specialty threads must be treated gently! The threads must first be unskeined, put into a bathroom basin 1/2 filled with cold water with 2 tbls. table salt and 2 tbls. vinegar. Soak for 2-3 minutes, remove, blot with towel and let dry. This is recommended for any piece that will require washing. Please Note: HOT WATER and using a STEAM IRON and/or a damp cloth when pressing completed project will reactivate dyes and cause bleeding. If your work has been completed and the dyes have bled in washing then you must soak the piece in ICE WATER until the color starts to bleed out. Remove from the water and run an ice cube over the problem area and then place back in fresh ice water to soak again. Repeat this process until the problem area is clear of dye. This may take continued effort, possibly over a few days, but it does work!

Expected restocking from Friday 30 September, 2022.



ThreadworX Hand Overdyed Metallic #8 - 71148 - Romanian Forest

da: ThreadworX



Modello: FILTWX-K8-71148

Hand Overdyed Metallic fine braid (#8): Make your needlecraft projects shine with these high-quality 1-ply metallic threads artisan dyed from ThreadworX from Kreinik #4 very fine braid! They're strong, soft and lustrous ... and they won't unravel! Perfect for adding textured, dimensional effects to your projects.

Although ThreadworX products are carefully dyed to be colorfast, environmental issues have eliminated certain chemicals that ensure this process. Therefore it is important to launder any project with dark colors very carefully. We seldom have a problem with our colors running but we cannot guarantee complete colorfastness. Specialty threads must be treated gently! The threads must first be unskeined, put into a bathroom basin 1/2 filled with cold water with 2 tbls. table salt and 2 tbls. vinegar. Soak for 2-3 minutes, remove, blot with towel and let dry. This is recommended for any piece that will require washing. Please Note: HOT WATER and using a STEAM IRON and/or a damp cloth when pressing completed project will reactivate dyes and cause bleeding. If your work has been completed and the dyes have bled in washing then you must soak the piece in ICE WATER until the color starts to bleed out. Remove from the water and run an ice cube over the problem area and then place back in fresh ice water to soak again. Repeat this process until the problem area is clear of dye. This may take continued effort, possibly over a few days, but it does work!

Expected restocking from Friday 30 September, 2022.



ThreadworX Hand Overdyed Metallic #8 - 71154 - Bradley's Balloon

da: ThreadworX



Modello: FILTWX-K8-71154

Hand Overdyed Metallic fine braid (#8): Make your needlecraft projects shine with these high-quality 1-ply metallic threads artisan dyed from ThreadworX from Kreinik #4 very fine braid! They're strong, soft and lustrous ... and they won't unravel! Perfect for adding textured, dimensional effects to your projects.

Although ThreadworX products are carefully dyed to be colorfast, environmental issues have eliminated certain chemicals that ensure this process. Therefore it is important to launder any project with dark colors very carefully. We seldom have a problem with our colors running but we cannot guarantee complete colorfastness. Specialty threads must be treated gently! The threads must first be unskeined, put into a bathroom basin 1/2 filled with cold water with 2 tbls. table salt and 2 tbls. vinegar. Soak for 2-3 minutes, remove, blot with towel and let dry. This is recommended for any piece that will require washing. Please Note: HOT WATER and using a STEAM IRON and/or a damp cloth when pressing completed project will reactivate dyes and cause bleeding. If your work has been completed and the dyes have bled in washing then you must soak the piece in ICE WATER until the color starts to bleed out. Remove from the water and run an ice cube over the problem area and then place back in fresh ice water to soak again. Repeat this process until the problem area is clear of dye. This may take continued effort, possibly over a few days, but it does work!

Expected restocking from Friday 30 September, 2022.



ThreadworX Hand Overdyed Metallic #8 - 71156 - Botanic Garden

da: ThreadworX



Modello: FILTWX-K8-71156

Hand Overdyed Metallic fine braid (#8): Make your needlecraft projects shine with these high-quality 1-ply metallic threads artisan dyed from ThreadworX from Kreinik #4 very fine braid! They're strong, soft and lustrous ... and they won't unravel! Perfect for adding textured, dimensional effects to your projects.

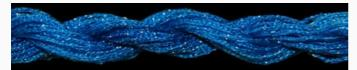
Although ThreadworX products are carefully dyed to be colorfast, environmental issues have eliminated certain chemicals that ensure this process. Therefore it is important to launder any project with dark colors very carefully. We seldom have a problem with our colors running but we cannot guarantee complete colorfastness. Specialty threads must be treated gently! The threads must first be unskeined, put into a bathroom basin 1/2 filled with cold water with 2 tbls. table salt and 2 tbls. vinegar. Soak for 2-3 minutes, remove, blot with towel and let dry. This is recommended for any piece that will require washing. Please Note: HOT WATER and using a STEAM IRON and/or a damp cloth when pressing completed project will reactivate dyes and cause bleeding. If your work has been completed and the dyes have bled in washing then you must soak the piece in ICE WATER until the color starts to bleed out. Remove from the water and run an ice cube over the problem area and then place back in fresh ice water to soak again. Repeat this process until the problem area is clear of dye. This may take continued effort, possibly over a few days, but it does work!

Expected restocking from Friday 30 September, 2022.



ThreadworX Hand Overdyed Metallic #8 - 710032 - Beth's Blue

da: ThreadworX



Modello: FILTWX-K8-710032

Hand Overdyed Metallic fine braid (#8): Make your needlecraft projects shine with these high-quality 1-ply metallic threads artisan dyed from ThreadworX from Kreinik #4 very fine braid! They're strong, soft and lustrous ... and they won't unravel! Perfect for adding textured, dimensional effects to your projects. 10mt. Although ThreadworX products are carefully dyed to be colorfast, environmental issues have eliminated certain chemicals that ensure this process. Therefore it is important to launder any project with dark colors very carefully. We seldom have a problem with our colors running but we cannot guarantee complete colorfastness. Specialty threads must be treated gently! The threads must first be unskeined, put into a bathroom basin 1/2 filled with cold water with 2 tbls. table salt and 2 tbls. vinegar. Soak for 2-3 minutes, remove, blot with towel and let dry. This is recommended for any piece that will require washing. Please Note: HOT WATER and using a STEAM IRON and/or a damp cloth when pressing completed project will reactivate dyes and cause bleeding. If your work has been completed and the dyes have bled in washing then you must soak the piece in ICE WATER until the color starts to bleed out. Remove from the water and run an ice cube over the problem area and then place back in fresh ice water to soak again. Repeat this process until the problem area is clear of

Expected restocking from Friday 30 September,


dye. This may take continued effort, possibly over a few

Price: € 8.75 (incl. VAT)



ThreadworX Hand Overdyed Metallic #8 - 71017 - Overcast

da: ThreadworX



Modello: FILTWX-K8-71017

Hand Overdyed Metallic fine braid (#8): Make your needlecraft projects shine with these high-quality 1-ply metallic threads artisan dyed from ThreadworX from Kreinik #4 very fine braid! They're strong, soft and lustrous ... and they won't unravel! Perfect for adding textured, dimensional effects to your projects. 10mt.

Although ThreadworX products are carefully dyed to be colorfast, environmental issues have eliminated certain

chemicals that ensure this process. Therefore it is important to launder any project with dark colors very carefully. We seldom have a problem with our colors running but we cannot guarantee complete colorfastness. Specialty threads must be treated gently! The threads must first be unskeined, put into a bathroom basin 1/2 filled with cold water with 2 tbls. table salt and 2 tbls. vinegar. Soak for 2-3 minutes, remove, blot with towel and let dry. This is recommended for any piece that will require washing. Please Note: HOT WATER and using a STEAM IRON and/or a damp cloth when pressing completed project will reactivate dyes and cause bleeding. If your work has been completed and the dyes have bled in washing then you must soak the piece in ICE WATER until the color starts to bleed out. Remove from the water and run an ice cube over the problem area and then place back in fresh ice water to soak again. Repeat this process until the problem area is clear of dye. This may take continued effort, possibly over a few days, but it does work!

Expected restocking from Friday 30 September,



ThreadworX Hand Overdyed Metallic #8 - 710491 - Emerald City

da: ThreadworX



Modello: FILTWX-K8-710491

Hand Overdyed Metallic fine braid (#8): Make your needlecraft projects shine with these high-quality 1-ply metallic threads artisan dyed from ThreadworX from Kreinik #4 very fine braid! They're strong, soft and lustrous ... and they won't unravel! Perfect for adding textured, dimensional effects to your projects. 10mt. Although ThreadworX products are carefully dyed to be colorfast, environmental issues have eliminated certain chemicals that ensure this process. Therefore it is important to launder any project with dark colors very carefully. We seldom have a problem with our colors running but we cannot guarantee complete colorfastness. Specialty threads must be treated gently! The threads must first be unskeined, put into a bathroom basin 1/2 filled with cold water with 2 tbls. table salt and 2 tbls. vinegar. Soak for 2-3 minutes, remove, blot with towel and let dry. This is recommended for any piece that will require washing. Please Note: HOT WATER and using a STEAM IRON and/or a damp cloth when pressing completed project will reactivate dyes and cause bleeding. If your work has been completed and the dyes have bled in washing then you must soak the piece in ICE WATER until the color starts to bleed out. Remove from the water and run an ice cube over the problem area and then place back in fresh ice water to soak again. Repeat this process until the problem area is clear of dye. This may take continued effort, possibly over a few days, but it does work!

Expected restocking from Friday 30 September, 2022.



ThreadworX Hand Overdyed Metallic #8 - 710891 - Poppy

da: ThreadworX



Modello: FILTWX-K8-710891

Hand Overdyed Metallic fine braid (#8): Make your needlecraft projects shine with these high-quality 1-ply metallic threads artisan dyed from ThreadworX from Kreinik #4 very fine braid! They're strong, soft and lustrous ... and they won't unravel! Perfect for adding textured, dimensional effects to your projects. 10mt. Although ThreadworX products are carefully dyed to be colorfast, environmental issues have eliminated certain chemicals that ensure this process. Therefore it is important to launder any project with dark colors very carefully. We seldom have a problem with our colors running but we cannot guarantee complete colorfastness. Specialty threads must be treated gently! The threads must first be unskeined, put into a bathroom basin 1/2 filled with cold water with 2 tbls. table salt and 2 tbls. vinegar. Soak for 2-3 minutes, remove, blot with towel and let dry. This is recommended for any piece that will require washing. Please Note: HOT WATER and using a STEAM IRON and/or a damp cloth when pressing completed project will reactivate dyes and cause bleeding. If your work has been completed and the dyes have bled in washing then you must soak the piece in ICE WATER until the color starts to bleed out. Remove from the water and run an ice cube over the problem area and then place back in fresh ice water to soak again. Repeat this process until the problem area is clear of

Expected restocking from Friday 30 September, 2022.

dye. This may take continued effort, possibly over a few

Price: € 8.75 (incl. VAT)



ThreadworX Hand Overdyed Metallic #8 - 711301 - Mardi Gras

da: ThreadworX



Modello: FILTWX-K8-711301

needlecraft projects shine with these high-quality 1-ply metallic threads artisan dyed from ThreadworX from Kreinik #4 very fine braid! They're strong, soft and lustrous ... and they won't unravel! Perfect for adding textured, dimensional effects to your projects. 10mt. Although ThreadworX products are carefully dyed to be colorfast, environmental issues have eliminated certain chemicals that ensure this process. Therefore it is important to launder any project with dark colors very carefully. We seldom have a problem with our colors running but we cannot guarantee complete colorfastness. Specialty threads must be treated gently! The threads must first be unskeined, put into a bathroom basin 1/2 filled with cold water with 2 tbls. table salt and 2 tbls. vinegar. Soak for 2-3 minutes, remove, blot with towel and let dry. This is recommended for any piece that will require washing. Please Note: HOT WATER and using a STEAM IRON and/or a damp cloth when pressing completed project will reactivate dyes and cause bleeding. If your work has been completed and the dyes have bled in washing then you must soak the piece in ICE WATER until the color starts to bleed out. Remove from the water and run an ice cube over the problem area and then place back in fresh ice water to soak again. Repeat this process until the problem area is clear of

Hand Overdyed Metallic fine braid (#8): Make your

Expected restocking from Friday 30 September, 2022.

dye. This may take continued effort, possibly over a few

Price: € 8.75 (incl. VAT)



ThreadworX Hand Overdyed Metallic #8 - 711302 - Burgundy Wine

da: ThreadworX



Modello: FILTWX-K8-711302

Hand Overdyed Metallic fine braid (#8): Make your needlecraft projects shine with these high-quality 1-ply metallic threads artisan dyed from ThreadworX from Kreinik #4 very fine braid! They're strong, soft and lustrous ... and they won't unravel! Perfect for adding textured, dimensional effects to your projects. 10mt. Although ThreadworX products are carefully dyed to be colorfast, environmental issues have eliminated certain chemicals that ensure this process. Therefore it is important to launder any project with dark colors very carefully. We seldom have a problem with our colors running but we cannot guarantee complete colorfastness. Specialty threads must be treated gently! The threads must first be unskeined, put into a bathroom basin 1/2 filled with cold water with 2 tbls. table salt and 2 tbls. vinegar. Soak for 2-3 minutes, remove, blot with towel and let dry. This is recommended for any piece that will require washing. Please Note: HOT WATER and using a STEAM IRON and/or a damp cloth when pressing completed project will reactivate dyes and cause bleeding. If your work has been completed and the dyes have bled in washing then you must soak the piece in ICE WATER until the color starts to bleed out. Remove from the water and run an ice cube over the problem area and then place back in fresh ice water to soak again. Repeat this process until the problem area is clear of dye. This may take continued effort, possibly over a few days, but it does work!

Expected restocking from Friday 30 September,



ThreadworX Hand Overdyed Metallic #8 - 711451 - Maroon Beret

da: ThreadworX



Modello: FILTWX-K8-711451

Hand Overdyed Metallic fine braid (#8): Make your needlecraft projects shine with these high-quality 1-ply metallic threads artisan dyed from ThreadworX from Kreinik #4 very fine braid! They're strong, soft and lustrous ... and they won't unravel! Perfect for adding textured, dimensional effects to your projects. 10mt. Although ThreadworX products are carefully dyed to be colorfast, environmental issues have eliminated certain chemicals that ensure this process. Therefore it is important to launder any project with dark colors very carefully. We seldom have a problem with our colors running but we cannot guarantee complete colorfastness. Specialty threads must be treated gently! The threads must first be unskeined, put into a bathroom basin 1/2 filled with cold water with 2 tbls. table salt and 2 tbls. vinegar. Soak for 2-3 minutes, remove, blot with towel and let dry. This is recommended for any piece that will require washing. Please Note: HOT WATER and using a STEAM IRON and/or a damp cloth when pressing completed project will reactivate dyes and cause bleeding. If your work has been completed and the dyes have bled in washing then you must soak the piece in ICE WATER until the color starts to bleed out. Remove from the water and run an ice cube over the problem area and then place back in fresh ice water to soak

Expected restocking from Friday 30 September, 2022.

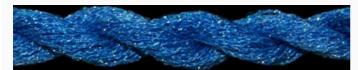
again. Repeat this process until the problem area is clear of dye. This may take continued effort, possibly over a few

Price: € 8.75 (incl. VAT)



ThreadworX Hand Overdyed Metallic #8 - 710031 - China Blue

da: ThreadworX



Modello: FILTWX-K8-710031

Hand Overdyed Metallic fine braid (#8): Make your needlecraft projects shine with these high-quality 1-ply metallic threads artisan dyed from ThreadworX from Kreinik #4 very fine braid! They're strong, soft and lustrous ... and they won't unravel! Perfect for adding textured, dimensional effects to your projects. 10mt. Although ThreadworX products are carefully dyed to be colorfast, environmental issues have eliminated certain chemicals that ensure this process. Therefore it is important to launder any project with dark colors very carefully. We seldom have a problem with our colors running but we cannot guarantee complete colorfastness. Specialty threads must be treated gently! The threads must first be unskeined, put into a bathroom basin 1/2 filled with cold water with 2 tbls. table salt and 2 tbls. vinegar. Soak for 2-3 minutes, remove, blot with towel and let dry. This is recommended for any piece that will require washing. Please Note: HOT WATER and using a STEAM IRON and/or a damp cloth when pressing completed project will reactivate dyes and cause bleeding. If your work has been completed and the dyes have bled in washing then you must soak the piece in ICE WATER until the color starts to bleed out. Remove from the water and run an ice cube over the

Expected restocking from Friday 30 September, 2022.

problem area and then place back in fresh ice water to soak again. Repeat this process until the problem area is clear of dye. This may take continued effort, possibly over a few

Price: € 8.75 (incl. VAT)



ThreadworX Hand Overdyed Metallic #8 - 71004 - Mango Margarita

da: ThreadworX



Modello: FILTWX-K8-71004

Hand Overdyed Metallic fine braid (#8): Make your needlecraft projects shine with these high-quality 1-ply metallic threads artisan dyed from ThreadworX from Kreinik #4 very fine braid! They're strong, soft and lustrous ... and they won't unravel! Perfect for adding textured, dimensional effects to your projects. 10mt.

Although ThreadworX products are carefully dyed to be colorfast, environmental issues have eliminated certain chemicals that ensure this process. Therefore it is important to launder any project with dark colors very carefully. We seldom have a problem with our colors

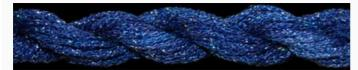
running but we cannot guarantee complete colorfastness. Specialty threads must be treated gently! The threads must first be unskeined, put into a bathroom basin 1/2 filled with cold water with 2 tbls. table salt and 2 tbls. vinegar. Soak for 2-3 minutes, remove, blot with towel and let dry. This is recommended for any piece that will require washing. Please Note: HOT WATER and using a STEAM IRON and/or a damp cloth when pressing completed project will reactivate dyes and cause bleeding. If your work has been completed and the dyes have bled in washing then you must soak the piece in ICE WATER until the color starts to bleed out. Remove from the water and run an ice cube over the problem area and then place back in fresh ice water to soak again. Repeat this process until the problem area is clear of dye. This may take continued effort, possibly over a few days, but it does work!

Expected restocking from Friday 30 September,



ThreadworX Hand Overdyed Metallic #8 - 710161 - Americana

da: ThreadworX



Modello: FILTWX-K8-710161

Hand Overdyed Metallic fine braid (#8): Make your needlecraft projects shine with these high-quality 1-ply metallic threads artisan dyed from ThreadworX from Kreinik #4 very fine braid! They're strong, soft and lustrous ... and they won't unravel! Perfect for adding textured, dimensional effects to your projects. 10mt. Although ThreadworX products are carefully dyed to be colorfast, environmental issues have eliminated certain chemicals that ensure this process. Therefore it is important to launder any project with dark colors very carefully. We seldom have a problem with our colors running but we cannot guarantee complete colorfastness. Specialty threads must be treated gently! The threads must first be unskeined, put into a bathroom basin 1/2 filled with cold water with 2 tbls. table salt and 2 tbls. vinegar. Soak for 2-3 minutes, remove, blot with towel and let dry. This is recommended for any piece that will require washing. Please Note: HOT WATER and using a STEAM IRON and/or a damp cloth when pressing completed project will reactivate dyes and cause bleeding. If your work has been completed and the dyes have bled in washing then you must soak the piece in ICE WATER until the color starts to bleed out. Remove from the water and run an ice cube over the problem area and then place back in fresh ice water to soak again. Repeat this process until the problem area is clear of dye. This may take continued effort, possibly over a few days, but it does work!

Expected restocking from Friday 30 September,



ThreadworX Hand Overdyed Metallic #8 - 710301 - Samson

da: ThreadworX



Modello: FILTWX-K8-710301

Hand Overdyed Metallic fine braid (#8): Make your needlecraft projects shine with these high-quality 1-ply metallic threads artisan dyed from ThreadworX from Kreinik #4 very fine braid! They're strong, soft and lustrous ... and they won't unravel! Perfect for adding textured, dimensional effects to your projects. 10mt. Although ThreadworX products are carefully dyed to be colorfast, environmental issues have eliminated certain chemicals that ensure this process. Therefore it is important to launder any project with dark colors very carefully. We seldom have a problem with our colors running but we cannot guarantee complete colorfastness. Specialty threads must be treated gently! The threads must first be unskeined, put into a bathroom basin 1/2 filled with cold water with 2 tbls. table salt and 2 tbls. vinegar. Soak for 2-3 minutes, remove, blot with towel and let dry. This is recommended for any piece that will require washing. Please Note: HOT WATER and using a STEAM IRON and/or a damp cloth when pressing completed project will reactivate dyes and cause bleeding. If your work has been completed

Expected restocking from Friday 30 September, 2022

and the dyes have bled in washing then you must soak the piece in ICE WATER until the color starts to bleed out. Remove from the water and run an ice cube over the problem area and then place back in fresh ice water to soak again. Repeat this process until the problem area is clear of dye. This may take continued effort, possibly over a few

Price: € 8.75 (incl. VAT)



ThreadworX Hand Overdyed Metallic #8 - 710991 - Bermuda Pink

da: ThreadworX



Modello: FILTWX-K8-710991

Hand Overdyed Metallic fine braid (#8): Make your needlecraft projects shine with these high-quality 1-ply metallic threads artisan dyed from ThreadworX from Kreinik #4 very fine braid! They're strong, soft and lustrous ... and they won't unravel! Perfect for adding textured, dimensional effects to your projects. 10mt. Although ThreadworX products are carefully dyed to be colorfast, environmental issues have eliminated certain chemicals that ensure this process. Therefore it is important to launder any project with dark colors very carefully. We seldom have a problem with our colors running but we cannot guarantee complete colorfastness. Specialty threads must be treated gently! The threads must first be unskeined, put into a bathroom basin 1/2 filled with cold water with 2 tbls. table salt and 2 tbls. vinegar. Soak recommended for any piece that will require washing.

for 2-3 minutes, remove, blot with towel and let dry. This is recommended for any piece that will require washing. Please Note: HOT WATER and using a STEAM IRON and/or a damp cloth when pressing completed project will reactivate dyes and cause bleeding. If your work has been completed and the dyes have bled in washing then you must soak the piece in ICE WATER until the color starts to bleed out. Remove from the water and run an ice cube over the problem area and then place back in fresh ice water to soak again. Repeat this process until the problem area is clear of dye. This may take continued effort, possibly over a few days, but it does work!

Expected restocking from Friday 30 September, 2022.



ThreadworX Hand Overdyed Metallic #8 - 71124 - Ice

da: ThreadworX



Modello: FILTWX-K8-71124

Hand Overdyed Metallic fine braid (#8): Make your needlecraft projects shine with these high-quality 1-ply metallic threads artisan dyed from ThreadworX from Kreinik #4 very fine braid! They're strong, soft and lustrous ... and they won't unravel! Perfect for adding textured, dimensional effects to your projects. 10mt. Although ThreadworX products are carefully dyed to be colorfast, environmental issues have eliminated certain chemicals that ensure this process. Therefore it is important to launder any project with dark colors very carefully. We seldom have a problem with our colors running but we cannot guarantee complete colorfastness. Specialty threads must be treated gently! The threads must first be unskeined, put into a bathroom basin 1/2 filled with cold water with 2 tbls. table salt and 2 tbls. vinegar. Soak for 2-3 minutes, remove, blot with towel and let dry. This is recommended for any piece that will require washing. Please Note: HOT WATER and using a STEAM IRON and/or a damp cloth when pressing completed project will reactivate dyes and cause bleeding. If your work has been completed and the dyes have bled in washing then you must soak the piece in ICE WATER until the color starts to bleed out.

Expected restocking from Friday 30 September,

Remove from the water and run an ice cube over the problem area and then place back in fresh ice water to soak again. Repeat this process until the problem area is clear of dye. This may take continued effort, possibly over a few

Price: € 8.75 (incl. VAT)



ThreadworX Hand Overdyed Metallic #8 - 710791 - Antique Rose

da: ThreadworX



Modello: FILTWX-K8-710791

Hand Overdyed Metallic fine braid (#8): Make your needlecraft projects shine with these high-quality 1-ply metallic threads artisan dyed from ThreadworX from Kreinik #4 very fine braid! They're strong, soft and lustrous ... and they won't unravel! Perfect for adding textured, dimensional effects to your projects. 10mt. Although ThreadworX products are carefully dyed to be colorfast, environmental issues have eliminated certain chemicals that ensure this process. Therefore it is important to launder any project with dark colors very carefully. We seldom have a problem with our colors running but we cannot guarantee complete colorfastness. Specialty threads must be treated gently! The threads must first be unskeined, put into a bathroom basin 1/2 filled with cold water with 2 tbls. table salt and 2 tbls. vinegar. Soak for 2-3 minutes, remove, blot with towel and let dry. This is recommended for any piece that will require washing.

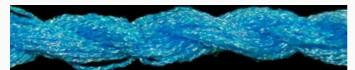
recommended for any piece that will require washing. Please Note: HOT WATER and using a STEAM IRON and/or a damp cloth when pressing completed project will reactivate dyes and cause bleeding. If your work has been completed and the dyes have bled in washing then you must soak the piece in ICE WATER until the color starts to bleed out. Remove from the water and run an ice cube over the problem area and then place back in fresh ice water to soak again. Repeat this process until the problem area is clear of dye. This may take continued effort, possibly over a few days, but it does work!

Expected restocking from Friday 30 September, 2022.



ThreadworX Hand Overdyed Metallic #8 - 710541 - Victorian Blue

da: ThreadworX



Modello: FILTWX-K8-710541

needlecraft projects shine with these high-quality 1-ply metallic threads artisan dyed from ThreadworX from Kreinik #4 very fine braid! They're strong, soft and lustrous ... and they won't unravel! Perfect for adding textured, dimensional effects to your projects. 10mt. Although ThreadworX products are carefully dyed to be colorfast, environmental issues have eliminated certain chemicals that ensure this process. Therefore it is important to launder any project with dark colors very carefully. We seldom have a problem with our colors running but we cannot guarantee complete colorfastness. Specialty threads must be treated gently! The threads must first be unskeined, put into a bathroom basin 1/2 filled with cold water with 2 tbls. table salt and 2 tbls. vinegar. Soak for 2-3 minutes, remove, blot with towel and let dry. This is recommended for any piece that will require washing. Please Note: HOT WATER and using a STEAM IRON and/or a damp cloth when pressing completed project will reactivate dyes and cause bleeding. If your work has been completed and the dyes have bled in washing then you must soak the piece in ICE WATER until the color starts to bleed out. Remove from the water and run an ice cube over the problem area and then place back in fresh ice water to soak

Hand Overdyed Metallic fine braid (#8): Make your

Expected restocking from Friday 30 September,

again. Repeat this process until the problem area is clear of dye. This may take continued effort, possibly over a few

Price: € 8.75 (incl. VAT)



ThreadworX Hand Overdyed Metallic #8 - 710812 - Romantic Lace

da: ThreadworX



Modello: FILTWX-K8-710812

Hand Overdyed Metallic fine braid (#8): Make your needlecraft projects shine with these high-quality 1-ply metallic threads artisan dyed from ThreadworX from Kreinik #4 very fine braid! They're strong, soft and lustrous ... and they won't unravel! Perfect for adding textured, dimensional effects to your projects. 10mt. Although ThreadworX products are carefully dyed to be colorfast, environmental issues have eliminated certain chemicals that ensure this process. Therefore it is important to launder any project with dark colors very carefully. We seldom have a problem with our colors running but we cannot guarantee complete colorfastness. Specialty threads must be treated gently! The threads must first be unskeined, put into a bathroom basin 1/2 filled with cold water with 2 tbls. table salt and 2 tbls. vinegar. Soak for 2-3 minutes, remove, blot with towel and let dry. This is recommended for any piece that will require washing. Please Note: HOT WATER and using a STEAM IRON and/or a damp cloth when pressing completed project will reactivate dyes and cause bleeding. If your work has been completed and the dyes have bled in washing then you must soak the piece in ICE WATER until the color starts to bleed out.

Expected restocking from Friday 30 September, 2022.

Remove from the water and run an ice cube over the problem area and then place back in fresh ice water to soak again. Repeat this process until the problem area is clear of dye. This may take continued effort, possibly over a few

Price: € 8.75 (incl. VAT)



ThreadworX Hand Overdyed Metallic #8 - 711021 - Shabby Pink

da: ThreadworX



Modello: FILTWX-K8-711021

Hand Overdyed Metallic fine braid (#8): Make your needlecraft projects shine with these high-quality 1-ply metallic threads artisan dyed from ThreadworX from Kreinik #4 very fine braid! They're strong, soft and lustrous ... and they won't unravel! Perfect for adding textured, dimensional effects to your projects. 10mt. Although ThreadworX products are carefully dyed to be colorfast, environmental issues have eliminated certain chemicals that ensure this process. Therefore it is important to launder any project with dark colors very carefully. We seldom have a problem with our colors running but we cannot guarantee complete colorfastness. Specialty threads must be treated gently! The threads must first be unskeined, put into a bathroom basin 1/2 filled with cold water with 2 tbls. table salt and 2 tbls. vinegar. Soak

cold water with 2 tbls. table salt and 2 tbls. vinegar. Soak for 2-3 minutes, remove, blot with towel and let dry. This is recommended for any piece that will require washing. Please Note: HOT WATER and using a STEAM IRON and/or a damp cloth when pressing completed project will reactivate dyes and cause bleeding. If your work has been completed and the dyes have bled in washing then you must soak the piece in ICE WATER until the color starts to bleed out. Remove from the water and run an ice cube over the problem area and then place back in fresh ice water to soak again. Repeat this process until the problem area is clear of dye. This may take continued effort, possibly over a few days, but it does work!

Expected restocking from Friday 30 September, 2022.



ThreadworX Hand Overdyed Metallic #8 - 710771 - Stage Coach

da: ThreadworX



Modello: FILTWX-K8-710771

Hand Overdyed Metallic fine braid (#8): Make your needlecraft projects shine with these high-quality 1-ply metallic threads artisan dyed from ThreadworX from Kreinik #4 very fine braid! They're strong, soft and lustrous ... and they won't unravel! Perfect for adding textured, dimensional effects to your projects. 10mt. Although ThreadworX products are carefully dyed to be colorfast, environmental issues have eliminated certain chemicals that ensure this process. Therefore it is important to launder any project with dark colors very carefully. We seldom have a problem with our colors running but we cannot guarantee complete colorfastness. Specialty threads must be treated gently! The threads must first be unskeined, put into a bathroom basin 1/2 filled with cold water with 2 tbls. table salt and 2 tbls. vinegar. Soak for 2-3 minutes, remove, blot with towel and let dry. This is recommended for any piece that will require washing. Please Note: HOT WATER and using a STEAM IRON and/or a damp cloth when pressing completed project will reactivate dyes and cause bleeding. If your work has been completed and the dyes have bled in washing then you must soak the piece in ICE WATER until the color starts to bleed out. Remove from the water and run an ice cube over the problem area and then place back in fresh ice water to soak again. Repeat this process until the problem area is clear of

Expected restocking from Friday 30 September, 2022.

dye. This may take continued effort, possibly over a few

Price: € 8.75 (incl. VAT)



ThreadworX Hand Overdyed Metallic #8 - 710781 - Golden Pink

da: ThreadworX



Modello: FILTWX-K8-710781

Hand Overdyed Metallic fine braid (#8): Make your needlecraft projects shine with these high-quality 1-ply metallic threads artisan dyed from ThreadworX from Kreinik #4 very fine braid! They're strong, soft and lustrous ... and they won't unravel! Perfect for adding textured, dimensional effects to your projects. 10mt. Although ThreadworX products are carefully dyed to be colorfast, environmental issues have eliminated certain chemicals that ensure this process. Therefore it is important to launder any project with dark colors very carefully. We seldom have a problem with our colors running but we cannot guarantee complete colorfastness. Specialty threads must be treated gently! The threads must first be unskeined, put into a bathroom basin 1/2 filled with cold water with 2 tbls. table salt and 2 tbls. vinegar. Soak for 2-3 minutes, remove, blot with towel and let dry. This is recommended for any piece that will require washing. Please Note: HOT WATER and using a STEAM IRON and/or a damp cloth when pressing completed project will reactivate dyes and cause bleeding. If your work has been completed and the dyes have bled in washing then you must soak the piece in ICE WATER until the color starts to bleed out. Remove from the water and run an ice cube over the problem area and then place back in fresh ice water to soak again. Repeat this process until the problem area is clear of

Expected restocking from Friday 30 September, 2022.


dye. This may take continued effort, possibly over a few

Price: € 8.75 (incl. VAT)



ThreadworX Hand Overdyed Metallic #8 - 710813 Frog Prince

da: ThreadworX



Modello: FILTWX-K8-710813

Hand Overdyed Metallic fine braid (#8): Make your needlecraft projects shine with these high-quality 1-ply metallic threads artisan dyed from ThreadworX from Kreinik #4 very fine braid! They're strong, soft and lustrous ... and they won't unravel! Perfect for adding textured, dimensional effects to your projects. 10mt.

Although ThreadworX products are carefully dyed to be colorfast, environmental issues have eliminated certain chemicals that ensure this process. Therefore it is important to launder any project with dark colors very carefully. We seldom have a problem with our colors running but we cannot guarantee complete colorfastness. Specialty threads must be treated gently! The threads must first be unskeined, put into a bathroom basin 1/2 filled with

cold water with 2 tbls. table salt and 2 tbls. vinegar. Soak for 2-3 minutes, remove, blot with towel and let dry. This is recommended for any piece that will require washing. Please Note: HOT WATER and using a STEAM IRON and/or a damp cloth when pressing completed project will reactivate dyes and cause bleeding. If your work has been completed and the dyes have bled in washing then you must soak the piece in ICE WATER until the color starts to bleed out. Remove from the water and run an ice cube over the problem area and then place back in fresh ice water to soak again. Repeat this process until the problem area is clear of dye. This may take continued effort, possibly over a few days, but it does work!

Expected restocking from Friday 30 September, 2022.



ThreadworX Hand Overdyed Metallic #8 - 710890 Poison Apple

da: ThreadworX



Modello: FILTWX-K8-710890

Hand Overdyed Metallic fine braid (#8): Make your needlecraft projects shine with these high-quality 1-ply metallic threads artisan dyed from ThreadworX from Kreinik #4 very fine braid! They're strong, soft and lustrous ... and they won't unravel! Perfect for adding textured, dimensional effects to your projects. 10mt.

Although ThreadworX products are carefully dyed to be colorfast, environmental issues have eliminated certain chemicals that ensure this process. Therefore it is important to launder any project with dark colors very carefully. We seldom have a problem with our colors running but we cannot guarantee complete colorfastness. Specialty threads must be treated gently! The threads must first be unskeined, put into a bathroom basin 1/2 filled with cold water with 2 this, table salt and 2 this, vinegar, Soak

cold water with 2 this. table salt and 2 this. vinegar. Soak for 2-3 minutes, remove, blot with towel and let dry. This is recommended for any piece that will require washing. Please Note: HOT WATER and using a STEAM IRON and/or a damp cloth when pressing completed project will reactivate dyes and cause bleeding. If your work has been completed and the dyes have bled in washing then you must soak the piece in ICE WATER until the color starts to bleed out. Remove from the water and run an ice cube over the problem area and then place back in fresh ice water to soak again. Repeat this process until the problem area is clear of dye. This may take continued effort, possibly over a few days, but it does work!

Expected restocking from Friday 30 September, 2022.



ThreadworX Hand Overdyed Metallic #8 - 711022 - Pixie Dust

da: ThreadworX



Modello: FILTWX-K8-711022

Hand Overdyed Metallic fine braid (#8): Make your needlecraft projects shine with these high-quality 1-ply metallic threads artisan dyed from ThreadworX from Kreinik #4 very fine braid! They're strong, soft and lustrous ... and they won't unravel! Perfect for adding textured, dimensional effects to your projects. 10mt.

Although ThreadworX products are carefully dyed to be colorfast, environmental issues have eliminated certain chemicals that ensure this process. Therefore it is

chemicals that ensure this process. Therefore it is important to launder any project with dark colors very carefully. We seldom have a problem with our colors running but we cannot guarantee complete colorfastness. Specialty threads must be treated gently! The threads must first be unskeined, put into a bathroom basin 1/2 filled with cold water with 2 tbls. table salt and 2 tbls. vinegar. Soak for 2-3 minutes, remove, blot with towel and let dry. This is recommended for any piece that will require washing. Please Note: HOT WATER and using a STEAM IRON and/or a damp cloth when pressing completed project will reactivate dyes and cause bleeding. If your work has been completed and the dyes have bled in washing then you must soak the piece in ICE WATER until the color starts to bleed out. Remove from the water and run an ice cube over the problem area and then place back in fresh ice water to soak again. Repeat this process until the problem area is clear of dye. This may take continued effort, possibly over a few days, but it does work!

Expected restocking from Friday 30 September,



ThreadworX Hand Overdyed Metallic #8 - 711452 Tarzan Brown

da: ThreadworX



Modello: FILTWX-K8-711452

needlecraft projects shine with these high-quality 1-ply metallic threads artisan dyed from ThreadworX from Kreinik #4 very fine braid! They're strong, soft and lustrous ... and they won't unravel! Perfect for adding textured, dimensional effects to your projects. 10mt. Although ThreadworX products are carefully dyed to be colorfast, environmental issues have eliminated certain chemicals that ensure this process. Therefore it is important to launder any project with dark colors very carefully. We seldom have a problem with our colors running but we cannot guarantee complete colorfastness. Specialty threads must be treated gently! The threads must first be unskeined, put into a bathroom basin 1/2 filled with cold water with 2 tbls. table salt and 2 tbls. vinegar. Soak for 2-3 minutes, remove, blot with towel and let dry. This is recommended for any piece that will require washing. Please Note: HOT WATER and using a STEAM IRON and/or a damp cloth when pressing completed project will reactivate dyes and cause bleeding. If your work has been completed and the dyes have bled in washing then you must soak the piece in ICE WATER until the color starts to bleed out. Remove from the water and run an ice cube over the problem area and then place back in fresh ice water to soak again. Repeat this process until the problem area is clear of

Hand Overdyed Metallic fine braid (#8): Make your

Expected restocking from Friday 30 September, 2022.

dye. This may take continued effort, possibly over a few

Price: € 8.75 (incl. VAT)



ThreadworX Hand Overdyed Metallic #8 - 710090 - Caribbean Surf

da: ThreadworX



Modello: FILTWX-K8-710090

Hand Overdyed Metallic fine braid (#8): Make your needlecraft projects shine with these high-quality 1-ply metallic threads artisan dyed from ThreadworX from Kreinik #8 fine braid! They're strong, soft and lustrous ... and they won't unravel! Perfect for adding textured, dimensional effects to your projects. 10mt.


Although ThreadworX products are carefully dyed to be colorfast, environmental issues have eliminated certain chemicals that ensure this process. Therefore it is important to launder any project with dark colors very carefully. We seldom have a problem with our colors running but we cannot guarantee complete colorfastness. Specialty threads must be treated gently! The threads must first be unskeined, put into a bathroom basin 1/2 filled with cold water with 2 tbls. table salt and 2 tbls. vinegar. Soak for 2-3 minutes, remove, blot with towel and let dry. This is recommended for any piece that will require washing. Please Note: HOT WATER and using a STEAM IRON and/or a damp cloth when pressing completed project will reactivate dyes and cause bleeding. If your work has been completed and the dyes have bled in washing then you must soak the piece in ICE WATER until the color starts to bleed out. Remove from the water and run an ice cube over the problem area and then place back in fresh ice water to soak again. Repeat this process until the problem area is clear of dye. This may take continued effort, possibly over a few days, but it does work!

Expected restocking from Friday 30 September,



ThreadworX Hand Overdyed Metallic #8 - 710141 - Polar Blue

da: ThreadworX



Modello: FILTWX-K8-710141

Hand Overdyed Metallic fine braid (#8): Make your needlecraft projects shine with these high-quality 1-ply metallic threads artisan dyed from ThreadworX from Kreinik #8 fine braid! They're strong, soft and lustrous ... and they won't unravel! Perfect for adding textured, dimensional effects to your projects. 10mt.

Although ThreadworX products are carefully dyed to be colorfast, environmental issues have eliminated certain chemicals that ensure this process. Therefore it is important to launder any project with dark colors very carefully. We seldom have a problem with our colors running but we cannot guarantee complete colorfastness. Specialty threads must be treated gently! The threads must first be unskeined, put into a bathroom basin 1/2 filled with cold water with 2 tbls. table salt and 2 tbls. vinegar. Soak for 2-3 minutes, remove, blot with towel and let dry. This is recommended for any piece that will require washing. Please Note: HOT WATER and using a STEAM IRON and/or a damp cloth when pressing completed project will reactivate dyes and cause bleeding. If your work has been completed and the dyes have bled in washing then you must soak the piece in ICE WATER until the color starts to bleed out. Remove from the water and run an ice cube over the problem area and then place back in fresh ice water to soak again. Repeat this process until the problem area is clear of dye. This may take continued effort, possibly over a few days, but it does work!

Expected restocking from Friday 30 September, 2022.



ThreadworX Hand Overdyed Metallic #8 - 710151 - Royal Blue

da: ThreadworX



Modello: FILTWX-K8-710151

Hand Overdyed Metallic fine braid (#8): Make your needlecraft projects shine with these high-quality 1-ply metallic threads artisan dyed from ThreadworX from Kreinik #8 fine braid! They're strong, soft and lustrous ... and they won't unravel! Perfect for adding textured, dimensional effects to your projects. 10mt.

Although ThreadworX products are carefully dyed to be colorfast, environmental issues have eliminated certain chemicals that ensure this process. Therefore it is important to launder any project with dark colors very carefully. We seldom have a problem with our colors running but we cannot guarantee complete colorfastness. Specialty threads must be treated gently! The threads must first be unskeined, put into a bathroom basin 1/2 filled with cold water with 2 tbls. table salt and 2 tbls. vinegar. Soak for 2-3 minutes, remove, blot with towel and let dry. This is recommended for any piece that will require washing. Please Note: HOT WATER and using a STEAM IRON and/or a damp cloth when pressing completed project will reactivate dyes and cause bleeding. If your work has been completed and the dyes have bled in washing then you must soak the piece in ICE WATER until the color starts to bleed out. Remove from the water and run an ice cube over the problem area and then place back in fresh ice water to soak again. Repeat this process until the problem area is clear of dye. This may take continued effort, possibly over a few days, but it does work!

Expected restocking from Friday 30 September,



ThreadworX Hand Overdyed Metallic #8- 710960 - Coral Renaissance

da: ThreadworX



Modello: FILTWX-K8-710960

Hand Overdyed Metallic fine braid (#8): Make your needlecraft projects shine with these high-quality 1-ply metallic threads artisan dyed from ThreadworX from Kreinik #8 fine braid! They're strong, soft and lustrous ... and they won't unravel! Perfect for adding textured, dimensional effects to your projects. 10mt.

Although ThreadworX products are carefully dyed to be colorfast, environmental issues have eliminated certain chemicals that ensure this process. Therefore it is important to launder any project with dark colors very carefully. We seldom have a problem with our colors running but we cannot guarantee complete colorfastness. Specialty threads must be treated gently! The threads must first be unskeined, put into a bathroom basin 1/2 filled with cold water with 2 tbls. table salt and 2 tbls. vinegar. Soak for 2-3 minutes, remove, blot with towel and let dry. This is recommended for any piece that will require washing. Please Note: HOT WATER and using a STEAM IRON and/or a damp cloth when pressing completed project will reactivate dyes and cause bleeding. If your work has been completed and the dyes have bled in washing then you must soak the piece in ICE WATER until the color starts to bleed out. Remove from the water and run an ice cube over the problem area and then place back in fresh ice water to soak again. Repeat this process until the problem area is clear of dye. This may take continued effort, possibly over a few days, but it does work!

Expected restocking from Friday 30 September,



ThreadworX Hand Overdyed Metallic #8 - 711000 - Hawaiian Hot Pin

da: ThreadworX



Modello: FILTWX-K8-711000

Hand Overdyed Metallic fine braid (#8): Make your needlecraft projects shine with these high-quality 1-ply metallic threads artisan dyed from ThreadworX from Kreinik #8 fine braid! They're strong, soft and lustrous ... and they won't unravel! Perfect for adding textured, dimensional effects to your projects. 10mt.

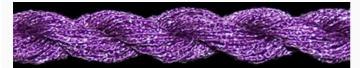
Although ThreadworX products are carefully dyed to be colorfast, environmental issues have eliminated certain chemicals that ensure this process. Therefore it is important to launder any project with dark colors very carefully. We seldom have a problem with our colors running but we cannot guarantee complete colorfastness. Specialty threads must be treated gently! The threads must first be unskeined, put into a bathroom basin 1/2 filled with cold water with 2 tbls. table salt and 2 tbls. vinegar. Soak for 2-3 minutes, remove, blot with towel and let dry. This is recommended for any piece that will require washing. Please Note: HOT WATER and using a STEAM IRON and/or a damp cloth when pressing completed project will reactivate dyes and cause bleeding. If your work has been completed and the dyes have bled in washing then you must soak the piece in ICE WATER until the color starts to bleed out. Remove from the water and run an ice cube over the problem area and then place back in fresh ice water to soak again. Repeat this process until the problem area is clear of dye. This may take continued effort, possibly over a few days, but it does work!

Expected restocking from Friday 30 September,



ThreadworX Hand Overdyed Metallic #8 - 71129 - Plum Merlot

da: ThreadworX



Modello: FILTWX-K8-71129

Hand Overdyed Metallic fine braid (#8): Make your needlecraft projects shine with these high-quality 1-ply metallic threads artisan dyed from ThreadworX from Kreinik #8 fine braid! They're strong, soft and lustrous ... and they won't unravel! Perfect for adding textured, dimensional effects to your projects. 10mt.

Although ThreadworX products are carefully dyed to be colorfast, environmental issues have eliminated certain chemicals that ensure this process. Therefore it is important to launder any project with dark colors very carefully. We seldom have a problem with our colors running but we cannot guarantee complete colorfastness. Specialty threads must be treated gently! The threads must first be unskeined, put into a bathroom basin 1/2 filled with cold water with 2 tbls. table salt and 2 tbls. vinegar. Soak for 2-3 minutes, remove, blot with towel and let dry. This is recommended for any piece that will require washing. Please Note: HOT WATER and using a STEAM IRON and/or a damp cloth when pressing completed project will reactivate dyes and cause bleeding. If your work has been completed and the dyes have bled in washing then you must soak the piece in ICE WATER until the color starts to bleed out. Remove from the water and run an ice cube over the problem area and then place back in fresh ice water to soak again. Repeat this process until the problem area is clear of dye. This may take continued effort, possibly over a few days, but it does work!

Expected restocking from Friday 30 September, 2022.