

Woolfelt: 0745 Evergreen

da: National Nonwovens



Modello: QLT-FEL-WCF001-0745

You can make your own sherpa-like or fleece-like felt in a wonderful natural fiber-blend! With this easy and fun technique, you can create the perfect texture and give ordinary crafts and collectibles a unique and luxurious look!


- Using cold to warm water, wet National Nonwovens' WoolFelt® completely in a sink or basin. Do not rub or agitate. Wet each color separately (some dye may be released into the water - this is normal).
- Squeeze by hand to remove as much water as possible. Avoid wringing as it may stretch the material.
- Place in a standard tumble clothes dryer on regular or hot setting until WoolFelt® is nearly dry (approximately 35 minutes). Do not over dry. Dry light colors separately from darker colors. Colors may change slightly during drying process (I usually put a small old towel in too) Tip: if excess dye remains in dryer, take out WoolFelt®, place old wet towel in dryer, and finish dryer cycle to remove remaining dye.
- Lay flat to dry completely, smoothing fabric gently by hand. Large wrinkles may be removed by using a light steam iron held just above the surface of the fabric. Return felt to its original form by pressing with a steam iron.

To avoid future shrinkage upon completion, dry cleaning is recommended. WoolFelt® should be washed only once to create the fleece-like effect. Price is for a cut of 45x50cm.



Woolfelt: 2705 Mustard Relish

da: National Nonwovens



Modello: QLT-FEL-WCF001-2705

You can make your own sherpa-like or fleece-like felt in a wonderful natural fiber-blend! With this easy and fun technique, you can create the perfect texture and give ordinary crafts and collectibles a unique and luxurious look!

- Using cold to warm water, wet National Nonwovens' WoolFelt® completely in a sink or basin. Do not rub or agitate. Wet each color separately (some dye may be released into the water - this is normal).
- Squeeze by hand to remove as much water as possible. Avoid wringing as it may stretch the material.
- Place in a standard tumble clothes dryer on regular or hot setting until WoolFelt® is nearly dry (approximately 35 minutes). Do not over dry. Dry light colors separately from darker colors. Colors may change slightly during drying process (I usually put a small old towel in too) Tip: if excess dye remains in dryer, take out WoolFelt®, place old wet towel in dryer, and finish dryer cycle to remove remaining dye.
- Lay flat to dry completely, smoothing fabric gently by hand. Large wrinkles may be removed by using a light steam iron held just above the surface of the fabric. Return felt to its original form by pressing with a steam iron.

To avoid future shrinkage upon completion, dry cleaning is recommended. WoolFelt® should be washed only once to create the fleece-like effect. Price is for a cut of 45x50cm.



Woolfelt: 0637 Chocolate

da: National Nonwovens



Modello: QLT-FEL-TOY002-0637

You can make your own sherpa-like or fleece-like felt in a wonderful natural fiber-blend! With this easy and fun technique, you can create the perfect texture and give ordinary crafts and collectibles a unique and luxurious look!

- Using cold to warm water, wet National Nonwovens' WoolFelt® completely in a sink or basin. Do not rub or agitate. Wet each color separately (some dye may be released into the water - this is normal).
- Squeeze by hand to remove as much water as possible. Avoid wringing as it may stretch the material
- Place in a standard tumble clothes dryer on regular or hot setting until WoolFelt® is nearly dry (approximately 35 minutes). Do not over dry. Dry light colors separately from darker colors. Colors may change slightly during drying process (I usually put a small old towel in too) Tip: if excess dye remains in dryer, take out WoolFelt®, place old wet towel in dryer, and finish dryer cycle to remove remaining dye.
- Lay flat to dry completely, smoothing fabric gently by hand. Large wrinkles may be removed by using a light steam iron held just above the surface of the fabric. Return felt to its original form by pressing with a steam iron.

To avoid future shrinkage upon completion, dry cleaning is recommended. WoolFelt® should be washed only once to create the fleece-like effect. Price is for a cut of 45x50cm.



Woolfelt: 1102 Antique White

da: National Nonwovens



Modello: QLT-FEL-WCF001-1102

You can make your own sherpa-like or fleece-like felt in a wonderful natural fiber-blend! With this easy and fun technique, you can create the perfect texture and give ordinary crafts and collectibles a unique and luxurious look!

- Using cold to warm water, wet National Nonwovens' WoolFelt® completely in a sink or basin. Do not rub or agitate. Wet each color separately (some dye may be released into the water - this is normal).
- Squeeze by hand to remove as much water as possible. Avoid wringing as it may stretch the material.
- Place in a standard tumble clothes dryer on regular or hot setting until WoolFelt® is nearly dry (approximately 35 minutes). Do not over dry. Dry light colors separately from darker colors. Colors may change slightly during drying process (I usually put a small old towel in too) Tip: if excess dye remains in dryer, take out WoolFelt®, place old wet towel in dryer, and finish dryer cycle to remove remaining dye.
- Lay flat to dry completely, smoothing fabric gently by hand. Large wrinkles may be removed by using a light steam iron held just above the surface of the fabric. Return felt to its original form by pressing with a steam iron.

To avoid future shrinkage upon completion, dry cleaning is recommended. WoolFelt® should be washed only once to create the fleece-like effect. Price is for a cut of 45x50cm.



Woolfelt: 0582 Purple Sage

da: National Nonwovens



Modello: QLT-FEL-WCF001-0582

You can make your own sherpa-like or fleece-like felt in a wonderful natural fiber-blend! With this easy and fun technique, you can create the perfect texture and give ordinary crafts and collectibles a unique and luxurious look!

- Using cold to warm water, wet National Nonwovens' WoolFelt® completely in a sink or basin. Do not rub or agitate. Wet each color separately (some dye may be released into the water - this is normal).
- Squeeze by hand to remove as much water as possible. Avoid wringing as it may stretch the material.
- Place in a standard tumble clothes dryer on regular or hot setting until WoolFelt® is nearly dry (approximately 35 minutes). Do not over dry. Dry light colors separately from darker colors. Colors may change slightly during drying process (I usually put a small old towel in too) Tip: if excess dye remains in dryer, take out WoolFelt®, place old wet towel in dryer, and finish dryer cycle to remove remaining dye.
- Lay flat to dry completely, smoothing fabric gently by hand. Large wrinkles may be removed by using a light steam iron held just above the surface of the fabric. Return felt to its original form by pressing with a steam iron.

To avoid future shrinkage upon completion, dry cleaning is recommended. WoolFelt® should be washed only once to create the fleece-like effect. Price is for a cut of 45x50cm.



Woolfelt: 0965 Plum

da: National Nonwovens



Modello: QLT-FEL-WCF001-0965

You can make your own sherpa-like or fleece-like felt in a wonderful natural fiber-blend! With this easy and fun technique, you can create the perfect texture and give ordinary crafts and collectibles a unique and luxurious look!

- Using cold to warm water, wet National Nonwovens' WoolFelt® completely in a sink or basin. Do not rub or agitate. Wet each color separately (some dye may be released into the water - this is normal).
- Squeeze by hand to remove as much water as possible. Avoid wringing as it may stretch the material.
- Place in a standard tumble clothes dryer on regular or hot setting until WoolFelt® is nearly dry (approximately 35 minutes). Do not over dry. Dry light colors separately from darker colors. Colors may change slightly during drying process (I usually put a small old towel in too) Tip: if excess dye remains in dryer, take out WoolFelt®, place old wet towel in dryer, and finish dryer cycle to remove remaining dye.
- Lay flat to dry completely, smoothing fabric gently by hand. Large wrinkles may be removed by using a light steam iron held just above the surface of the fabric. Return felt to its original form by pressing with a steam iron.

To avoid future shrinkage upon completion, dry cleaning is recommended. WoolFelt® should be washed only once to create the fleece-like effect. Price is for a cut of 45x50cm.



Woolfelt: 0979 Burgundy

da: National Nonwovens



Modello: QLT-FEL-WCF001-0979

You can make your own sherpa-like or fleece-like felt in a wonderful natural fiber-blend! With this easy and fun technique, you can create the perfect texture and give ordinary crafts and collectibles a unique and luxurious look!

- Using cold to warm water, wet National Nonwovens' WoolFelt® completely in a sink or basin. Do not rub or agitate. Wet each color separately (some dye may be released into the water - this is normal).
- Squeeze by hand to remove as much water as possible. Avoid wringing as it may stretch the material.
- Place in a standard tumble clothes dryer on regular or hot setting until WoolFelt® is nearly dry (approximately 35 minutes). Do not over dry. Dry light colors separately from darker colors. Colors may change slightly during drying process (I usually put a small old towel in too) Tip: if excess dye remains in dryer, take out WoolFelt®, place old wet towel in dryer, and finish dryer cycle to remove remaining dye.
- Lay flat to dry completely, smoothing fabric gently by hand. Large wrinkles may be removed by using a light steam iron held just above the surface of the fabric. Return felt to its original form by pressing with a steam iron.

To avoid future shrinkage upon completion, dry cleaning is recommended. WoolFelt® should be washed only once to create the fleece-like effect. Price is for a cut of 45x50cm.



Woolfelt: 0709 Loden

da: National Nonwovens



Modello: QLT-FEL-WCF001-0709

You can make your own sherpa-like or fleece-like felt in a wonderful natural fiber-blend! With this easy and fun technique, you can create the perfect texture and give ordinary crafts and collectibles a unique and luxurious look!


- Using cold to warm water, wet National Nonwovens' WoolFelt® completely in a sink or basin. Do not rub or agitate. Wet each color separately (some dye may be released into the water - this is normal).
- Squeeze by hand to remove as much water as possible. Avoid wringing as it may stretch the material.
- Place in a standard tumble clothes dryer on regular or hot setting until WoolFelt® is nearly dry (approximately 35 minutes). Do not over dry. Dry light colors separately from darker colors. Colors may change slightly during drying process (I usually put a small old towel in too) Tip: if excess dye remains in dryer, take out WoolFelt®, place old wet towel in dryer, and finish dryer cycle to remove remaining dye.
- Lay flat to dry completely, smoothing fabric gently by hand. Large wrinkles may be removed by using a light steam iron held just above the surface of the fabric. Return felt to its original form by pressing with a steam iron.

To avoid future shrinkage upon completion, dry cleaning is recommended. WoolFelt® should be washed only once to create the fleece-like effect. Price is for a cut of 45x50cm.



Woolfelt: 0733 Cipress Garden

da: National Nonwovens



Modello: QLT-FEL-WCF001-0733

You can make your own sherpa-like or fleece-like felt in a wonderful natural fiber-blend! With this easy and fun technique, you can create the perfect texture and give ordinary crafts and collectibles a unique and luxurious look!

- Using cold to warm water, wet National Nonwovens' WoolFelt® completely in a sink or basin. Do not rub or agitate. Wet each color separately (some dye may be released into the water - this is normal).
- Squeeze by hand to remove as much water as possible. Avoid wringing as it may stretch the material.
- Place in a standard tumble clothes dryer on regular or hot setting until WoolFelt® is nearly dry (approximately 35 minutes). Do not over dry. Dry light colors separately from darker colors. Colors may change slightly during drying process (I usually put a small old towel in too) Tip: if excess dye remains in dryer, take out WoolFelt®, place old wet towel in dryer, and finish dryer cycle to remove remaining dye.
- Lay flat to dry completely, smoothing fabric gently by hand. Large wrinkles may be removed by using a light steam iron held just above the surface of the fabric. Return felt to its original form by pressing with a steam iron.

To avoid future shrinkage upon completion, dry cleaning is recommended. WoolFelt® should be washed only once to create the fleece-like effect. Price is for a cut of 45x50cm.



Woolfelt: 0558 Navy

da: National Nonwovens



Modello: QLT-FEL-WCF001-0558

You can make your own sherpa-like or fleece-like felt in a wonderful natural fiber-blend! With this easy and fun technique, you can create the perfect texture and give ordinary crafts and collectibles a unique and luxurious look!

- Using cold to warm water, wet National Nonwovens' WoolFelt® completely in a sink or basin. Do not rub or agitate. Wet each color separately (some dye may be released into the water - this is normal).
- Squeeze by hand to remove as much water as possible. Avoid wringing as it may stretch the material.
- Place in a standard tumble clothes dryer on regular or hot setting until WoolFelt® is nearly dry (approximately 35 minutes). Do not over dry. Dry light colors separately from darker colors. Colors may change slightly during drying process (I usually put a small old towel in too) Tip: if excess dye remains in dryer, take out WoolFelt®, place old wet towel in dryer, and finish dryer cycle to remove remaining dye.
- Lay flat to dry completely, smoothing fabric gently by hand. Large wrinkles may be removed by using a light steam iron held just above the surface of the fabric. Return felt to its original form by pressing with a steam iron.

To avoid future shrinkage upon completion, dry cleaning is recommended. WoolFelt® should be washed only once to create the fleece-like effect. Price is for a cut of 45x50cm.



Woolfelt: 0557 Ragtime Blue

da: National Nonwovens



Modello: QLT-FEL-WCF001-0557

You can make your own sherpa-like or fleece-like felt in a wonderful natural fiber-blend! With this easy and fun technique, you can create the perfect texture and give ordinary crafts and collectibles a unique and luxurious look!

- Using cold to warm water, wet National Nonwovens' WoolFelt® completely in a sink or basin. Do not rub or agitate. Wet each color separately (some dye may be released into the water - this is normal).
- Squeeze by hand to remove as much water as possible. Avoid wringing as it may stretch the material.
- Place in a standard tumble clothes dryer on regular or hot setting until WoolFelt® is nearly dry (approximately 35 minutes). Do not over dry. Dry light colors separately from darker colors. Colors may change slightly during drying process (I usually put a small old towel in too) Tip: if excess dye remains in dryer, take out WoolFelt®, place old wet towel in dryer, and finish dryer cycle to remove remaining dye.
- Lay flat to dry completely, smoothing fabric gently by hand. Large wrinkles may be removed by using a light steam iron held just above the surface of the fabric. Return felt to its original form by pressing with a steam iron.

To avoid future shrinkage upon completion, dry cleaning is recommended. WoolFelt® should be washed only once to create the fleece-like effect. Price is for a cut of 45x50cm.



Woolfelt: 0539 Blue Spruce

da: National Nonwovens



Modello: QLT-FEL-WCF001-0539

You can make your own sherpa-like or fleece-like felt in a wonderful natural fiber-blend! With this easy and fun technique, you can create the perfect texture and give ordinary crafts and collectibles a unique and luxurious look!

- Using cold to warm water, wet National Nonwovens' WoolFelt® completely in a sink or basin. Do not rub or agitate. Wet each color separately (some dye may be released into the water - this is normal).
- Squeeze by hand to remove as much water as possible. Avoid wringing as it may stretch the material.
- Place in a standard tumble clothes dryer on regular or hot setting until WoolFelt® is nearly dry (approximately 35 minutes). Do not over dry. Dry light colors separately from darker colors. Colors may change slightly during drying process (I usually put a small old towel in too) Tip: if excess dye remains in dryer, take out WoolFelt®, place old wet towel in dryer, and finish dryer cycle to remove remaining dye.
- Lay flat to dry completely, smoothing fabric gently by hand. Large wrinkles may be removed by using a light steam iron held just above the surface of the fabric. Return felt to its original form by pressing with a steam iron.

To avoid future shrinkage upon completion, dry cleaning is recommended. WoolFelt® should be washed only once to create the fleece-like effect. Price is for a cut of 45x50cm.



Woolfelt: 1040 Smoldering Cinder

da: National Nonwovens



Modello: QLT-FEL-WCF001-1040

You can make your own sherpa-like or fleece-like felt in a wonderful natural fiber-blend! With this easy and fun technique, you can create the perfect texture and give ordinary crafts and collectibles a unique and luxurious look!

- Using cold to warm water, wet National Nonwovens' WoolFelt® completely in a sink or basin. Do not rub or agitate. Wet each color separately (some dye may be released into the water - this is normal).
- Squeeze by hand to remove as much water as possible. Avoid wringing as it may stretch the material.
- Place in a standard tumble clothes dryer on regular or hot setting until WoolFelt® is nearly dry (approximately 35 minutes). Do not over dry. Dry light colors separately from darker colors. Colors may change slightly during drying process (I usually put a small old towel in too) Tip: if excess dye remains in dryer, take out WoolFelt®, place old wet towel in dryer, and finish dryer cycle to remove remaining dye.
- Lay flat to dry completely, smoothing fabric gently by hand. Large wrinkles may be removed by using a light steam iron held just above the surface of the fabric. Return felt to its original form by pressing with a steam iron.

To avoid future shrinkage upon completion, dry cleaning is recommended. WoolFelt® should be washed only once to create the fleece-like effect. Price is for a cut of 45x50cm.



Woolfelt: 1601 Blush

da: National Nonwovens



Modello: QLT-FEL-WCF001-1601

You can make your own sherpa-like or fleece-like felt in a wonderful natural fiber-blend! With this easy and fun technique, you can create the perfect texture and give ordinary crafts and collectibles a unique and luxurious look!

- Using cold to warm water, wet National Nonwovens' WoolFelt® completely in a sink or basin. Do not rub or agitate. Wet each color separately (some dye may be released into the water - this is normal).
- Squeeze by hand to remove as much water as possible. Avoid wringing as it may stretch the material.
- Place in a standard tumble clothes dryer on regular or hot setting until WoolFelt® is nearly dry (approximately 35 minutes). Do not over dry. Dry light colors separately from darker colors. Colors may change slightly during drying process (I usually put a small old towel in too) Tip: if excess dye remains in dryer, take out WoolFelt®, place old wet towel in dryer, and finish dryer cycle to remove remaining dye.
- Lay flat to dry completely, smoothing fabric gently by hand. Large wrinkles may be removed by using a light steam iron held just above the surface of the fabric. Return felt to its original form by pressing with a steam iron.

To avoid future shrinkage upon completion, dry cleaning is recommended. WoolFelt® should be washed only once to create the fleece-like effect. Price is for a cut of 45x50cm.



Woolfelt: 0909 Pink

da: National Nonwovens



Modello: QLT-FEL-WCF001-0909

You can make your own sherpa-like or fleece-like felt in a wonderful natural fiber-blend! With this easy and fun technique, you can create the perfect texture and give ordinary crafts and collectibles a unique and luxurious look!

- Using cold to warm water, wet National Nonwovens' WoolFelt® completely in a sink or basin. Do not rub or agitate. Wet each color separately (some dye may be released into the water - this is normal).
- Squeeze by hand to remove as much water as possible. Avoid wringing as it may stretch the material.
- Place in a standard tumble clothes dryer on regular or hot setting until WoolFelt® is nearly dry (approximately 35 minutes). Do not over dry. Dry light colors separately from darker colors. Colors may change slightly during drying process (I usually put a small old towel in too) Tip: if excess dye remains in dryer, take out WoolFelt®, place old wet towel in dryer, and finish dryer cycle to remove remaining dye.
- Lay flat to dry completely, smoothing fabric gently by hand. Large wrinkles may be removed by using a light steam iron held just above the surface of the fabric. Return felt to its original form by pressing with a steam iron.

To avoid future shrinkage upon completion, dry cleaning is recommended. WoolFelt® should be washed only once to create the fleece-like effect. Price is for a cut of 45x50cm.



Woolfelt: 0572 Royal Blue

da: National Nonwovens



Modello: QLT-FEL-WCF001-0572

You can make your own sherpa-like or fleece-like felt in a wonderful natural fiber-blend! With this easy and fun technique, you can create the perfect texture and give ordinary crafts and collectibles a unique and luxurious look!

- Using cold to warm water, wet National Nonwovens' WoolFelt® completely in a sink or basin. Do not rub or agitate. Wet each color separately (some dye may be released into the water - this is normal).
- Squeeze by hand to remove as much water as possible. Avoid wringing as it may stretch the material.
- Place in a standard tumble clothes dryer on regular or hot setting until WoolFelt® is nearly dry (approximately 35 minutes). Do not over dry. Dry light colors separately from darker colors. Colors may change slightly during drying process (I usually put a small old towel in too) Tip: if excess dye remains in dryer, take out WoolFelt®, place old wet towel in dryer, and finish dryer cycle to remove remaining dye.
- Lay flat to dry completely, smoothing fabric gently by hand. Large wrinkles may be removed by using a light steam iron held just above the surface of the fabric. Return felt to its original form by pressing with a steam iron.

To avoid future shrinkage upon completion, dry cleaning is recommended. WoolFelt® should be washed only once to create the fleece-like effect. Price is for a cut of 45x50cm.



Woolfelt: 0663 Light Brown

da: National Nonwovens



Modello: QLT-FEL-WCF001-0663

You can make your own sherpa-like or fleece-like felt in a wonderful natural fiber-blend! With this easy and fun technique, you can create the perfect texture and give ordinary crafts and collectibles a unique and luxurious look!

- Using cold to warm water, wet National Nonwovens' WoolFelt® completely in a sink or basin. Do not rub or agitate. Wet each color separately (some dye may be released into the water - this is normal).
- Squeeze by hand to remove as much water as possible. Avoid wringing as it may stretch the material
- Place in a standard tumble clothes dryer on regular or hot setting until WoolFelt® is nearly dry (approximately 35 minutes). Do not over dry. Dry light colors separately from darker colors. Colors may change slightly during drying process (I usually put a small old towel in too) Tip: if excess dye remains in dryer, take out WoolFelt®, place old wet towel in dryer, and finish dryer cycle to remove remaining dye.
- Lay flat to dry completely, smoothing fabric gently by hand. Large wrinkles may be removed by using a light steam iron held just above the surface of the fabric. Return felt to its original form by pressing with a steam iron.

To avoid future shrinkage upon completion, dry cleaning is recommended. WoolFelt® should be washed only once to create the fleece-like effect. Price is for a cut of 45x50cm.



Woolfelt: 2615 Cobblestone

da: National Nonwovens



Modello: QLT-FEL-WCF001-2615

You can make your own sherpa-like or fleece-like felt in a wonderful natural fiber-blend! With this easy and fun technique, you can create the perfect texture and give ordinary crafts and collectibles a unique and luxurious look!

- Using cold to warm water, wet National Nonwovens' WoolFelt® completely in a sink or basin. Do not rub or agitate. Wet each color separately (some dye may be released into the water - this is normal).
- Squeeze by hand to remove as much water as possible. Avoid wringing as it may stretch the material.
- Place in a standard tumble clothes dryer on regular or hot setting until WoolFelt® is nearly dry (approximately 35 minutes). Do not over dry. Dry light colors separately from darker colors. Colors may change slightly during drying process (I usually put a small old towel in too) Tip: if excess dye remains in dryer, take out WoolFelt®, place old wet towel in dryer, and finish dryer cycle to remove remaining dye.
- Lay flat to dry completely, smoothing fabric gently by hand. Large wrinkles may be removed by using a light steam iron held just above the surface of the fabric. Return felt to its original form by pressing with a steam iron.

To avoid future shrinkage upon completion, dry cleaning is recommended. WoolFelt® should be washed only once to create the fleece-like effect. Price is for a cut of 45x50cm.



Woolfelt: 2105 Honey Mustard

da: National Nonwovens



Modello: QLT-FEL-WCF001-2105

You can make your own sherpa-like or fleece-like felt in a wonderful natural fiber-blend! With this easy and fun technique, you can create the perfect texture and give ordinary crafts and collectibles a unique and luxurious look!

- Using cold to warm water, wet National Nonwovens' WoolFelt® completely in a sink or basin. Do not rub or agitate. Wet each color separately (some dye may be released into the water - this is normal).
- Squeeze by hand to remove as much water as possible. Avoid wringing as it may stretch the material.
- Place in a standard tumble clothes dryer on regular or hot setting until WoolFelt® is nearly dry (approximately 35 minutes). Do not over dry. Dry light colors separately from darker colors. Colors may change slightly during drying process (I usually put a small old towel in too) Tip: if excess dye remains in dryer, take out WoolFelt®, place old wet towel in dryer, and finish dryer cycle to remove remaining dye.
- Lay flat to dry completely, smoothing fabric gently by hand. Large wrinkles may be removed by using a light steam iron held just above the surface of the fabric. Return felt to its original form by pressing with a steam iron.

To avoid future shrinkage upon completion, dry cleaning is recommended. WoolFelt® should be washed only once to create the fleece-like effect. Price is for a cut of 45x50cm.



Woolfelt: 2707 Reets Relish

da: National Nonwovens



Modello: QLT-FEL-WCF001-2707

You can make your own sherpa-like or fleece-like felt in a wonderful natural fiber-blend! With this easy and fun technique, you can create the perfect texture and give ordinary crafts and collectibles a unique and luxurious look!

- Using cold to warm water, wet National Nonwovens' WoolFelt® completely in a sink or basin. Do not rub or agitate. Wet each color separately (some dye may be released into the water - this is normal).
- Squeeze by hand to remove as much water as possible. Avoid wringing as it may stretch the material.
- Place in a standard tumble clothes dryer on regular or hot setting until WoolFelt® is nearly dry (approximately 35 minutes). Do not over dry. Dry light colors separately from darker colors. Colors may change slightly during drying process (I usually put a small old towel in too) Tip: if excess dye remains in dryer, take out WoolFelt®, place old wet towel in dryer, and finish dryer cycle to remove remaining dye.
- Lay flat to dry completely, smoothing fabric gently by hand. Large wrinkles may be removed by using a light steam iron held just above the surface of the fabric. Return felt to its original form by pressing with a steam iron.

To avoid future shrinkage upon completion, dry cleaning is recommended. WoolFelt® should be washed only once to create the fleece-like effect. Price is for a cut of 45x50cm.



Woolfelt: 2010 Smokey Marble

da: National Nonwovens



Modello: QLT-FEL-WCF001-2010

You can make your own sherpa-like or fleece-like felt in a wonderful natural fiber-blend! With this easy and fun technique, you can create the perfect texture and give ordinary crafts and collectibles a unique and luxurious look!

- Using cold to warm water, wet National Nonwovens' WoolFelt® completely in a sink or basin. Do not rub or agitate. Wet each color separately (some dye may be released into the water - this is normal).
- Squeeze by hand to remove as much water as possible. Avoid wringing as it may stretch the material.
- Place in a standard tumble clothes dryer on regular or hot setting until WoolFelt® is nearly dry (approximately 35 minutes). Do not over dry. Dry light colors separately from darker colors. Colors may change slightly during drying process (I usually put a small old towel in too) Tip: if excess dye remains in dryer, take out WoolFelt®, place old wet towel in dryer, and finish dryer cycle to remove remaining dye.
- Lay flat to dry completely, smoothing fabric gently by hand. Large wrinkles may be removed by using a light steam iron held just above the surface of the fabric. Return felt to its original form by pressing with a steam iron.

To avoid future shrinkage upon completion, dry cleaning is recommended. WoolFelt® should be washed only once to create the fleece-like effect. Price is for a cut of 45x50cm.



Woolfelt: 2300 Denim

da: National Nonwovens



Modello: QLT-FEL-WCF001-2300

You can make your own sherpa-like or fleece-like felt in a wonderful natural fiber-blend! With this easy and fun technique, you can create the perfect texture and give ordinary crafts and collectibles a unique and luxurious look!

- Using cold to warm water, wet National Nonwovens' WoolFelt® completely in a sink or basin. Do not rub or agitate. Wet each color separately (some dye may be released into the water - this is normal).
- Squeeze by hand to remove as much water as possible. Avoid wringing as it may stretch the material
- Place in a standard tumble clothes dryer on regular or hot setting until WoolFelt® is nearly dry (approximately 35 minutes). Do not over dry. Dry light colors separately from darker colors. Colors may change slightly during drying process (I usually put a small old towel in too)
 Tip: if excess dye remains in dryer, take out WoolFelt®, place old wet towel in dryer, and finish dryer cycle to remove remaining dye.
- Lay flat to dry completely, smoothing fabric gently by hand. Large wrinkles may be removed by using a light steam iron held just above the surface of the fabric. Return felt to its original form by pressing with a steam iron.

To avoid future shrinkage upon completion, dry cleaning is recommended. WoolFelt® should be washed only once to create the fleece-like effect. Price is for a cut of 45x50cm.



Woolfelt: 0650 Pumpkin Spice

da: National Nonwovens



Modello: QLT-FEL-WCF001-0650

You can make your own sherpa-like or fleece-like felt in a wonderful natural fiber-blend! With this easy and fun technique, you can create the perfect texture and give ordinary crafts and collectibles a unique and luxurious look!

- Using cold to warm water, wet National Nonwovens' WoolFelt® completely in a sink or basin. Do not rub or agitate. Wet each color separately (some dye may be released into the water - this is normal).
- Squeeze by hand to remove as much water as possible. Avoid wringing as it may stretch the material
- Place in a standard tumble clothes dryer on regular or hot setting until WoolFelt® is nearly dry (approximately 35 minutes). Do not over dry. Dry light colors separately from darker colors. Colors may change slightly during drying process (I usually put a small old towel in too) Tip: if excess dye remains in dryer, take out WoolFelt®, place old wet towel in dryer, and finish dryer cycle to remove remaining dye.
- Lay flat to dry completely, smoothing fabric gently by hand. Large wrinkles may be removed by using a light steam iron held just above the surface of the fabric. Return felt to its original form by pressing with a steam iron.

To avoid future shrinkage upon completion, dry cleaning is recommended. WoolFelt® should be washed only once to create the fleece-like effect. Price is for a cut of 45x50cm.



Woolfelt: 2205 Barnyard Red

da: National Nonwovens



Modello: QLT-FEL-WCF001-2205

You can make your own sherpa-like or fleece-like felt in a wonderful natural fiber-blend! With this easy and fun technique, you can create the perfect texture and give ordinary crafts and collectibles a unique and luxurious look!

- Using cold to warm water, wet National Nonwovens' WoolFelt® completely in a sink or basin. Do not rub or agitate. Wet each color separately (some dye may be released into the water - this is normal).
- Squeeze by hand to remove as much water as possible. Avoid wringing as it may stretch the material.
- Place in a standard tumble clothes dryer on regular or hot setting until WoolFelt® is nearly dry (approximately 35 minutes). Do not over dry. Dry light colors separately from darker colors. Colors may change slightly during drying process (I usually put a small old towel in too) Tip: if excess dye remains in dryer, take out WoolFelt®, place old wet towel in dryer, and finish dryer cycle to remove remaining dye.
- Lay flat to dry completely, smoothing fabric gently by hand. Large wrinkles may be removed by using a light steam iron held just above the surface of the fabric. Return felt to its original form by pressing with a steam iron.

To avoid future shrinkage upon completion, dry cleaning is recommended. WoolFelt® should be washed only once to create the fleece-like effect. Price is for a cut of 45x50cm.



Woolfelt: 2710 Grassy Meadows

da: National Nonwovens



Modello: QLT-FEL-TOY002-2710

You can make your own sherpa-like or fleece-like felt in a wonderful natural fiber-blend! With this easy and fun technique, you can create the perfect texture and give ordinary crafts and collectibles a unique and luxurious look!

- Using cold to warm water, wet National Nonwovens' WoolFelt® completely in a sink or basin. Do not rub or agitate. Wet each color separately (some dye may be released into the water - this is normal).
- Squeeze by hand to remove as much water as possible. Avoid wringing as it may stretch the material.
- Place in a standard tumble clothes dryer on regular or hot setting until WoolFelt® is nearly dry (approximately 35 minutes). Do not over dry. Dry light colors separately from darker colors. Colors may change slightly during drying process (I usually put a small old towel in too) Tip: if excess dye remains in dryer, take out WoolFelt®, place old wet towel in dryer, and finish dryer cycle to remove remaining dye.
- Lay flat to dry completely, smoothing fabric gently by hand. Large wrinkles may be removed by using a light steam iron held just above the surface of the fabric. Return felt to its original form by pressing with a steam iron.

To avoid future shrinkage upon completion, dry cleaning is recommended. WoolFelt® should be washed only once to create the fleece-like effect. Price is for a cut of 45x50cm.



Woolfelt: 0579 Norwegian Blue

da: National Nonwovens



Modello: QLT-FEL-TOY002-0579

You can make your own sherpa-like or fleece-like felt in a wonderful natural fiber-blend! With this easy and fun technique, you can create the perfect texture and give ordinary crafts and collectibles a unique and luxurious look!


- Using cold to warm water, wet National Nonwovens' WoolFelt® completely in a sink or basin. Do not rub or agitate. Wet each color separately (some dye may be released into the water - this is normal).
- Squeeze by hand to remove as much water as possible. Avoid wringing as it may stretch the material.
- Place in a standard tumble clothes dryer on regular or hot setting until WoolFelt® is nearly dry (approximately 35 minutes). Do not over dry. Dry light colors separately from darker colors. Colors may change slightly during drying process (I usually put a small old towel in too) Tip: if excess dye remains in dryer, take out WoolFelt®, place old wet towel in dryer, and finish dryer cycle to remove remaining dye.
- Lay flat to dry completely, smoothing fabric gently by hand. Large wrinkles may be removed by using a light steam iron held just above the surface of the fabric. Return felt to its original form by pressing with a steam iron.

To avoid future shrinkage upon completion, dry cleaning is recommended. WoolFelt® should be washed only once to create the fleece-like effect. Price is for a cut of 45x50cm.



Woolfelt: 0715 Charteuse

da: National Nonwovens



Modello: QLT-FEL-TOY002-0715

You can make your own sherpa-like or fleece-like felt in a wonderful natural fiber-blend! With this easy and fun technique, you can create the perfect texture and give ordinary crafts and collectibles a unique and luxurious look!

- Using cold to warm water, wet National Nonwovens' WoolFelt® completely in a sink or basin. Do not rub or agitate. Wet each color separately (some dye may be released into the water - this is normal).
- Squeeze by hand to remove as much water as possible. Avoid wringing as it may stretch the material.
- Place in a standard tumble clothes dryer on regular or hot setting until WoolFelt® is nearly dry (approximately 35 minutes). Do not over dry. Dry light colors separately from darker colors. Colors may change slightly during drying process (I usually put a small old towel in too) Tip: if excess dye remains in dryer, take out WoolFelt®, place old wet towel in dryer, and finish dryer cycle to remove remaining dye.
- Lay flat to dry completely, smoothing fabric gently by hand. Large wrinkles may be removed by using a light steam iron held just above the surface of the fabric. Return felt to its original form by pressing with a steam iron.

To avoid future shrinkage upon completion, dry cleaning is recommended. WoolFelt® should be washed only once to create the fleece-like effect. Price is for a cut of 45x50cm.



Woolfelt: 0944 English Rose

da: National Nonwovens



Modello: QLT-FEL-TOY002-0944

You can make your own sherpa-like or fleece-like felt in a wonderful natural fiber-blend! With this easy and fun technique, you can create the perfect texture and give ordinary crafts and collectibles a unique and luxurious look!

- Using cold to warm water, wet National Nonwovens' WoolFelt® completely in a sink or basin. Do not rub or agitate. Wet each color separately (some dye may be released into the water - this is normal).
- Squeeze by hand to remove as much water as possible. Avoid wringing as it may stretch the material.
- Place in a standard tumble clothes dryer on regular or hot setting until WoolFelt® is nearly dry (approximately 35 minutes). Do not over dry. Dry light colors separately from darker colors. Colors may change slightly during drying process (I usually put a small old towel in too) Tip: if excess dye remains in dryer, take out WoolFelt®, place old wet towel in dryer, and finish dryer cycle to remove remaining dye.
- Lay flat to dry completely, smoothing fabric gently by hand. Large wrinkles may be removed by using a light steam iron held just above the surface of the fabric. Return felt to its original form by pressing with a steam iron.

To avoid future shrinkage upon completion, dry cleaning is recommended. WoolFelt® should be washed only once to create the fleece-like effect. Price is for a cut of 45x50cm.



Woolfelt: 0615 Champagne

da: National Nonwovens



Modello: QLT-FEL-TOY002-0615

You can make your own sherpa-like or fleece-like felt in a wonderful natural fiber-blend! With this easy and fun technique, you can create the perfect texture and give ordinary crafts and collectibles a unique and luxurious look!

- Using cold to warm water, wet National Nonwovens' WoolFelt® completely in a sink or basin. Do not rub or agitate. Wet each color separately (some dye may be released into the water - this is normal).
- Squeeze by hand to remove as much water as possible. Avoid wringing as it may stretch the material.
- Place in a standard tumble clothes dryer on regular or hot setting until WoolFelt® is nearly dry (approximately 35 minutes). Do not over dry. Dry light colors separately from darker colors. Colors may change slightly during drying process (I usually put a small old towel in too) Tip: if excess dye remains in dryer, take out WoolFelt®, place old wet towel in dryer, and finish dryer cycle to remove remaining dye.
- Lay flat to dry completely, smoothing fabric gently by hand. Large wrinkles may be removed by using a light steam iron held just above the surface of the fabric. Return felt to its original form by pressing with a steam iron.

To avoid future shrinkage upon completion, dry cleaning is recommended. WoolFelt® should be washed only once to create the fleece-like effect. Price is for a cut of 45x50cm.



Fiesta Felt™: Purple

da: National Nonwovens



Modello: QLT-FEL-ACF001-0583

This fabric (100% acrylic felt *pannolenci*) is ideal to create decorations, doll's dressing, base for Christmas trees .. or simply for a table.

The price is for a cut of 45x50cm.

Machine washable (colorfast in cold water)



Fiesta Felt™: Neon Lime

da: National Nonwovens



Modello: QLT-FEL-ACF001-0717

This fabric (100% acrylic felt *pannolenci*) is ideal to create decorations, doll's dressing, base for Christmas trees .. or simply for a table.

The price is for a cut of 45x50cm.

Machine washable (colorfast in cold water)



Fiesta Felt™: Shocking Pink

da: National Nonwovens



Modello: QLT-FEL-ACF001-0912

This fabric (100% acrylic felt *pannolenci*) is ideal to create decorations, doll's dressing, base for Christmas trees .. or simply for a table.

The price is for a cut of 45x50cm.

Machine washable (colorfast in cold water)



Fiesta Felt™: Gold

da: National Nonwovens



Modello: QLT-FEL-ACF001-0416

This fabric (100% acrylic felt *pannolenci*) is ideal to create decorations, doll's dressing, base for Christmas trees .. or simply for a table.

The price is for a cut of 45x50cm.

Machine washable (colorfast in cold water)



Fiesta Felt™: Aloha Yellow

da: National Nonwovens



Modello: QLT-FEL-ACF001-0419

This fabric (100% acrylic felt *pannolenci*) is ideal to create decorations, doll's dressing, base for Christmas trees .. or simply for a table.


The price is for a cut of 45x50cm.

Machine washable (colorfast in cold water)



Fiesta Felt™: Emerald

da: National Nonwovens



Modello: QLT-FEL-ACF001-0735

This fabric (100% acrylic felt *pannolenci*) is ideal to create decorations, doll's dressing, base for Christmas trees .. or simply for a table.

The price is for a cut of 45x50cm.

Machine washable (colorfast in cold water)



Fiesta Felt™: Yellow

da: National Nonwovens



Modello: QLT-FEL-ACF001-0414

This fabric (100% acrylic felt *pannolenci*) is ideal to create decorations, doll's dressing, base for Christmas trees .. or simply for a table.

The price is for a cut of 45x50cm.

Machine washable (colorfast in cold water)



Fiesta Felt™: Pirate Green

da: National Nonwovens



Modello: QLT-FEL-ACF001-0780

This fabric (100% acrylic felt *pannolenci*) is ideal to create decorations, doll's dressing, base for Christmas trees .. or simply for a table.


The price is for a cut of 45x50cm.

Machine washable (colorfast in cold water)



Fiesta Felt™: Royal Blue

da: National Nonwovens



Modello: QLT-FEL-ACF001-0572

This fabric (100% acrylic felt *pannolenci*) is ideal to create decorations, doll's dressing, base for Christmas trees .. or simply for a table.

The price is for a cut of 45x50cm.

Machine washable (colorfast in cold water)



Fiesta Felt™: Navy

da: National Nonwovens



Modello: QLT-FEL-ACF001-0558

This fabric (100% acrylic felt *pannolenci*) is ideal to create decorations, doll's dressing, base for Christmas trees .. or simply for a table.

The price is for a cut of 45x50cm.

Machine washable (colorfast in cold water)



Fiesta Felt™: Lavender

da: National Nonwovens



Modello: QLT-FEL-ACF001-1582

This fabric (100% acrylic felt *pannolenci*) is ideal to create decorations, doll's dressing, base for Christmas trees .. or simply for a table.


The price is for a cut of 45x50cm.

Machine washable (colorfast in cold water)



Fiesta Felt™: Carmel

da: National Nonwovens



Modello: QLT-FEL-ACF001-0624

This fabric (100% acrylic felt *pannolenci*) is ideal to create decorations, doll's dressing, base for Christmas trees .. or simply for a table.

The price is for a cut of 45x50cm.

Machine washable (colorfast in cold water)



Fiesta Felt™: Burgundy

da: National Nonwovens



Modello: QLT-FEL-ACF001-0979

This fabric (100% acrylic felt *pannolenci*) is ideal to create decorations, doll's dressing, base for Christmas trees .. or simply for a table.

The price is for a cut of 45x50cm.

Machine washable (colorfast in cold water)



Fiesta Felt™: Copper Canyon

da: National Nonwovens



Modello: QLT-FEL-ACF001-6230

This fabric (100% acrylic felt *pannolenci*) is ideal to create decorations, doll's dressing, base for Christmas trees .. or simply for a table.

The price is for a cut of 45x50cm.

Machine washable (colorfast in cold water)

Price: € 3.30 (incl. VAT)



Fiesta Felt™: Dark Brown

da: National Nonwovens



Modello: QLT-FEL-ACF001-0663

This fabric (100% acrylic felt *pannolenci*) is ideal to create decorations, doll's dressing, base for Christmas trees .. or simply for a table.

The price is for a cut of 45x50cm.

Machine washable (colorfast in cold water)



Fiesta Felt™: Hot Pink

da: National Nonwovens



Modello: QLT-FEL-ACF001-0917

This fabric (100% acrylic felt *pannolenci*) is ideal to create decorations, doll's dressing, base for Christmas trees .. or simply for a table.

The price is for a cut of 45x50cm.

Machine washable (colorfast in cold water)

Price: € 3.30 (incl. VAT)



Fiesta Felt™: Hunter Green

da: National Nonwovens



Modello: QLT-FEL-ACF001-0741

This fabric (100% acrylic felt *pannolenci*) is ideal to create decorations, doll's dressing, base for Christmas trees .. or simply for a table.

The price is for a cut of 45x50cm.

Machine washable (colorfast in cold water)



Fiesta Felt™: Cream

da: National Nonwovens



Modello: QLT-FEL-ACF001-0611

This fabric (100% acrylic felt *pannolenci*) is ideal to create decorations, doll's dressing, base for Christmas trees .. or simply for a table.

The price is for a cut of 45x50cm.

Machine washable (colorfast in cold water)

Price: € 3.30 (incl. VAT)



Fiesta Felt™: Baby Blue

da: National Nonwovens



Modello: QLT-FEL-ACF001-0510

This fabric (100% acrylic felt *pannolenci*) is ideal to create decorations, doll's dressing, base for Christmas trees .. or simply for a table.

The price is for a cut of 45x50cm.

Machine washable (colorfast in cold water)



Glitzy Felt: Green

da: National Nonwovens



Modello: QLT-FEL-ACF007-0744

This fabric (100% acrylic felt *pannolenci*) is ideal to create decorations, doll's dressing, base for Christmas trees .. or simply for a table.

The price is for a cut of 45x50cm.

Machine washable (colorfast in cold water)